

## **GEO-ACCESS MAPS**

## For 1st Quarter, 2021

The following Geo-Access maps are generated by the KanCare Managed Care Organizations (MCOs) each quarter and illustrate the geographical coverage of providers throughout the state for specific provider types. The format for the maps has been updated to reflect changes with KanCare 2.0 and in accordance with the Medicaid and CHIP Managed Care Final Rule.

The Geographic Mapping Reports allow KDHE to evaluate the growth of the network, identify gaps in coverage, monitor MCO compliance with the KanCare Network Adequacy Standards, and provide constructive feedback to the MCOs.

The provider categories included in the maps are listed below:

- Adult Primary Care Providers (PCPs)
- Pediatric Primary Care Providers (PCPs)
- OB/GYN
- Adult Behavioral Health (non-waiver)

- Pediatric Behavioral Health (non-waiver)
- Adult Specialists
- Pediatric Specialists
- Hospital

- Pharmacy
- Dental and Vision
- Ancillary Services
- HCBS (fixed-site)

Each map identifies the specialty and—where applicable—population for the service identified. Only providers contracted for the specified service are shown, including providers in border states. Provider service locations are identified on each map as a small dot and colored circles are used to represent the radius in miles from each provider service location (for the identified urban-rural classification). The size of each circle corresponds to distance requirements identified in the network standards.

For each map, a count will display the number of unique providers and locations. In some instances, many providers practice in a single location. Providers may also have multiple practice locations.

The index below identifies the classification indicators used in the maps. For all maps, the following scale is used.







# KanCare Managed Care Organization Mapped Provider Count Report Aetna Better Health

			URBAN & SE	MI-URBAN	RURAL & FRONTIER	
Provider Specialty Type	# Unique Providers	# Unique Locations	Percent of Members within Access Standard	Mean Distance from Member to Provider Type	Percent of Members within Access Standard	Mean Distance from Member to Provider Type
Primary Care Physicians			20 MILES / 4	O MINUTES	30 MILES / 4	5 MINUTES
Adult Primary Care Providers	2586	750	100.0%	1.5	100.0%	4.0
Pediatric Primary Care Providers	3263	787	100.0%	1.6	100.0%	4.2
OB/GYN			15 MILES / 3	O MINUTES	60 MILES / 90	O MINUTES
OB/GYN	486	224	100.0%	3.2	100.0%	15.2
Behavioral Health	'		30 MILES / 6	O MINUTES	bu IVIILES / 90	) IVIINU I ES
Adult Behavioral Health	3235	917	100.0%	1.5	100.0%	6.2
Pediatric Behavioral Health	3556	933	100.0%	1.6	100.0%	6.2
Specialist	'					
ADULT SPECIALIST	ALIST			O MINUTES	90 MILES / 135 MINUTES	
Allergy	40	46	97.1%	8.2	100.0%	41.3
Cardiology	494	258	100.0%	3.4	100.0%	17.3
Dermatology	56	111	100.0%	5.3	100.0%	23.4
Gastroenterology	134	95	100.0%	7.8	94.7%	52.3
General Surgery	446	297	100.0%	3.0	100.0%	8.4
Hematology/Oncology	246	172	100.0%	4.5	100.0%	23.5
Nephrology	129	128	100.0%	5.2	100.0%	25.6
Neurology	337	191	100.0%	4.2	100.0%	23.4
Ophthalmology	123	87	100.0%	5.7	100.0%	24.8
Orthopedics	294	218	100.0%	3.3	100.0%	13.5
Otolaryngology	129	72	100.0%	6.9	100.0%	33.8
Physical Medicine/Rehab	80	79	100.0%	7.1	82.9%	65.0
Plastic and Reconstructive Surgery	57	75	96.7%	9.2	92.2%	56.2
Podiatry	56	55	100.0%	7.0	100.0%	25.8
Psychiatrist*	484	347	100.0%	2.5	100.0%	8.3
*NOTE: The standard for this specialty differs from	other specialties in t	his group.	15 MILES / 30	0 MINUTES	60 MILES / 90	O MINUTES

Pulmonary Disease	206	129	100.0%	6.2	100.0%	27.2
Urology	116	74	100.0%	6.8	99.8%	25.2
PEDIATRIC SPECIALIST		·	30 MILES / 6	O MINUTES	90 MILES / 13.	5 MINUTES
Allergy	40	47	97.6%	8.1	100.0%	45.4
Cardiology	493	258	100.0%	3.7	100.0%	16.6
Dermatology	56	111	100.0%	5.4	100.0%	24.3
Gastroenterology	134	95	100.0%	7.6	90.7%	60.0
General Surgery	446	297	100.0%	3.3	100.0%	8.3
Hematology/Oncology	246	172	100.0%	4.8	100.0%	22.1
Neonatology	57	22	94.3%	15.3	66.5%	97.7
Nephrology	127	128	100.0%	5.4	100.0%	28.3
Neurology	337	191	100.0%	4.5	100.0%	25.8
Ophthalmology	121	87	100.0%	5.4	100.0%	26.9
Orthopedics	294	218	100.0%	3.6	100.0%	13.4
Otolaryngology	129	72	100.0%	7.0	100.0%	36.5
Physical Medicine/Rehab	80	79	100.0%	6.8	75.1%	79.7
Plastic and Reconstructive Surgery	57	75	97.3%	8.5	87.1%	65.9
Podiatry	56	55	100.0%	7.0	100.0%	26.2
Psychiatrist*	483	346	100.0%	2.8	100.0%	8.4
*NOTE: The standard for this specialty differs from o	other specialties in t	his group.	15 MILES / 30	0 MINUTES	60 MILES / 90	MINUTES
Pulmonary Disease	206	129	100.0%	6.2	100.0%	30.1
Urology	116	74	100.0%	7.0	99.7%	24.3
Hospital			30 MILES / 6	O MINUTES	60 MILES / 90 MINUTES	
Hospital	147	153	100.0%	4.5	100.0%	6.8
Pharmacy		·	10 MILES / 2	O MINUTES	30 MILES / 45	MINUTES
Pharmacy	680	666	99.9%	1.6	100.0%	4.1
/ision		•	30 MILES / 6	O MINUTES	60 MILES / 90	MINUTES
Optometry	430	300	100.0%	2.0	100.0%	11.2
Dental			20 MILES / 4	0 MINUTES	30 MILES /45	MINUTES
Adult Dental Primary Care	356	235	100.0%	2.6	97.8%	9.8
Pediatric Dental Primary Care	432	266	100.0%	2.6	97.8%	9.1
Ancillary Services			30 MILES / 6	0 MINUTES	60 MILES / 90	MINUTES
Dharainal Tharana	605	246	100.0%	3.2	100.0%	14.3
Physical Therapy	003	240	100.070	3.2	100.070	14.5

Speech Therapy	184	81	97.4%	7.4	72.8%	55.6
X-Ray	162	171	100.0%	4.2	100.0%	6.7
Lab*	189	199	100.0%	4.3	100.0%	6.7
*NOTE: The standard for this specialty differs from o	30 MILES / 60	O MINUTES				

			URBAN & SEI 30 MILES / 60		RURAL & FRONTIER 60 MILES / 100 MINUTES			
Provider Specialty Type	# Unique	# Unique	Percent of Members	Mean Distance from	Percent of Members	Mean Distance from		
	Providers	Locations	within Access Standard	Member to Specialist	within Access Standard	Member to Specialist		
Adult Day Care PT 55/PS 410/PC S510	1 & S5102							
FE Waiver Providers	119	125	100.0%	4.7	100.0%	13.7		
Day Supports PT 55/PS 520/PC T2021								
IDD Waiver Providers	113	127	100.0%	2.9	100.0%	15.3		



# KanCare Managed Care Organization Mapped Provider Count Report Sunflower State Health Plan

			URBAN & SE	MI-URBAN	RURAL & FRONTIER		
Provider Specialty Type	# Unique Providers	# Unique Locations	Percent of Members within Access Standard	Mean Distance from Member to Provider Type	Percent of Members within Access Standard	Mean Distance from Member to Provider Type	
Primary Care Physicians			20 MILES / 4	0 MINUTES	30 MILES / 45	5 MINUTES	
Adult Primary Care Providers	3,052	1,193	100.0%	1.4	100.0%	3.1	
Pediatric Primary Care Providers	3,888	1,248	100.0%	1.4	100.0%	3.3	
OB/GYN		15 MILES / 30 MINUTES 60 MILES / 90 MINUTES					
OB/GYN	459	256	99.9%	2.8	100.0%	14.5	
Behavioral Health			30 MILES / 60 MINUTES 60 MILES / 90 MINUTES				
Adult Behavioral Health	3,261	1,165	100.0%	1.3	100.0%	5.6	
Pediatric Behavioral Health	3,557	1,179	100.0%	1.3	100.0%	5.6	
Specialist	!						
ADULT SPECIALIST			30 MILES / 6	O MINUTES	90 MILES / 13	5 MINUTES	
Allergy	36	40	98.3%	7.6	94.2%	58.0	
Cardiology	479	246	100.0%	3.9	100.0%	19.5	
Dermatology	112	107	98.5%	7.0	99.9%	31.0	
Gastroenterology	127	95	100.0%	7.1	95.2%	45.8	
General Surgery	422	281	100.0%	3.4	100.0%	10.0	
Hematology/Oncology	223	123	100.0%	5.0	100.0%	21.6	
Nephrology	110	110	100.0%	6.1	100.0%	19.9	
Neurology	339	172	100.0%	4.6	100.0%	29.0	
Ophthalmology	143	175	100.0%	3.0	100.0%	17.2	
Orthopedics	290	184	100.0%	3.6	100.0%	13.3	
Otolaryngology	114	80	100.0%	5.7	100.0%	34.9	
Physical Medicine/Rehab	68	75	100.0%	6.4	99.1%	34.3	

Plastic and Reconstructive Surgery	54	61	94.0%	11.4	73.2%	85.3	
Podiatry	51	64	100.0%	6.8	100.0%	25.2	
Psychiatrist*	535	376	99.9%	2.4	100.0%	8.8	
*NOTE: The standard for this specialty differs from oth	er specialties in this group	).	15 MILES /	30 MINUTES	60 MILES / 90	60 MILES / 90 MINUTES	
Pulmonary Disease	207	123	100.0%	5.5	100.0%	28.0	
Urology	101	72	100.0%	6.0	99.8%	27.9	
PEDIATRIC SPECIALIST			30 MILES /	60 MINUTES	90 MILES / 13	5 MINUTES	
Allergy	37	42	98.5%	7.4	92.3%	60.1	
Cardiology	481	246	100.0%	4.0	100.0%	20.0	
Dermatology	113	107	98.7%	6.8	99.9%	30.5	
Gastroenterology	128	97	100.0%	6.9	93.4%	48.8	
General Surgery	424	280	100.0%	3.5	100.0%	10.0	
Hematology/Oncology	223	125	100.0%	5.1	100.0%	22.1	
Neonatology	92	37	94.0%	10.2	95.7%	57.7	
Nephrology	110	110	100.0%	6.0	100.0%	19.9	
Neurology	339	174	100.0%	4.8	100.0%	27.7	
Ophthalmology	143	175	100.0%	3.0	100.0%	18.7	
Orthopedics	290	185	100.0%	3.7	100.0%	13.6	
Otolaryngology	114	80	100.0%	5.8	100.0%	35.5	
Physical Medicine/Rehab	68	75	100.0%	6.4	99.1%	33.9	
Plastic and Reconstructive Surgery	54	61	94.1%	11.4	70.8%	89.4	
Podiatry	53	64	100.0%	6.8	100.0%	25.1	
Psychiatrist*	537	376	99.9%	2.5	100.0%	9.0	
*NOTE: The standard for this specialty differs from oth	er specialties in this group	).	15 MILES /	30 MINUTES	60 MILES / 90	) MINUTES	
Pulmonary Disease	208	123	100.0%	5.6	100.0%	28.6	
Urology	101	72	100.0%	6.1	99.8%	27.7	
Hospital			30 MILES /	60 MINUTES	60 MILES / 90	O MINUTES	
Hospital	200	151	100.0%	4.3	100.0%	6.7	
Pharmacy			10 MILES /	20 MINUTES	30 MILES / 45	5 MINUTES	
Pharmacy	639	628	99.8%	1.5	100.0%	3.8	
Vision			30 MILES /	60 MINUTES	60 MILES / 90	O MINUTES	
Optometry	450	400	100.0%	1.8	100.0%	6.5	
Dental			20 MILES /	40 MINUTES	30 MILES /45		
Adult Dental Primary Care	284	249	100.0%	2.8	99.9%	7.8	
1				= 10			

Pediatric Dental Primary Care	277	202	100.0%	2.6	94.4%	14.2
	60 MILES / 90 MINUTES					
Physical Therapy	732	366	100.0%	2.5	100.0%	5.1
Occupational Therapy	296	250	100.0%	2.9	100.0%	7.0
Speech Therapy	193	136	100.0%	3.7	99.9%	22.4
X-Ray	183	192	100.0%	4.0	100.0%	8.4
Lab*	194	195	100.0%	4.6	100.0%	9.1
*NOTE: The standard for this specialty differs from o	*NOTE: The standard for this specialty differs from other specialties in this group.					O MINUTES

			URBAN & SEMI-URBAN 30 MILES / 60 MINUTES		RURAL & FRONTIER 60 MILES / 100 MINUTES			
Provider Specialty Type	# Unique	# Unique	Percent of Members	Mean Distance from	Percent of Members	Mean Distance from		
	Providers	Locations	within Access Standard	Member to Specialist	within Access Standard	Member to Specialist		
Adult Day Care PT 55/PS 410/PC S510	)1 & S5102							
FE Waiver Providers	103	106	100.0%	4.5	98.5%	17.2		
Day Supports PT 55/PS 520/PC T2021								
IDD Waiver Providers	146	182	100.0%	2.6	97.1%	13.0		



# KanCare Managed Care Organization Mapped Provider Count Report United HealthCare

			URBAN & SEMI-URBAN		RURAL & FRONTIER		
Provider Specialty Type	# Unique Providers	# Unique Locations	Percent of Members within Access Standard	Mean Distance from Member to Provider Type	Percent of Members within Access Standard	Mean Distance from Member to Provider Type	
Primary Care Physicians			20 MILES / 4	O MINUTES	30 MILES / 45	5 MINUTES	
Adult Primary Care Providers	3608	1132	99.9%	1.0	100.0%	2.2	
Pediatric Primary Care Providers	3856	1136	99.9%	1.0	100.0%	2.5	
OB/GYN			15 MILES / 3	0 MINUTES	60 MILES / 90	MINUTES	
OB/GYN	280	187	98.2%	2.6	96.1%	14.5	
Behavioral Health		30 MILES / 60 MINUTES					
Adult Behavioral Health	3337	1258	100.0%	0.9	100.0%	4.3	
Pediatric Behavioral Health	3769	1302	100.0%	1.0	100.0%	4.2	
Specialist							
ADULT SPECIALIST			30 MILES / 6	O MINUTES	90 MILES / 13	5 MINUTES	
Allergy	40	40	97.3%	6.2	88.0%	42.3	
Cardiology	346	179	99.9%	3.1	100.0%	13.6	
Dermatology	55	57	94.0%	6.9	98.6%	24.2	
Gastroenterology	108	69	94.7%	7.1	100.0%	31.5	
General Surgery	318	217	100.0%	2.6	100.0%	8.4	
Hematology/Oncology	201	95	99.9%	3.9	100.0%	15.8	
Nephrology	71	47	97.1%	6.3	97.3%	27.8	
Neurology	222	138	100.0%	3.3	100.0%	17.9	
Ophthalmology	81	117	99.8%	3.2	100.0%	17.1	
Orthopedics	234	145	100.0%	3.0	99.7%	11.4	
Otolaryngology	92	85	99.9%	3.9	99.8%	20.2	
Physical Medicine/Rehab	72	70	93.7%	7.5	91.0%	38.0	
Plastic and Reconstructive Surgery	43	44	93.1%	8.7	84.3%	51.4	
Podiatry	61	84	98.8%	3.8	100.0%	15.5	
Psychiatrist*	458	362	99.5%	1.8	100.0%	6.1	
*NOTE: The standard for this specialty differs from	other specialties in this g	group.	15 MILES / 3	O MINUTES	60 MILES / 90	MINUTES	

Pulmonary Disease	120	87	98.7%	4.4	99.9%	27.5
Urology	108	86	99.9%	4.0	99.6%	15.0
PEDIATRIC SPECIALIST			30 MILES /	60 MINUTES	90 MILES / 135 MINUTES	
Allergy	40	40	97.9%	6.1	82.2%	49.9
Cardiology	344	178	99.9%	3.0	100.0%	13.2
Dermatology	55	57	95.3%	6.4	98.8%	24.1
Gastroenterology	108	69	95.9%	6.6	100.0%	32.0
General Surgery	318	217	100.0%	2.7	100.0%	8.3
Hematology/Oncology	201	95	99.9%	3.9	100.0%	15.2
Neonatology	55	24	89.0%	11.5	55.5%	101.4
Nephrology	70	47	97.8%	6.0	97.7%	26.8
Neurology	222	138	100.0%	3.4	100.0%	19.2
Ophthalmology	141	149	99.9%	2.7	100.0%	18.9
Orthopedics	234	145	100.0%	3.1	99.8%	11.0
Otolaryngology	92	85	99.9%	4.0	99.8%	23.8
Physical Medicine/Rehab	72	70	94.6%	7.0	91.7%	38.2
Plastic and Reconstructive Surgery	43	44	94.8%	8.1	78.6%	58.3
Podiatry	61	84	99.1%	3.8	100.0%	15.5
Psychiatrist*	458	362	99.6%	2.0	100.0%	6.2
*NOTE: The standard for this specialty differs from o	ther specialties in this g	group.	15 MILES / S	30 MINUTES	60 MILES / 90	O MINUTES
Pulmonary Disease	120	87	98.9%	4.3	99.9%	30.6
Urology	108	86	99.9%	4.0	99.8%	14.2
lospital			30 MILES /	60 MINUTES	60 MILES / 90 MINUTES	
Hospital	140	137	100.0%	3.8	100.0%	12.1
Pharmacy			10 MILES / 2	20 MINUTES	30 MILES / 45	5 MINUTES
Pharmacy	693	654	99.1%	1.2	100.0%	3.1
/ision		•	30 MILES /	60 MINUTES	60 MILES / 90	O MINUTES
Optometry	510	540	100.0%	1.3	100.0%	4.5
Dental			20 MILES /	40 MINUTES	30 MILES /45	MINUTES
Adult Dental Primary Care	404	306	99.9%	1.5	97.1%	7.7
Pediatric Dental Primary Care	419	308	99.9%	1.6	92.9%	9.3
Ancillary Services			30 MILES /	60 MINUTES	60 MILES / 90	O MINUTES
Physical Therapy	583	260	99.9%	2.0	98.9%	13.6
Occupational Therapy	170	129	99.4%	3.2	90.9%	28.9
1 1*1						

Speech Therapy	147	75	96.2%	5.0	70.5%	50.6	
X-Ray	66	58	87.1%	11.0	75.2%	39.3	
Lab*	50	44	93.5%	7.6	28.5%	53.9	
*NOTE: The standard for this specialty differs from other specialties in this group.  30 MILES / 60 MINUTES							

			URBAN & SEMI-URBAN 30 MILES / 60 MINUTES		RURAL & FRONTIER 60 MILES / 100 MINUTES			
Provider Specialty Type	# Unique	# Unique	Percent of Members	Mean Distance from	Percent of Members	Mean Distance from		
	Providers	Locations	within Access Standard	Member to Specialist	within Access Standard	Member to Specialist		
Adult Day Care PT 55/PS 410/PC S510	01 & S5102							
FE Waiver Providers	129	141	100.0%	2.4	100.0%	10.7		
Day Supports PT 55/PS 520/PC T2021								
IDD Waiver Providers	152	250	99.9%	1.8	99.5%	6.7		

## **Primary Care Providers (PCP)**

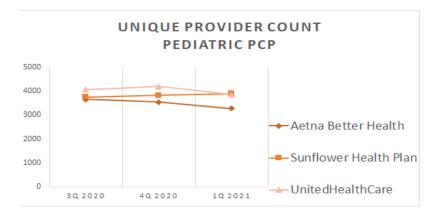
#### **QUARTERLY COUNT TREND**

3Q 2020 4Q 202(1Q 2021

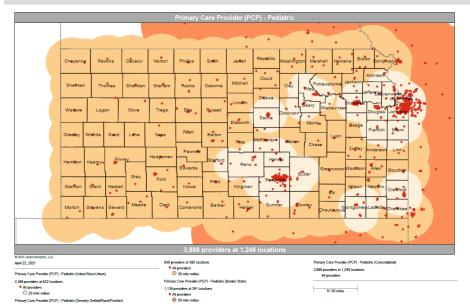
 Aetna Better Health
 3658
 3532
 3263

 Sunflower Health Plan
 3752
 3821
 3888

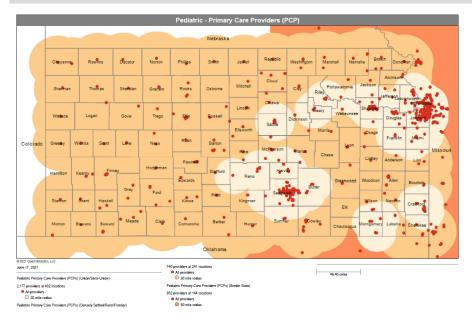
 UnitedHealthCare
 4067
 4186
 3856

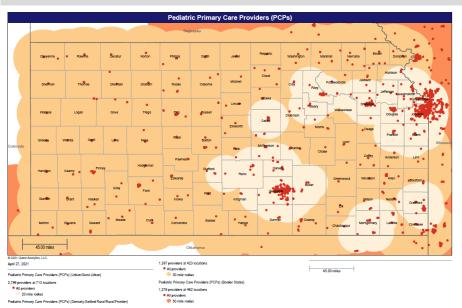


#### **Sunflower Health Plan**



#### **Aetna Better Health**



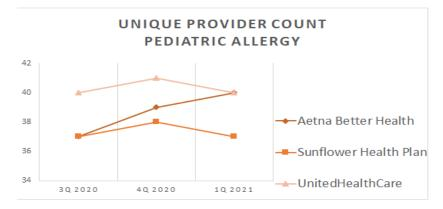


## **Allergy**

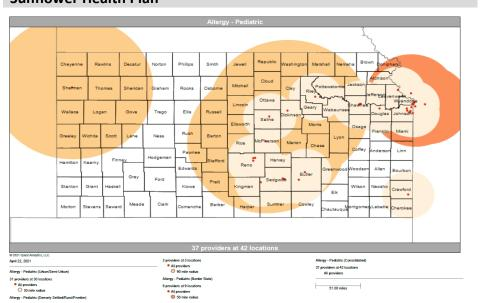
#### **QUARTERLY COUNT TREND**

#### 3Q 2020 4Q 2021 1Q 2021

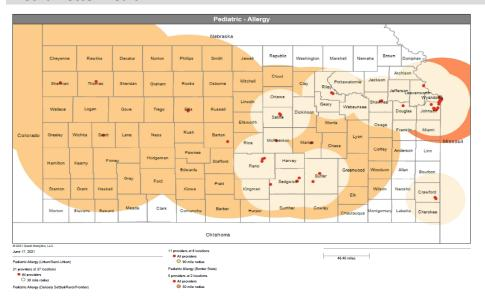
Aetna Better Health	37	39	40	
Sunflower Health Plan	37	38	37	
UnitedHealthCare	40	41	40	

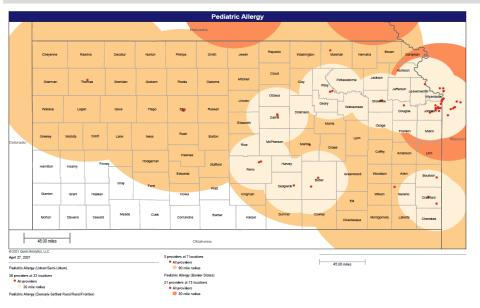


#### **Sunflower Health Plan**



#### **Aetna Better Health**







## **Cardiology**

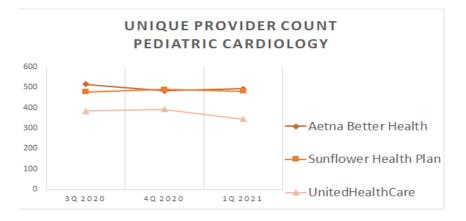
#### **QUARTERLY COUNT TREND**

3Q 2020 4Q 2021 1Q 2021

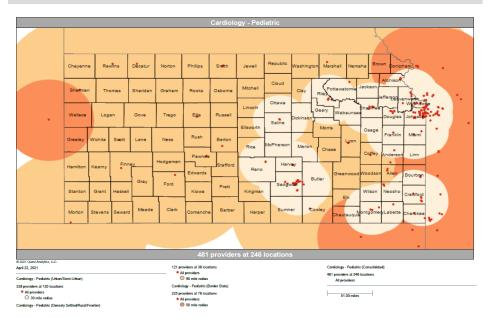
 Aetna Better Health
 514
 482
 493

 Sunflower Health Plan
 478
 489
 481

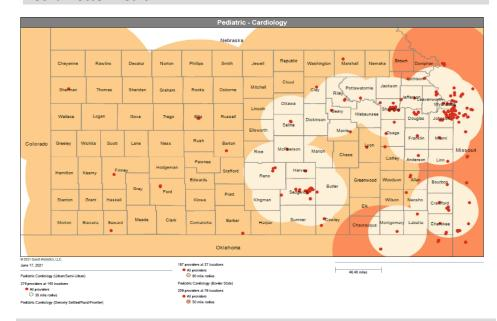
 UnitedHealthCare
 383
 392
 344

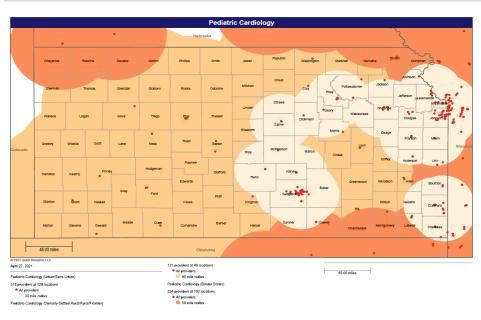


#### **Sunflower Health Plan**



#### **Aetna Better Health**







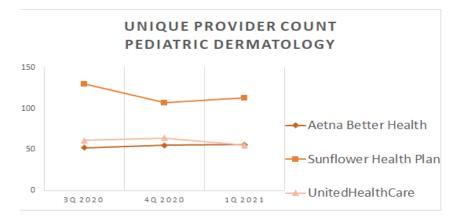
## **Dermatology QUARTERLY COUNT TREND**

#### 3Q 2020 4Q 2021 1Q 2021

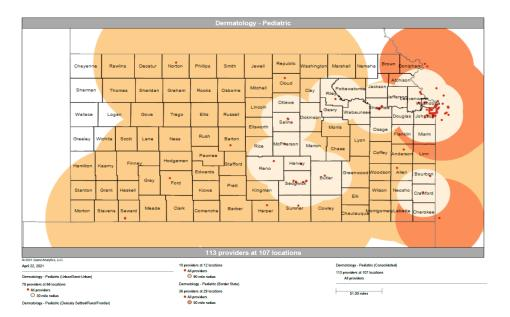
 Aetna Better Health
 52
 55
 56

 Sunflower Health Plan
 130
 107
 113

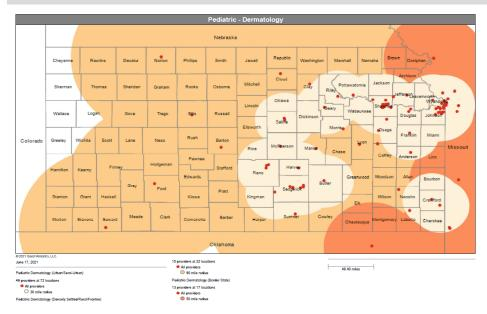
 UnitedHealthCare
 61
 64
 55

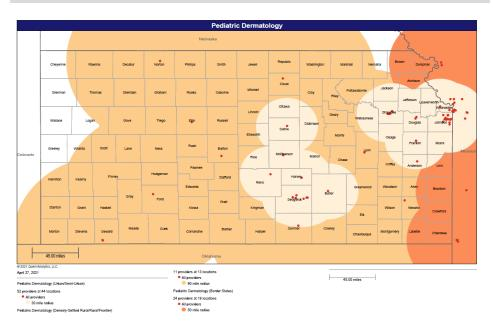


#### **Sunflower Health Plan**



#### **Aetna Better Health**





## Gastroenterology

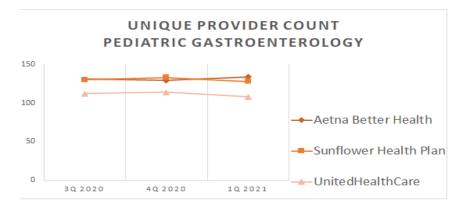
**Aetna Better Health** 

#### **QUARTERLY COUNT TREND**

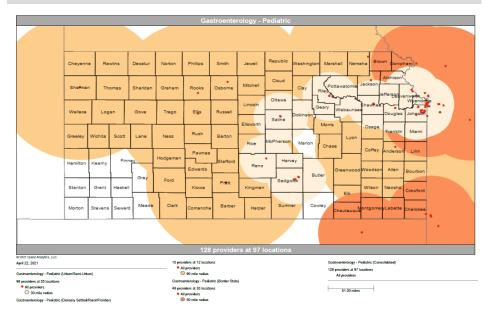
3Q 2020 4Q 20211Q 2021 131 129 134 130 133 128

 Sunflower Health Plan
 130
 133
 128

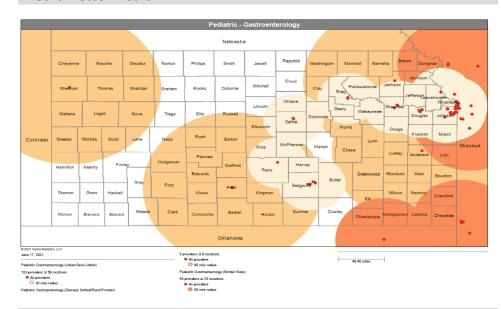
 UnitedHealthCare
 112
 114
 108

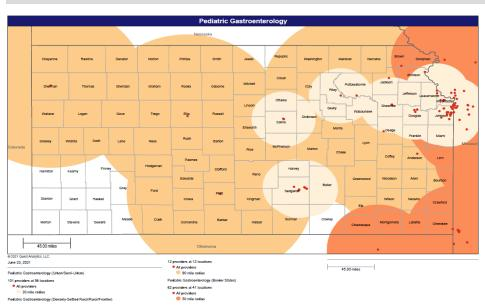


#### **Sunflower Health Plan**



#### **Aetna Better Health**





## General Surgery

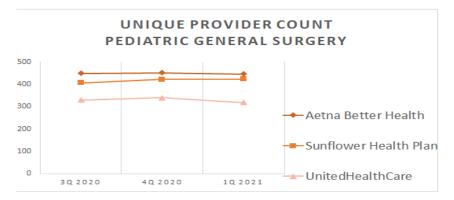
### **QUARTERLY COUNT TREND**

3Q 2020 4Q 202(1Q 2021

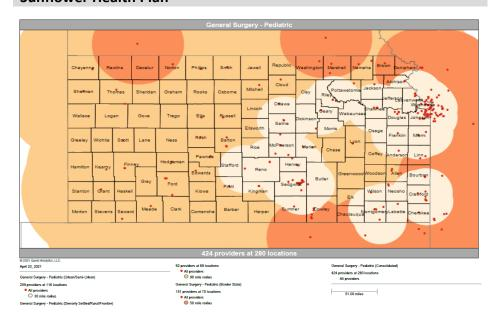
 Aetna Better Health
 449
 451
 446

 Sunflower Health Plan
 406
 422
 424

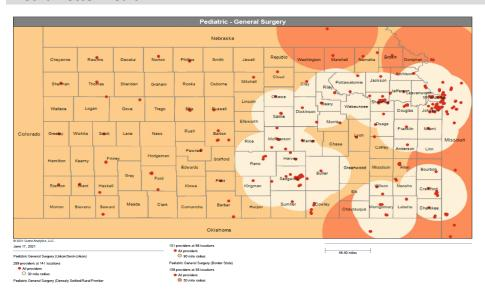
 UnitedHealthCare
 330
 340
 318

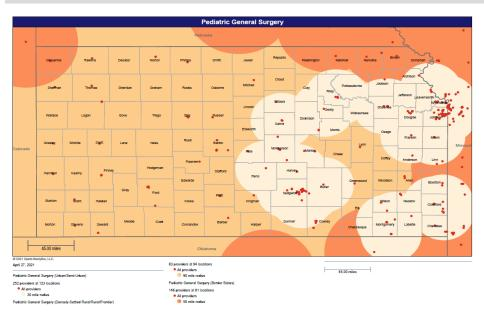


#### **Sunflower Health Plan**



#### **Aetna Better Health**





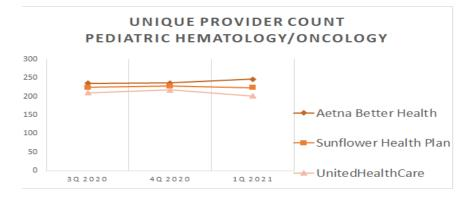
## Hematology/Oncology QUARTERLY COUNT TREND

#### 3Q 2020 4Q 202(1Q 2021

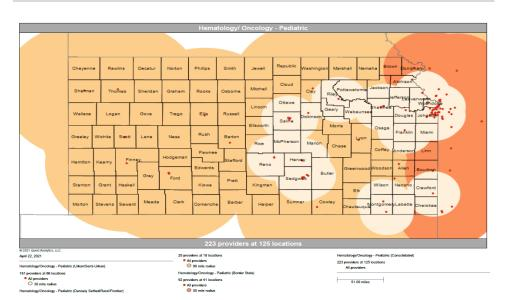
 Aetna Better Health
 235
 236
 246

 Sunflower Health Plan
 224
 228
 223

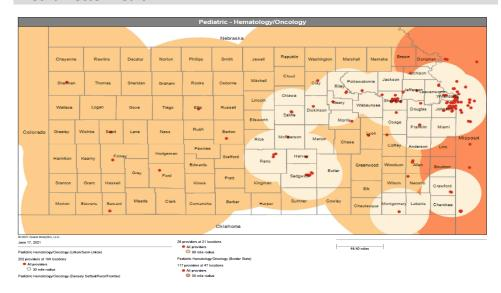
 UnitedHealthCare
 210
 217
 201

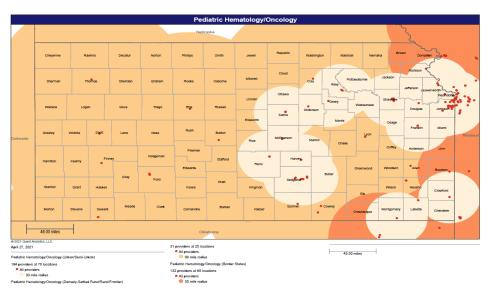


#### **Sunflower Health Plan**



#### **Aetna Better Health**



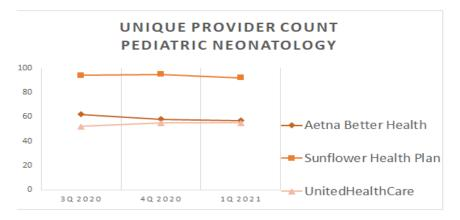


## Neonatology

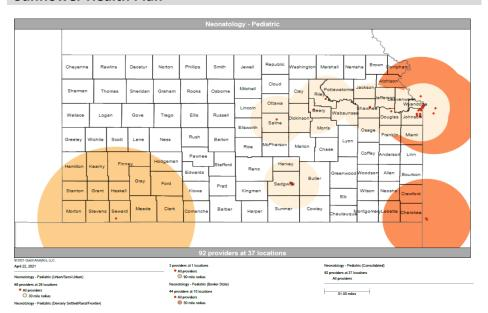
#### **QUARTERLY COUNT TREND**

#### 3Q 2020 4Q 202(1Q 2021

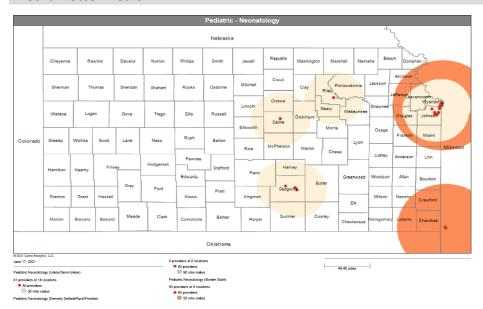
Aetna Better Health	62	58	57	
Sunflower Health Plan	94	95	92	
UnitedHealthCare	52	55	55	

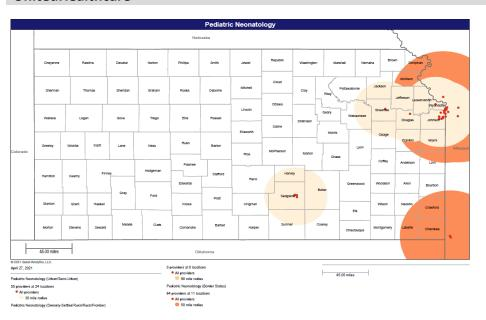


#### **Sunflower Health Plan**



#### **Aetna Better Health**





## Nephrology

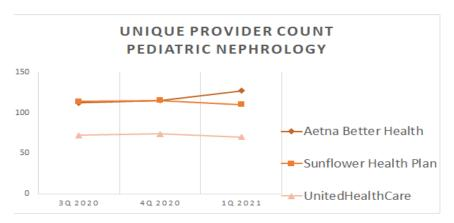
#### **QUARTERLY COUNT TREND**

**Aetna Better Health** 

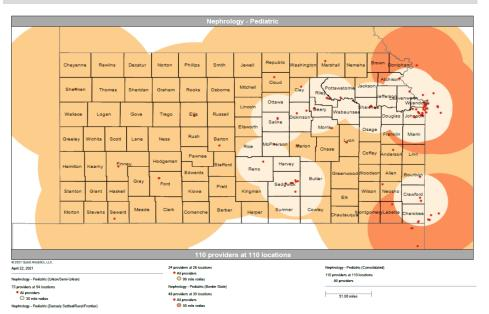
**Sunflower Health Plan** 

3Q 2020 4Q 202(1Q 2021 112 115 127 114 115 110

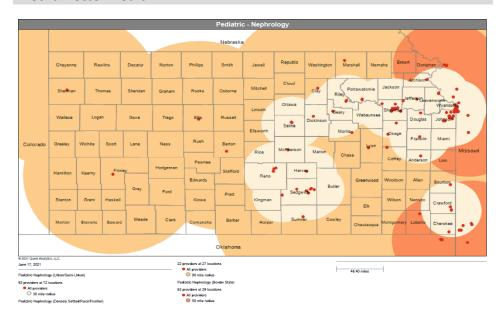
UnitedHealthCare 72 74 70

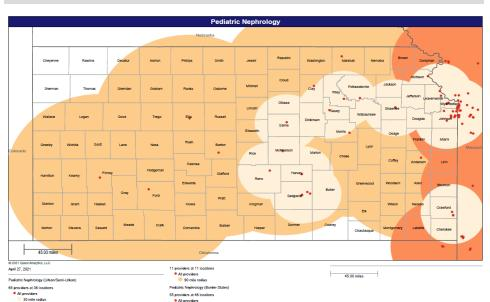


#### **Sunflower Health Plan**



#### **Aetna Better Health**

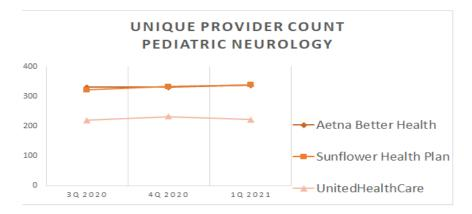




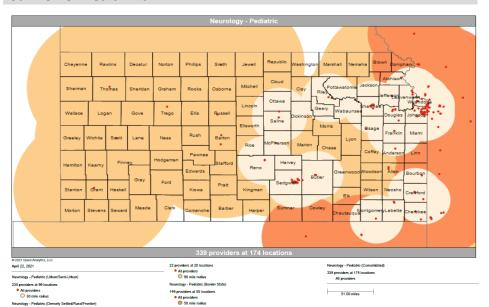
## Neurology

#### **QUARTERLY COUNT TREND**

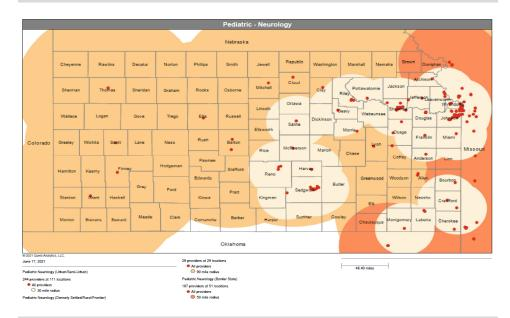
3Q 2020 4Q 202(1Q 2021
Aetna Better Health 331 331 337
Sunflower Health Plan 322 333 339
UnitedHealthCare 219 232 222

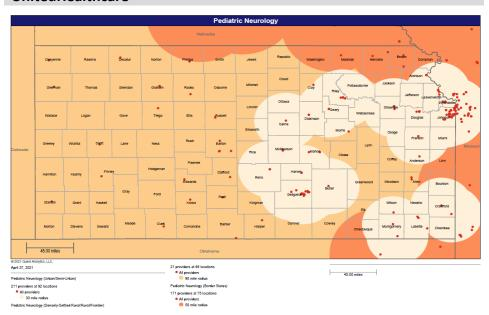


#### **Sunflower Health Plan**



#### **Aetna Better Health**





## **Ophthalmology**

**Aetna Better Health** 

UnitedHealthCare

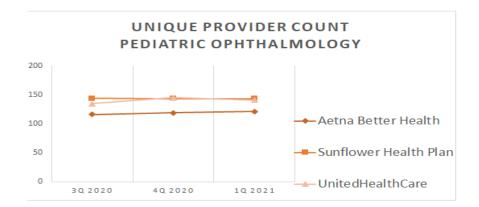
### **QUARTERLY COUNT TREND**

3Q 2020 4Q 202(1Q 2021 116 119 121 **Sunflower Health Plan** 144 143 143

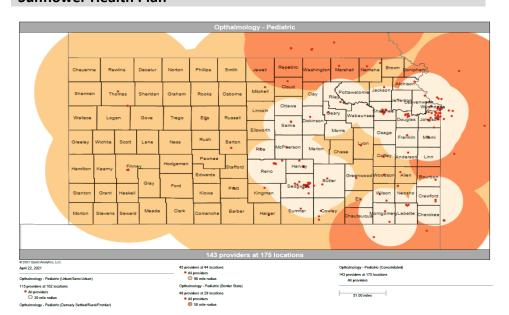
145

141

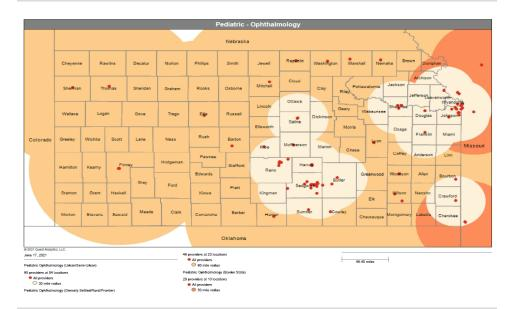
135

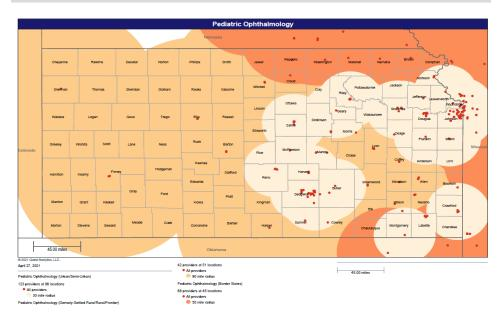


#### **Sunflower Health Plan**



#### **Aetna Better Health**





## Orthopedics

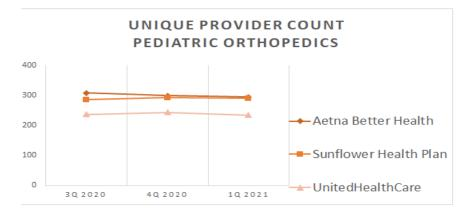
#### **QUARTERLY COUNT TREND**

#### 3Q 2020 4Q 2021 1Q 2021

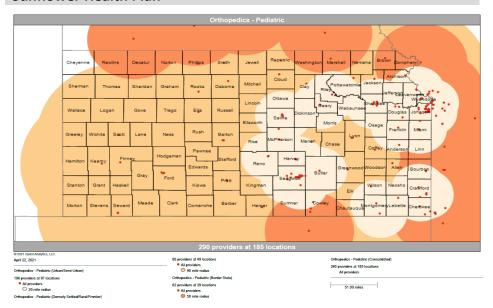
 Aetna Better Health
 308
 299
 294

 Sunflower Health Plan
 285
 292
 290

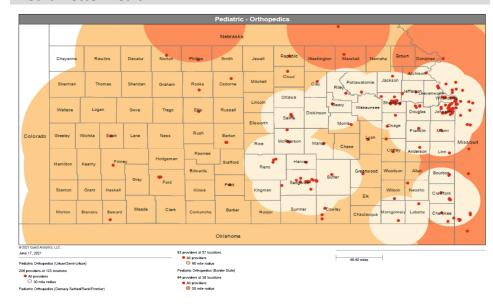
 UnitedHealthCare
 237
 243
 234

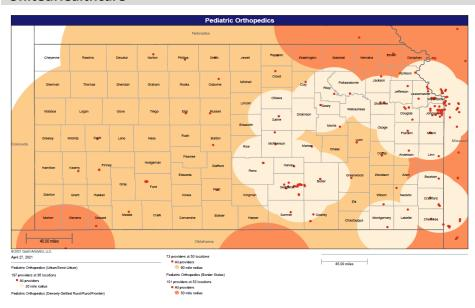


#### **Sunflower Health Plan**



#### **Aetna Better Health**





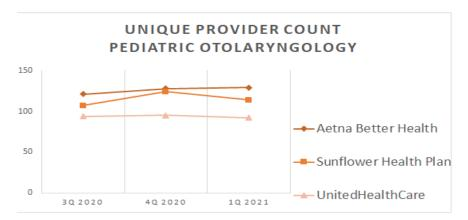
## Otolaryngology QUARTERLY COUNT TREND

#### 3Q 2020 4Q 202(1Q 2021

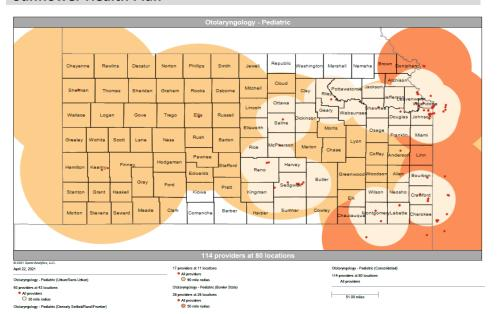
 Aetna Better Health
 121
 128
 129

 Sunflower Health Plan
 107
 124
 114

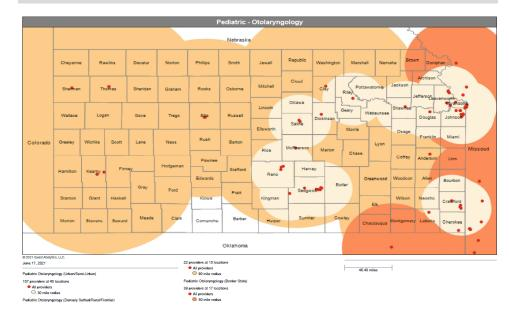
 UnitedHealthCare
 94
 95
 92

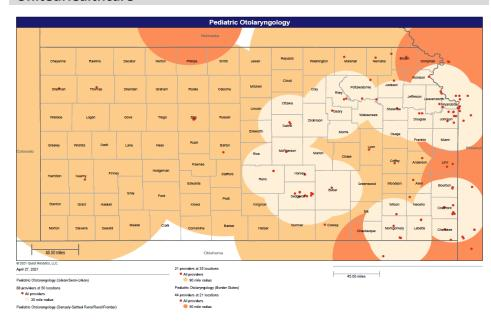


#### **Sunflower Health Plan**



#### **Aetna Better Health**



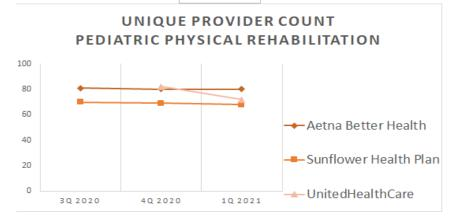




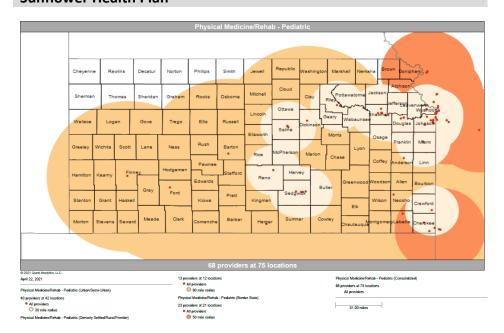
## Physical Medicine/Rehab QUARTERLY COUNT TREND

Aetna Better Health Sunflower Health Plan UnitedHealthCare

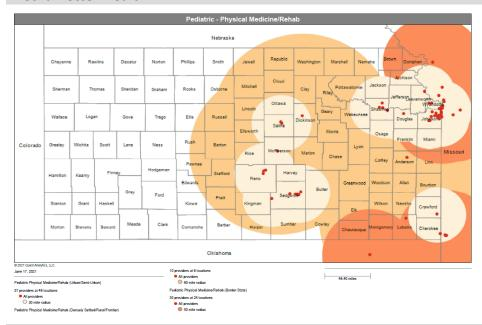
#### 3Q 2020 4Q 2021 1Q 2021 81 80 80 70 69 68 DATA UNAVAILABLE 82 72

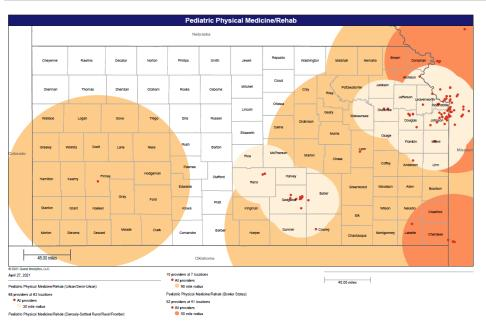


#### **Sunflower Health Plan**



#### **Aetna Better Health**

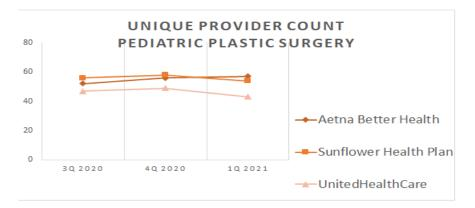




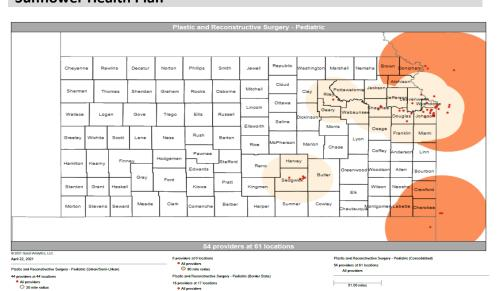


## Plastic & Reconstructive Surgery QUARTERLY COUNT TREND

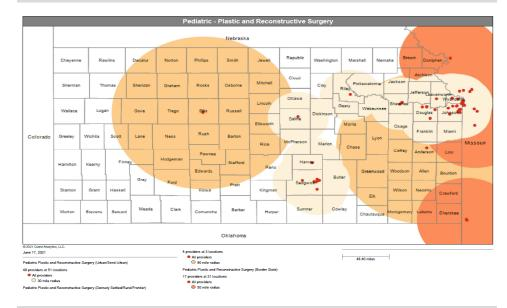
# 3Q 2020 4Q 202(1Q 2021 Aetna Better Health 52 56 57 Sunflower Health Plan 56 58 54 UnitedHealthCare 47 49 43

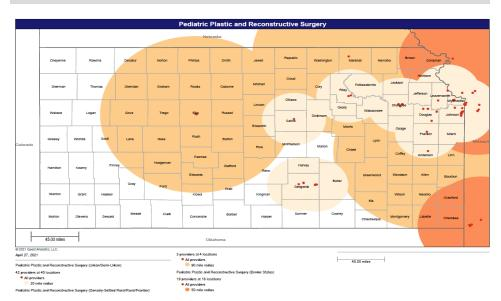


#### **Sunflower Health Plan**



#### **Aetna Better Health**



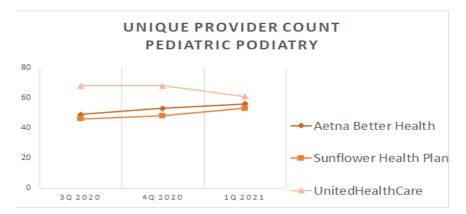


## **Podiatry**

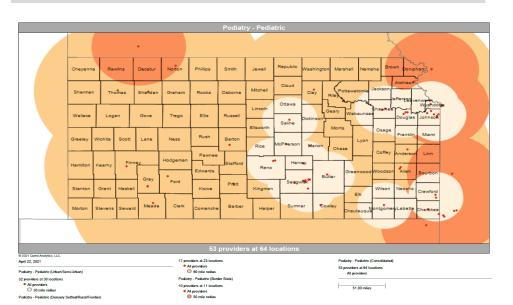
#### **QUARTERLY COUNT TREND**

#### 3Q 2020 4Q 20211Q 2021

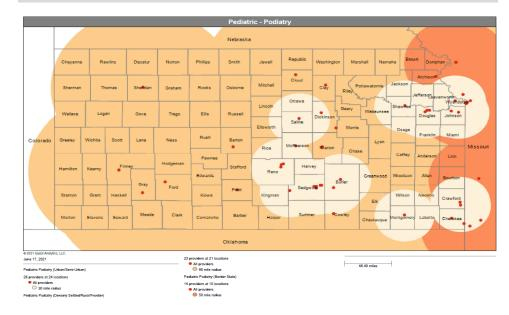
Aetna Better Health	49	53	56	
Sunflower Health Plan	46	48	53	
UnitedHealthCare	68	68	61	

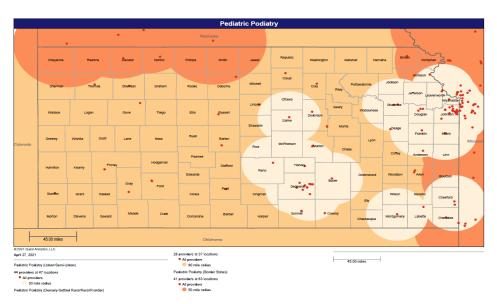


#### **Sunflower Health Plan**



#### **Aetna Better Health**







## **Psychiatrist**

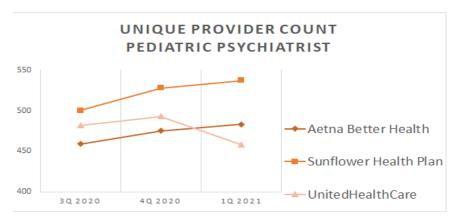
#### **QUARTERLY COUNT TREND**

3Q 2020 4Q 2021 1Q 2021

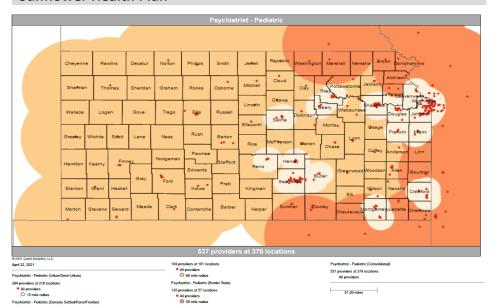
 Aetna Better Health
 459
 475
 483

 Sunflower Health Plan
 500
 528
 537

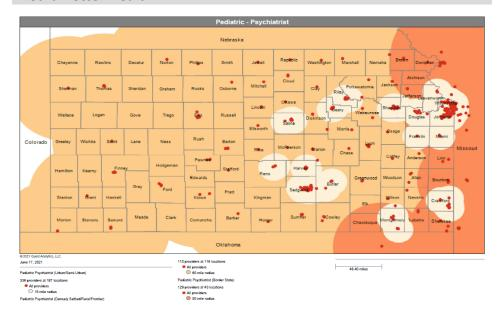
 UnitedHealthCare
 482
 493
 458

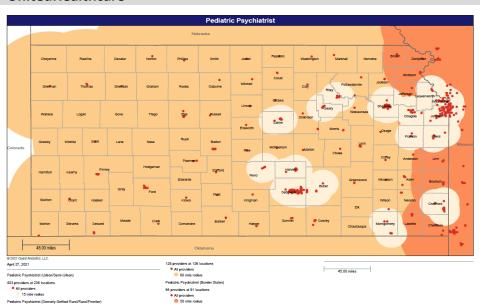


#### **Sunflower Health Plan**



#### **Aetna Better Health**





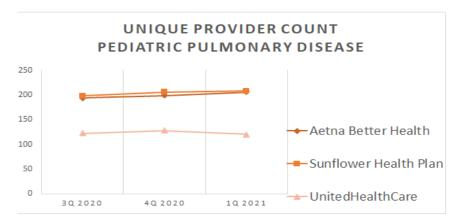
## Pulmonary Disease QUARTERLY COUNT TREND

#### 3Q 2020 4Q 202(1Q 2021

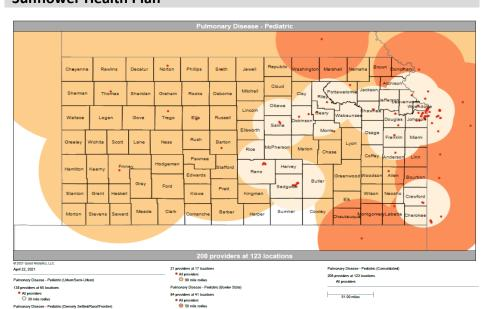
 Aetna Better Health
 194
 199
 206

 Sunflower Health Plan
 198
 206
 208

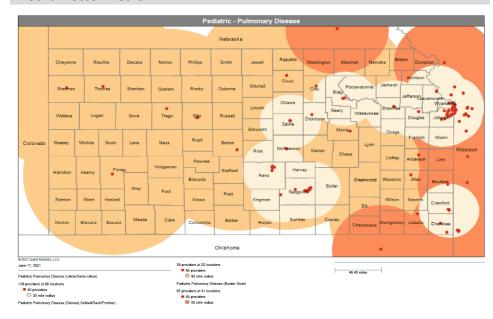
 UnitedHealthCare
 122
 128
 120

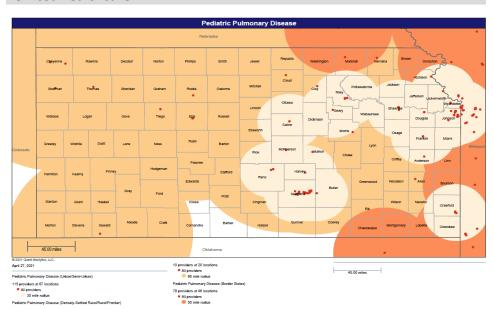


#### **Sunflower Health Plan**



#### **Aetna Better Health**





## **Urology**

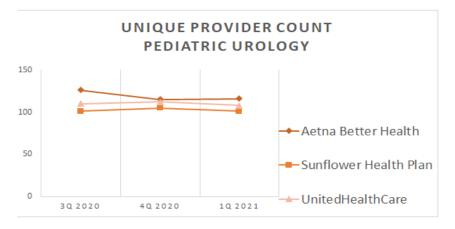
#### **QUARTERLY COUNT TREND**

3Q 2020 4Q 2021 1Q 2021

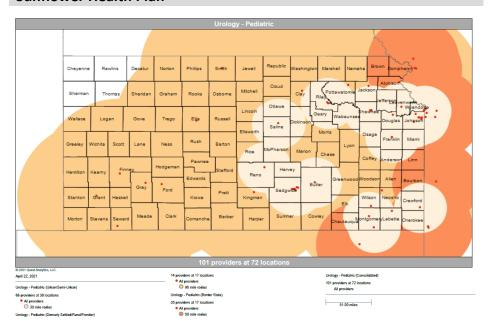
 Aetna Better Health
 126
 115
 116

 Sunflower Health Plan
 101
 105
 101

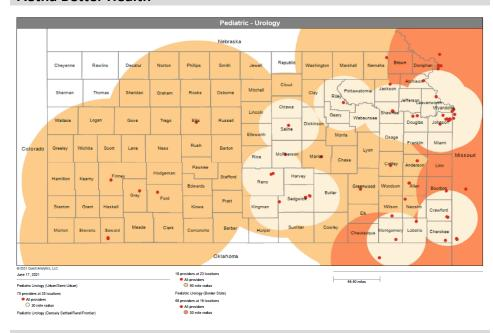
 UnitedHealthCare
 110
 112
 108

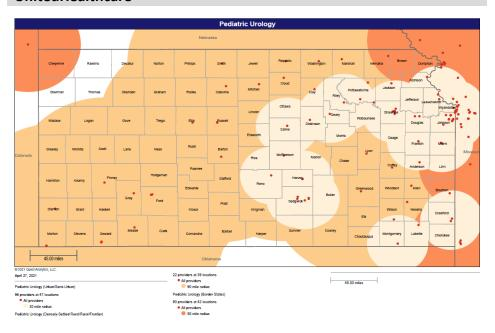


#### **Sunflower Health Plan**



#### **Aetna Better Health**





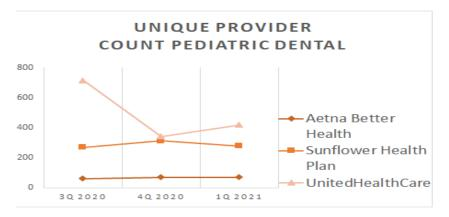
#### **KanCare Managed Care Organization**

#### Network Access As of April 1, 2021

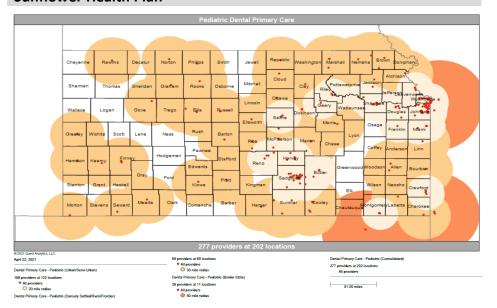
## **Dental Primary Care QUARTERLY COUNT TREND**

#### 3Q 2020 4Q 202(1Q 2021

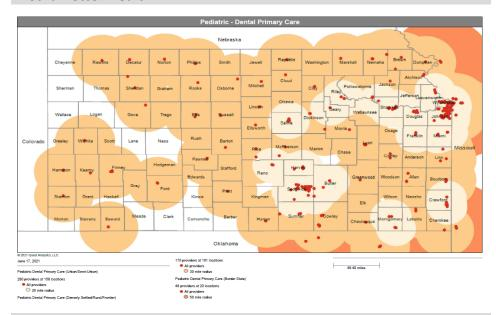
Aetna Better Health 61 70 70 Sunflower Health Plan 268 311 277 UnitedHealthCare 716 342 419

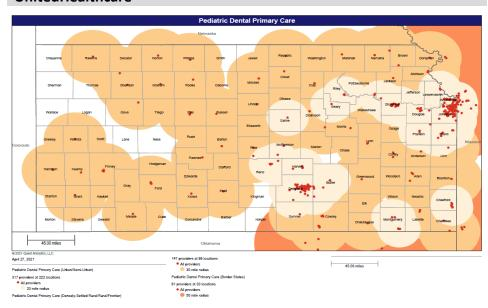


#### **Sunflower Health Plan**



#### **Aetna Better Health**





## **Behavioral Health**

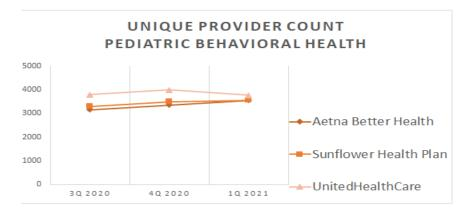
## Behavioral Health QUARTERLY COUNT TREND

3Q 2020 4Q 202(1Q 2021

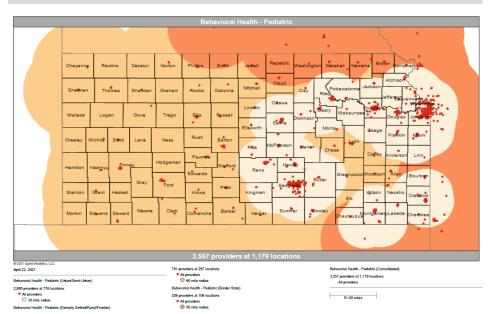
 Aetna Better Health
 3153
 3556

 Sunflower Health Plan
 3298
 3497
 3557

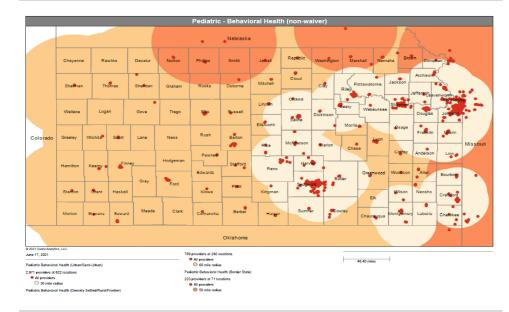
 UnitedHealthCare
 3796
 3994
 3769

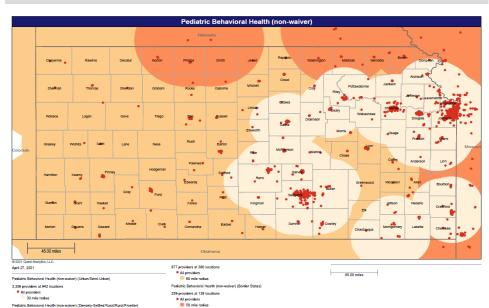


#### **Sunflower Health Plan**



#### **Aetna Better Health**







# KanCare Managed Care Organization Network Access As of April 1, 2021 Description of Provider Types and Specialties

Provider Type/Specialty	Description
Primary Care Provider (PCP)	All KanCare members will select or be assigned to a PCP. The KanCare MCOs contract with PCPs to provide, to their members, primary care services including:  Basic diagnosis and treatment of common illnesses and medical conditions  Counseling and education on safe health behaviors, self-care skills, treatment options, and preventive services  Referrals to specialists for treatment and management of more complex conditions  Family practitioners, general practitioners, internists, pediatricians, OB/GYNs, and other types of providers contracted to fulfill this purpose, may function as PCPs. In addition, physician assistants and nurse practitioners supporting the types of physicians listed above may function as PCPs. The access standard for urban and semi-urban counties is that a PCP be available within 20 miles of the member's residence.
Allergy	Allergists are doctors who specialize in diagnosis, treatment and management of allergies, asthma and immunologic disorders. The KanCare MCOs contract with allergists to provide these services to their members. The access standard for urban and semi-urban counties is that an allergist be available within 25 miles of the member's residence. For rural and frontier counties, an allergist should be available within 100 miles of the member's residence.
Cardiology	Cardiologists are doctors who specialize in diagnosing and treating diseases or conditions of the heart and blood vessels—the cardiovascular system. The KanCare MCOs contract with cardiologists and cardiovascular surgeons to provide these services to their members. The access standard for urban and semi-urban counties is that a cardiologist be available within 25 miles of the member's residence. For rural and frontier counties, a cardiologist should be available within 100 miles of the member's residence.
Dermatology	Dermatologists are doctors who specialize in diagnosis, treatment, and prevention of skin diseases or skin cancers. The KanCare MCOs contract with dermatologists to provide these services to their members. The access standard for urban and semi-urban counties is that a dermatologist be available within 25 miles of the member's residence. For rural and frontier counties, a dermatologist should be available within 100 miles of the member's residence.
Internal Medicine	Physicians specializing in internal medicine, internists, deal with the prevention, diagnosis, and treatment of adult diseases. The access standard for urban and semi-urban counties is that an internist be available within 25 miles of the member's residence. For rural and frontier counties, an internist should be available within 100 miles of the member's residence.
Gastroenterology	Gastroenterologists are doctors who specialize in diseases of the digestive tract. The KanCare MCOs contract with gastroenterologists to provide these services to their members. The access standard for urban and semi-urban counties is that a gastroenterologist be available within 25 miles of the member's residence. For rural and frontier counties, a gastroenterologist should be available within 100 miles of the member's residence.
General Surgery	A general surgeon is a physician who has been educated and trained in the diagnosis and preoperative, operative, and postoperative management of patient care. The KanCare MCOs contract with general surgeons to provide these services to their members. The access standard for urban and semi-urban counties is that a general surgeon be available within 25 miles of the member's residence. For rural and frontier counties, a general surgeon should be available within 100 miles of the member's residence.
Hematology/Oncology	Hematologists are doctors who specialize in diagnosis, treatment, and management of blood disorders. The KanCare MCOs contract with hematologists to provide these services to their members. The access standard for urban and semi-urban counties is that a hematologist be available within 25 miles of the member's residence. For rural and frontier counties, a hematologist should be available within 100 miles of the member's residence.

Neonatology	Neonatologists are doctors who specialize in the treatment of newborn infants—especially premature and ill infants. The KanCare MCOs contract with neonatologists to provide these services to their members. The access standard for urban and semi-urban counties is that a neonatologist be available within 25 miles of the member's residence. For rural and frontier counties, a neonatologist should be available within 100 miles of the member's residence.
Nephrology	Nephrologists are doctors who specialize in diagnosis and management of kidney diseases. The KanCare MCOs contract with nephrologists to provide these services to their members. The access standard for urban and semi-urban counties is that a nephrologist be available within 25 miles of the member's residence. For rural and frontier counties, a nephrologist should be available within 100 miles of the member's residence.
Neurology	Neurologists are doctors who specialize in diagnosis and treatment of disorders of the nervous system. The KanCare MCOs contract with neurologists to provide these services to their members. The access standard for urban and semi-urban counties is that a neurologist be available within 25 miles of the member's residence. For rural and frontier counties, a neurologist should be available within 100 miles of the member's residence.
Neurosurgery	Neurosurgeons are doctors who specialize in brain and spinal surgery. The KanCare MCOs contract with neurosurgeons to provide these services to their members. The access standard for urban and semi-urban counties is that a neurosurgeon be available within 25 miles of the member's residence. For rural and frontier counties, a neurosurgeon should be available within 100 miles of the member's residence.
OB/GYN	An obstetrician/gynecologist (OB/GYN) is a physician who both delivers babies and treats diseases of the female reproductive organs. The KanCare MCOs contract with OB/GYNs, including specialists in maternal fetal medicine and certified nurse midwives, to provide these services to their members. The access standard for urban and semi-urban counties is that an OB/GYN be available within 15 miles of the member's residence. For rural and frontier counties, an OB/GYN should be available within 60 miles of the member's residence.
Ophthalmology	An ophthalmologist is a physician specializing in medical and surgical eye problems. Since ophthalmologists perform operations on eyes, they are both surgical and medical specialists. The KanCare MCOs contract with ophthalmologists to provide these services to their members. The access standard for urban and semi-urban counties is that an ophthalmologist be available within 25 miles of the member's residence. For rural and frontier counties, an ophthalmologist should be available within 100 miles of the member's residence.
Orthopedics	Orthopedists are doctors who specialize in disorders of the bones, ligaments, tendons and joints. The KanCare MCOs contract with orthopedists to provide these services to their members. The access standard for urban and semi-urban counties is that an orthopedist be available within 25 miles of the member's residence. For rural and frontier counties, an orthopedist should be available within 100 miles of the member's residence.
Otolaryngology	An otolaryngologist is a physician who specializes in the diagnosis and treatment of disorders of the head and neck. This specialty is mor commonly known as ENT (ear, nose, and throat). The access standard for urban and semi-urban counties is that an otolaryngologist be available within 25 miles of the member's residence. For rural and frontier counties, an otolaryngologist should be available within 100 miles of the member's residence.
Physical Medicine/Rehab	Physical medicine and rehabilitation is an area of medicine that strives to restore and enhance function and quality of life to those with physical impairments or disabilities. A physician in this field, a physiatrist, specializes in restoring function to people with injuries to the muscles, bones, tissues, and nervous system (such as stroke patients). The access standard for urban and semi-urban counties is that a physiatrist be available within 25 miles of the member's residence. For rural and frontier counties, a physiatrist should be available within 100 miles of the member's residence.
Plastic & Reconstructive Surgery	A plastic surgeon specializes in the correction or restoration of form and function. Although cosmetic surgery is the most well-known type of plastic surgery, most plastic surgery is not cosmetic. Plastic surgeons deal with reconstructive surgery as well as the treatment of burns. The access standard for urban and semi-urban counties is that a plastic surgeon be available within 25 miles of the member's residence. For rural and frontier counties, a plastic surgeon should be available within 100 miles of the member's residence.

Podiatry	A podiatrist is a physician who specializes in the diagnosis and treatment of disorders of the foot, ankle, and lower extremities. The access
,	standard for urban and semi-urban counties is that a podiatrist be available within 25 miles of the member's residence. For rural and frontier counties, a podiatrist should be available within 100 miles of the member's residence.
Psychiatrist	A psychiatrist is a physician who specializes in the prevention, diagnosis, and treatment of mental, addictive, and emotional disorders. The KanCare MCOs contract with psychiatrists to provide these services to their members. The access standard for urban and semi-urban counties is that a psychiatrist be available within 15 miles of the member's residence. For rural and frontier counties, a psychiatrist should be available within 60 miles of the member's residence.
Pulmonary Disease	A pulmonologist is a physician who diagnoses and treats diseases and conditions of the lungs and chest. Pulmonology often involves managing patients who need life support and mechanical ventilation. The access standard for urban and semi-urban counties is that a pulmonologist be available within 25 miles of the member's residence. For rural and frontier counties, a pulmonologist should be available within 100 miles of the member's residence.
Urology	Urology focuses on the urinary tract in males and females, and on the reproductive system in males. Urologists diagnose, treat, and manage patients with urological disorders. The organs covered by urology include the kidneys, ureters, urethra, urinary bladder, adrenal gland and the male reproductive organs. The access standard for urban and semi-urban counties is that a urologist be available within 25 miles of the member's residence. For rural and frontier counties, a urologist should be available within 100 miles of the member's residence.
Hospital	Hospitals are healthcare institutions that provide patient treatment by specialized staff and equipment. Hospitals most commonly provide overnight stays for people with serious or life threatening health problems, emergency care, and surgical care. The KanCare MCOs contract with hospitals to provide these services to their members. The access standard for both urban and rural counties is that a hospital be available within 30 miles of the member's residence.
Optometry	An optometrist is a health care professional who is licensed to provide primary eye care services. The KanCare MCOs contract with optometrists to provide these services to their members. The access standard for both urban and rural counties is that an optometrist be available within 30 minutes transport time of the member's residence. The plans have used 30 miles as a proxy for 30 minutes transport time.
Dental Primary Care	Dental primary care includes dental procedures or protocols that attempt to preserve oral hard tissues (teeth) and soft tissues (gums) in good health. Common examples of services include checkups, cleanings, fluoride treatment and sealants. The KanCare MCOs contract with dental providers, including general dentistry practitioners and pediatric dentists, to provide primary dental care services to their members. The access standard for urban and semi-urban counties is that dental primary care be available within 20 miles of the member's residence. For rural and frontier counties, dental primary care should be available within 30 miles of the member's residence.
Retail Pharmacy	Retail pharmacists are medical professionals who prepare and sell prescription drugs as directed by physicians. Pharmacists use their knowledge and training to counsel customers on the appropriate dosages as well as provide instructions concerning the safety of combining certain medications. The KanCare MCOs contract with retail pharmacies to provide these services to their members. The access standard for urban and semi-urban counties is that a retail pharmacy be available within 10 miles of the member's residence. For rural and frontier counties, a retail pharmacy should be available within 30 miles of the member's residence.
Behavioral Health	Behavioral healthcare refers to a continuum of services for individuals at risk of, or suffering from, mental, behavioral, or addictive disorders. The KanCare MCOs contract with behavioral health providers, including mental health and substance use disorder providers, to offer these services to their members. The access standard for urban and semi-urban counties is that behavioral health services be available within 30 miles of the member's residence. For densely-settled rural counties, behavioral health services should be available within 45 miles of the member's residence. For rural and frontier counties, behavioral health services should be available within 60 miles of the member's residence. The KanCare MCOs were instructed to exclude Community Mental Health Centers (CMHCs), Psychiatric Residential Treatment Facilities (PRTFs), and Regional Alcohol and Drug Assessment Centers (RADACs) when creating these maps, as all of these providers must be in network for all plans due to the nature of service they provide.