

GEO-ACCESS MAPS

For 2nd Quarter, 2021

The following Geo-Access maps are generated by the KanCare Managed Care Organizations (MCOs) each quarter and illustrate the geographical coverage of providers throughout the state for specific provider types. The format for the maps has been updated to reflect changes with KanCare 2.0 and in accordance with the Medicaid and CHIP Managed Care Final Rule.

The Geographic Mapping Reports allow KDHE to evaluate the growth of the network, identify gaps in coverage, monitor MCO compliance with the KanCare Network Adequacy Standards, and provide constructive feedback to the MCOs.

The provider categories included in the maps are listed below:

- Adult Primary Care Providers (PCPs)
- Pediatric Primary Care Providers (PCPs)
- OB/GYN
- Adult Behavioral Health (non-waiver)

- Pediatric Behavioral Health (non-waiver)
- Adult Specialists
- Pediatric Specialists
- Hospital

- Pharmacy
- Dental and Vision
- Ancillary Services
- HCBS (fixed-site)

Each map identifies the specialty and—where applicable—population for the service identified. Only providers contracted for the specified service are shown, including providers in border states. Provider service locations are identified on each map as a small dot and colored circles are used to represent the radius in miles from each provider service location (for the identified urban-rural classification). The size of each circle corresponds to distance requirements identified in the network standards.

For each map, a count will display the number of unique providers and locations. In some instances, many providers practice in a single location. Providers may also have multiple practice locations.

The index below identifies the classification indicators used in the maps. For all maps, the following scale is used.



Hospital, Ancillary, Pharmacy, **HCBS Services Pediatric Services Adult Services** and Vision Services Urban/Semi-Urban Urban/Semi-Urban Urban/Semi-Urban Urban/Semi-Urban Densely Settled/Rural/Frontier Densely Settled/Rural/Frontier Densely Settled/Rural/Frontier Densely Settled/Rural/Frontier **Border State** Border State **Border State** Border State **Provider Locations** Provider Locations **Provider Locations Provider Locations**



KanCare Managed Care Organization Mapped Provider Count Report Aetna Better Health

			URBAN & SE		RURAL &	FRONTIER
Provider Specialty Type	# Unique Providers	# Unique Locations	Percent of Members within Access Standard	Mean Distance from Member to Provider Type	Percent of Members within Access Standard	Mean Distance from Member to Provider Type
Primary Care Physicians			20 MILES / 4	O MINUTES	30 MILES /	45 MINUTES
Adult Primary Care Providers	2682	773	100.0%	1.5	100.0%	4.2
Pediatric Primary Care Providers	3362	811	100.0%	1.6	100.0%	4.3
OB/GYN			15 MILES / 3	O MINUTES	60 MILES /	90 MINUTES
OB/GYN	511	241	100.0%	3.2	100.0%	14.8
Behavioral Health			30 MILES / 6	O MINUTES	60 MILES /	90 MINUTES
Adult Behavioral Health	3350	971	100.0%	1.4	100.0%	6.1
Pediatric Behavioral Health	3760	989	100.0%	1.6	100.0%	6.2
Specialist						
ADULT SPECIALIST			30 MILES / 6	O MINUTES	90 MILES /	135 MINUTES
Allergy	39	46	97.1%	8.2	100.0%	41.2
Cardiology	551	276	100.0%	3.2	100.0%	16.9
Dermatology	57	113	100.0%	5.3	100.0%	23.3
Gastroenterology	147	113	100.0%	7.7	94.8%	49.7
General Surgery	491	330	100.0%	3.1	100.0%	8.1
Hematology/Oncology	254	180	100.0%	4.5	100.0%	23.5
Nephrology	170	138	100.0%	5.1	100.0%	25.6
Neurology	370	208	100.0%	4.1	100.0%	23.3
Ophthalmology	125	93	100.0%	5.7	100.0%	24.7
Orthopedics	323	245	100.0%	3.4	100.0%	12.0
Otolaryngology	141	100	100.0%	5.7	100.0%	28.7
Physical Medicine/Rehab	87	86	100.0%	7.1	82.9%	64.9
Plastic and Reconstructive Surgery	63	84	96.7%	9.2	92.4%	56.0
Podiatry	64	74	100.0%	6.9	100.0%	21.8
Psychiatrist	500	369	100.0%	2.5	100.0%	8.3
NOTE: The standard for this specialty differs from 0			15 MILES / 30		60 MILES / 9	
Pulmonary Disease	223	139	100.0%	5.9	100.0%	27.1
Urology	131	83	100.0%	6.4	99.8%	25.1



KanCare Managed Care Organization Mapped Provider Count Report Aetna Better Health

			URBAN & SE		RURAL & FRONTIER	
Provider Specialty Type	# Unique Providers	# Unique Locations	Percent of Members within Access Standard	Mean Distance from Member to Provider Type	Percent of Members within Access Standard	Mean Distance from Member to Provider Type
PEDIATRIC SPECIALIST			30 MILES / 6	O MINUTES	90 MILES /	135 MINUTES
Allergy	40	47	97.6%	8.1	100.0%	45.3
Cardiology	493	258	100.0%	3.5	100.0%	16.2
Dermatology	56	111	100.0%	5.4	100.0%	24.2
Gastroenterology	134	95	100.0%	7.6	90.7%	57.9
General Surgery	446	297	100.0%	3.3	100.0%	8.0
Hematology/Oncology	246	172	100.0%	4.8	100.0%	22.0
Neonatology	57	22	94.4%	15.3	67.6%	95.4
Nephrology	127	128	100.0%	5.2	100.0%	28.3
Neurology	337	191	100.0%	4.4	100.0%	25.6
Ophthalmology	121	87	100.0%	5.4	100.0%	27.0
Orthopedics	294	218	100.0%	3.6	100.0%	12.0
Otolaryngology	129	72	100.0%	5.8	100.0%	31.5
Physical Medicine/Rehab	80	79	100.0%	6.8	75.0%	79.6
Plastic and Reconstructive Surgery	57	75	97.3%	8.6	87.1%	66.0
Podiatry	56	55	100.0%	6.9	100.0%	22.8
Psychiatrist	483	346	100.0%	2.8	100.0%	8.4
NOTE: The standard for this specialty differs from	other specialties in th	is group.	15 MILES / 30	MINUTES 春	60 MILES / 9	O MINUTES 春
Pulmonary Disease	206	129	100.0%	5.9	100.0%	30.0
Urology	116	74	100.0%	6.7	99.7%	24.1
Hospital			30 MILES / 6	O MINUTES	60 MILES /	90 MINUTES
Hospital	155	161	100.0%	4.5	100.0%	6.9
Pharmacy			10 MILES / 2	O MINUTES	30 MILES /	45 MINUTES
Pharmacy	688	673	99.9%	1.6	100.0%	4.1
Vision			30 MILES / 6	O MINUTES	60 MILES /	90 MINUTES
Optometry	432	300	100.0%	2.0	100.0%	11.1
Dental	20 MILES / 40 MINUTES 30 MILES /45 MINUTES					
Adult Dental Primary Care	362	234	100.0%	2.7	97.9%	9.7
Pediatric Dental Primary Care	431	264	100.0%	2.6	97.7%	9.4



KanCare Managed Care Organization Mapped Provider Count Report Aetna Better Health

			URBAN & SE	MI-URBAN	RURAL &	FRONTIER
Provider Specialty Type	# Unique Providers	# Unique Locations	Percent of Members within Access Standard	Mean Distance from Member to Provider Type	Percent of Members within Access Standard	Mean Distance from Member to Provider Type
Ancillary Services			30 MILES / 6	O MINUTES	60 MILES /	90 MINUTES
Physical Therapy	627	215	100.0%	3.3	100.0%	14.2
Occupational Therapy	210	105	100.0%	4.5	72.9%	48.3
Speech Therapy	184	87	97.5%	7.3	72.8%	55.5
X-Ray	178	182	100.0%	4.2	100.0%	6.8
Lab	267	277	100.0%	4.3	100.0%	6.8
NOTE: The standard for this specialty diffe	ers from other specialties in th	is group.			30 MILES / 6	O MINUTES 春
			URBAN & SE 30 MILES / 6			FRONTIER 100 MINUTES
Drovidor Chasialty Type	# Unique		Percent of Members	Mean Distance from	Percent of Members	Mean Distance from

Provider Specialty Type	# Unique	# Unique Locations	Percent of Members	Mean Distance from	Percent of Members	Mean Distance from
	Providers	# Offique Locations	within Access Standard	Member to Specialist	within Access Standard	Member to Specialist
Adult Day Care PT 55/PS 410/PC S510	01 & S5102					
FE Waiver Providers	124	131	100.0%	4.5	100.0%	13.4
Day Supports PT 55/PS 520/PC T2021						
IDD Waiver Providers	119	135	100.0%	3.7	100.0%	16.9



KanCare Managed Care Organization Mapped Provider Count Report Sunflower State Health Plan

			URBAN & SE	MI-URBAN	RURAL & F	RONTIER
Provider Specialty Type	# Unique Providers	# Unique Locations	Percent of Members within Access Standard	Mean Distance from Member to Provider Type	Percent of Members within Access Standard	Mean Distance from Member to Provider Type
Primary Care Physicians			20 MILES / 40	O MINUTES	30 MILES / 4	5 MINUTES
Adult Primary Care Providers	3,066	1,224	100.0%	1.3	100.0%	3.1
Pediatric Primary Care Providers	3,908	1,284	100.0%	1.4	100.0%	3.2
OB/GYN			15 MILES / 30	O MINUTES	60 MILES / 90	O MINUTES
OB/GYN	450	240	99.9%	2.9	99.9%	15.2
Behavioral Health			30 MILES / 60	O MINUTES	60 MILES / 90	O MINUTES
Adult Behavioral Health	3,355	1,217	100.0%	1.2	100.0%	5.4
Pediatric Behavioral Health	3,799	1,241	100.0%	1.3	100.0%	5.6
Specialist						
ADULT SPECIALIST			30 MILES / 60	O MINUTES	90 MILES / 13	S MINUTES
Allergy	33	42	98.5%	7.5	94.1%	54.3
Cardiology	458	248	100.0%	3.8	100.0%	18.0
Dermatology	108	113	98.4%	6.8	99.9%	31.5
Gastroenterology	123	100	100.0%	7.0	95.1%	45.3
General Surgery	411	282	100.0%	3.5	100.0%	9.8
Hematology/Oncology	218	125	100.0%	5.1	100.0%	22.6
Nephrology	107	108	99.9%	5.9	100.0%	20.4
Neurology	327	172	100.0%	4.4	100.0%	28.7
Ophthalmology	142	183	100.0%	2.9	100.0%	18.0
Orthopedics	261	187	100.0%	3.6	100.0%	12.6
Otolaryngology	108	83	100.0%	5.8	100.0%	30.7
Physical Medicine/Rehab	62	74	100.0%	6.3	99.1%	34.2
Plastic and Reconstructive Surgery	53	66	94.0%	11.2	73.2%	84.7
Podiatry	54	68	100.0%	6.5	100.0%	27.4
Psychiatrist*	542	411	99.9%	2.3	100.0%	8.1
*NOTE: The standard for this specialty differs from of			15 MILES / 30		60 MILES / 90	
Pulmonary Disease	204	123	100.0%	5.5	100.0%	27.9
Urology	102	70	100.0%	6.0	98.9%	30.0



KanCare Managed Care Organization Mapped Provider Count Report Sunflower State Health Plan

			URBAN & SE	MI-URBAN	RURAL & F	RONTIER
Provider Specialty Type	# Unique Providers	# Unique Locations	Percent of Members within Access Standard	Mean Distance from Member to Provider Type	Percent of Members within Access Standard	Mean Distance from Member to Provider Type
PEDIATRIC SPECIALIST			30 MILES / 60	O MINUTES	90 MILES / 13	S MINUTES
Allergy	41	47	98.8%	7.3	92.4%	56.2
Cardiology	480	253	100.0%	3.5	100.0%	18.4
Dermatology	114	117	98.7%	6.6	99.9%	31.1
Gastroenterology	133	105	100.0%	6.9	93.4%	48.0
General Surgery	426	285	100.0%	3.6	100.0%	10.0
Hematology/Oncology	226	130	100.0%	5.3	100.0%	22.4
Neonatology	85	36	94.0%	10.2	95.7%	57.7
Nephrology	115	112	99.9%	5.6	100.0%	20.4
Neurology	335	178	100.0%	4.6	100.0%	27.4
Ophthalmology	145	183	100.0%	3.0	100.0%	19.3
Orthopedics	273	191	100.0%	3.7	100.0%	13.0
Otolaryngology	115	85	100.0%	5.9	100.0%	31.0
Physical Medicine/Rehab	69	76	100.0%	6.3	99.1%	33.7
Plastic and Reconstructive Surgery	58	69	94.0%	11.2	71.0%	88.6
Podiatry	56	68	100.0%	6.6	100.0%	27.6
Psychiatrist*	552	414	99.9%	2.4	100.0%	8.5
*NOTE: The standard for this specialty differs from o	ther specialties in this gro	up.	15 MILES / 30	O MINUTES	60 MILES / 90) MINUTES
Pulmonary Disease	210	127	100.0%	5.6	100.0%	28.5
Urology	102	72	100.0%	6.1	99.0%	29.9
Hospital			30 MILES / 60	O MINUTES	60 MILES / 90	O MINUTES
Hospital	207	158	100.0%	4.3	100.0%	6.3
Pharmacy			10 MILES / 20	O MINUTES	30 MILES / 45	5 MINUTES
Pharmacy	637	627	99.8%	1.5	100.0%	3.8
Vision			30 MILES / 60	O MINUTES	60 MILES / 90	O MINUTES
Optometry	454	402	100.0%	1.8	100.0%	6.5
Dental			20 MILES / 4	O MINUTES	30 MILES /45	MINUTES
Adult Dental Primary Care	282	241	100.0%	2.9	99.8%	8.1
Pediatric Dental Primary Care	266	198	100.0%	2.6	96.2%	13.5



KanCare Managed Care Organization Mapped Provider Count Report Sunflower State Health Plan

			URBAN & SE	MI-URBAN	RURAL & F	RONTIER
Provider Specialty Type	# Unique Providers	# Unique Locations	Percent of Members within Access Standard	Mean Distance from Member to Provider Type	Percent of Members within Access Standard	Mean Distance from Member to Provider Type
Ancillary Services			30 MILES / 6	O MINUTES	60 MILES / 90	O MINUTES
Physical Therapy	748	376	100.0%	2.6	100.0%	5.0
Occupational Therapy	306	249	100.0%	2.9	100.0%	7.1
Speech Therapy	207	141	100.0%	3.8	99.9%	22.4
X-Ray	188	197	100.0%	4.0	100.0%	8.3
Lab*	198	199	100.0%	4.5	100.0%	9.0
*NOTE: The standard for this specialty differs	from other specialties in this gro	up.			30 MILES / 60) MINUTES

*NOTE: The standard for this specialty differs from othe	30 MILES / 60	O MINUTES				
			URBAN & SE 30 MILES / 60		RURAL & F. 60 MILES / 10	
Provider Specialty Type	# Unique	# Unique	Percent of Members	Mean Distance from	Percent of Members	Mean Distance from
	Providers	Locations	within Access Standard	Member to Specialist	within Access Standard	Member to Specialist
Adult Day Care PT 55/PS 410/PC S5101	& S5102					
FE Waiver Providers	91	96	100.0%	4.6	98.1%	19.6
Day Supports PT 55/PS 520/PC T2021						
IDD Waiver Providers	126	163	100.0%	2.7	97.0%	13.4



KanCare Managed Care Organization Mapped Provider Count Report United HealthCare

			URBAN & S	EMI-URBAN	RURAL &	FRONTIER
Provider Specialty Type	# Unique Providers	# Unique Locations	Percent of Members within Access Standard	Mean Distance from Member to Provider Type	Percent of Members within Access Standard	Mean Distance from Member to Provider Type
Primary Care Physicians			20 MILES /	40 MINUTES	30 MILES /	45 MINUTES
Adult Primary Care Providers	3618	1118	99.9%	0.9	100.0%	2.2
Pediatric Primary Care Providers	3855	1125	99.9%	1.0	100.0%	2.5
OB/GYN			15 MILES /	30 MINUTES	60 MILES /	90 MINUTES
OB/GYN	282	183	98.2%	2.6	96.1%	14.5
Behavioral Health			30 MILES /	60 MINUTES	60 MILES /	90 MINUTES
Adult Behavioral Health	3347	1285	100.0%	0.9	100.0%	4.2
Pediatric Behavioral Health	3818	1333	100.0%	0.9	100.0%	4.2
Specialist						
ADULT SPECIALIST			30 MILES /	60 MINUTES	90 MILES / 1	135 MINUTES
Allergy	41	40	97.3%	6.2	95.9%	34.5
Cardiology	357	181	99.9%	3.2	100.0%	13.5
Dermatology	54	56	94.0%	7.0	98.6%	24.2
Gastroenterology	106	65	93.1%	7.9	89.1%	41.9
General Surgery	312	215	100.0%	2.6	100.0%	8.6
Hematology/Oncology	204	93	99.9%	3.9	99.0%	17.4
Nephrology	70	43	97.1%	6.3	97.3%	29.8
Neurology	229	144	100.0%	3.3	100.0%	17.1
Ophthalmology	86	109	99.9%	2.7	100.0%	18.1
Orthopedics	229	149	100.0%	2.9	100.0%	10.0
Otolaryngology	94	87	99.9%	3.9	99.4%	20.9
Physical Medicine/Rehab	74	77	94.4%	6.7	91.0%	37.6
Plastic and Reconstructive Surgery	43	42	93.1%	8.7	84.3%	53.5
Podiatry	62	108	98.8%	3.8	100.0%	12.7
Psychiatrist	464	370	99.5%	1.7	100.0%	6.1
NOTE: The standard for this specialty differs from othe	r specialties in this group.		15 MILES / 30	O MINUTES 春	60 MILES / 90	MINUTES 1
Pulmonary Disease	129	89	98.7%	4.3	99.9%	27.5
Urology	110	90	99.9%	3.9	99.6%	15.0



KanCare Managed Care Organization Mapped Provider Count Report United HealthCare

			URBAN & S	SEMI-URBAN	RURAL &	FRONTIER
Provider Specialty Type	# Unique Providers	# Unique Locations	Percent of Members within Access Standard	Mean Distance from Member to Provider Type	Percent of Members within Access Standard	Mean Distance from Member to Provider Type
PEDIATRIC SPECIALIST			30 MILES /	60 MINUTES	90 MILES / 1	35 MINUTES
Allergy	41	40	97.9%	6.1	94.7%	37.7
Cardiology	355	180	99.9%	3.1	100.0%	13.0
Dermatology	54	56	95.3%	6.6	98.8%	24.1
Gastroenterology	106	65	94.9%	7.2	83.4%	48.2
General Surgery	312	215	100.0%	2.7	100.0%	8.5
Hematology/Oncology	204	93	99.9%	3.9	99.3%	16.7
Neonatology	57	21	89.0%	11.5	55.5%	101.4
Nephrology	69	43	97.8%	5.9	97.7%	28.6
Neurology	229	144	100.0%	3.4	100.0%	18.5
Ophthalmology	140	144	99.9%	2.6	100.0%	18.9
Orthopedics	229	149	100.0%	3.1	100.0%	9.7
Otolaryngology	94	87	99.9%	4.0	99.5%	24.3
Physical Medicine/Rehab	74	77	95.1%	6.3	91.7%	37.9
Plastic and Reconstructive Surgery	43	42	94.8%	8.1	78.6%	60.0
Podiatry	62	108	99.1%	3.7	100.0%	12.2
Psychiatrist	464	370	99.6%	1.8	100.0%	6.3
NOTE: The standard for this specialty differs from other	er specialties in this group.		15 MILES / 3	O MINUTES 春	60 MILES / 90	MINUTES 1
Pulmonary Disease	129	89	98.9%	4.3	99.9%	30.5
Urology	110	90	99.9%	4.0	99.8%	14.3
Hospital			30 MILES /	60 MINUTES	60 MILES /	90 MINUTES
Hospital	140	135	99.9%	4.2	100.0%	12.6
Pharmacy			10 MILES /	20 MINUTES	30 MILES /	45 MINUTES
Pharmacy	680	653	99.1%	1.2	100.0%	3.1
Vision	30 MILES / 60 MINUTES 60 MILES / 90 MINUTES					90 MINUTES
Optometry	476	515	100.0%	1.3	100.0%	4.8
Dental			20 MILES /	40 MINUTES	30 MILES /4	45 MINUTES
Adult Dental Primary Care	293	188	99.8%	2.2	92.8%	9.9
Pediatric Dental Primary Care	341	220	99.9%	2.1	96.7%	8.2



KanCare Managed Care Organization Mapped Provider Count Report United HealthCare

			URBAN & S	EMI-URBAN	RURAL &	FRONTIER
Provider Specialty Type	# Unique Providers	# Unique Locations	Percent of Members within Access Standard	Mean Distance from Member to Provider Type	Percent of Members within Access Standard	Mean Distance from Member to Provider Type
Ancillary Services			30 MILES /	60 MINUTES	60 MILES /	90 MINUTES
Physical Therapy	588	260	99.9%	2.0	98.9%	13.6
Occupational Therapy	173	138	99.4%	3.2	91.7%	25.4
Speech Therapy	150	85	95.0%	5.6	69.5%	50.9
X-Ray	65	59	88.1%	10.5	79.1%	38.2
Lab	45	41	93.5%	7.6	28.5%	53.9
NOTE: The standard for this specialty differs from other specialties in this group.					30 MILES / 60	MINUTES 1

URBAN & SEMI-URBAN	RURAL & FRONTIER
30 MILES / 60 MINUTES	60 MILES / 100 MINUTES

Provider Specialty Type	# Unique	# Unique	Percent of Members	Mean Distance from	Percent of Members	Mean Distance from
	Providers	Locations	within Access Standard	Member to Specialist	within Access Standard	Member to Specialist
Adult Day Care PT 55/PS 410/PC S5101	L & S5102					
FE Waiver Providers	133	148	100.0%	2.2	100.0%	11.1
Day Supports PT 55/PS 520/PC T2021						
IDD Waiver Providers	156	259	99.9%	1.8	99.5%	6.7

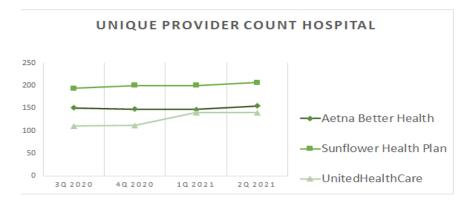
KanCare Managed Care Organization Network Access As of July 1, 2021

Hospitals

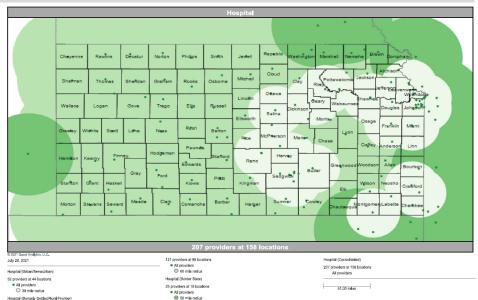
Quarterly Unique Provider Count

3Q 2020 4Q 2020 1Q 2021 2Q 2021

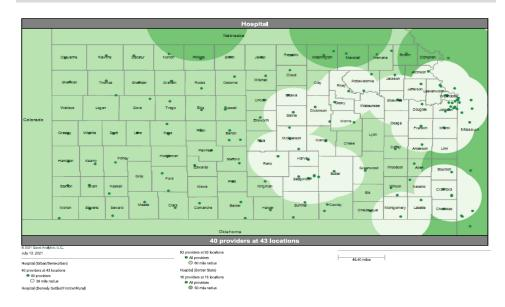
Aetna Better Health	151	148	147	155
Sunflower Health Plan	194	200	200	207
UnitedHealthCare	110	112	140	140

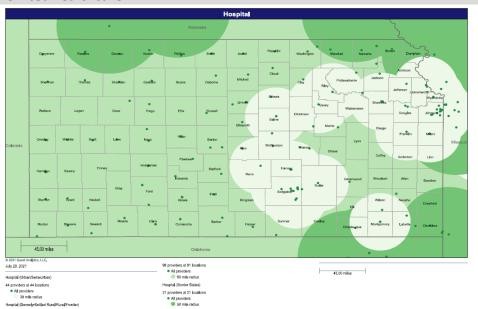


Sunflower Health Plan



Aetna Better Health







KanCare Managed Care Organization

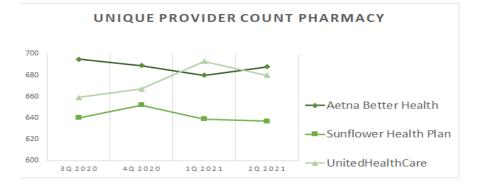
Network Access As of July 1, 2021

Retail Pharmacy

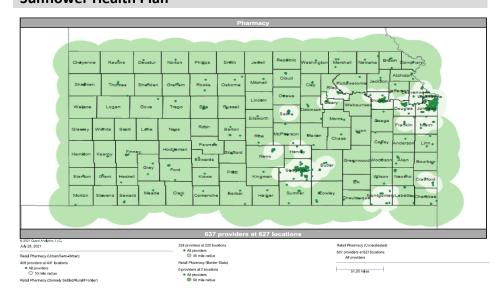
Quarterly Unique Provider Count

3Q 2020 4Q 2020 1Q 2021 2Q 2021

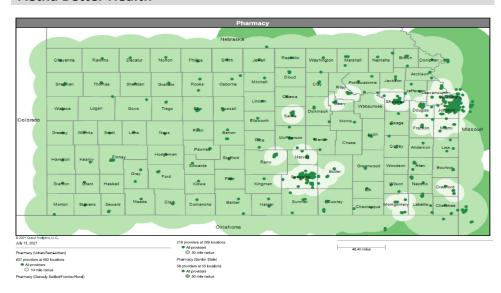
Aetna Better Health	695	689	680	688
Sunflower Health Plan	640	652	639	637
UnitedHealthCare	659	667	693	680

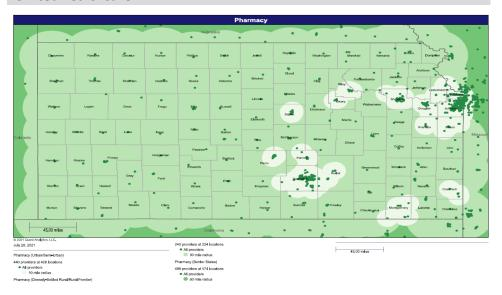


Sunflower Health Plan



Aetna Better Health





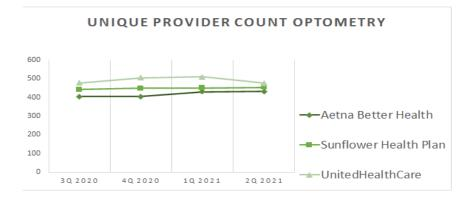


Optometry

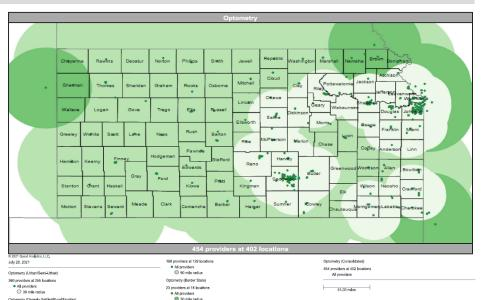
Quarterly Unique Provider Count

3Q 2020 4Q 2020 1Q 2021 2Q 2021

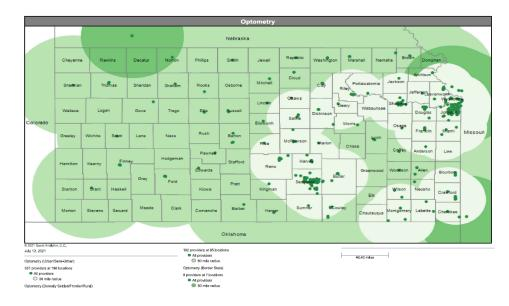
Aetna Better Health	405	404	430	432
Sunflower Health Plan	441	448	450	454
UnitedHealthCare	478	504	510	476

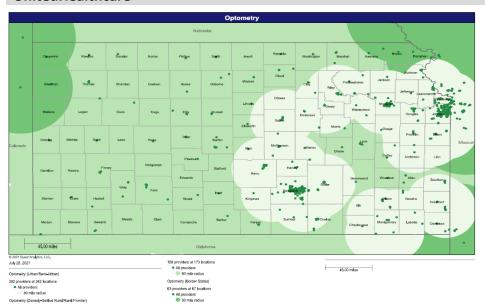


Sunflower Health Plan



Aetna Better Health





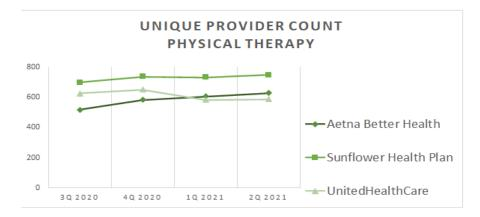


Physical Therapy

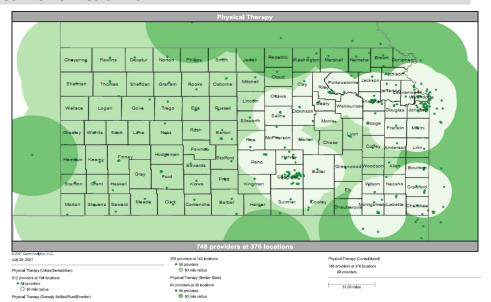
Quarterly Unique Provider Count

3Q 2020 4Q 2020 1Q 2021 2Q 2021

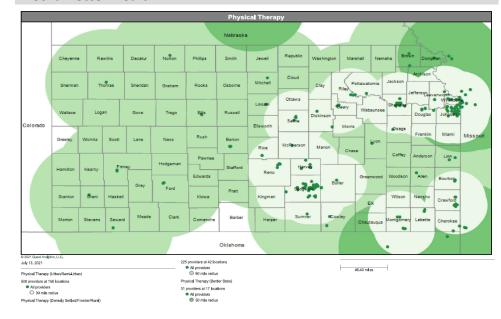
Aetna Better Health	517	582	605	627
Sunflower Health Plan	699	736	732	748
UnitedHealthCare	625	651	583	588

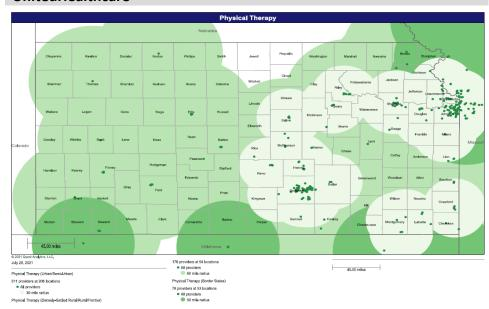


Sunflower Health Plan



Aetna Better Health







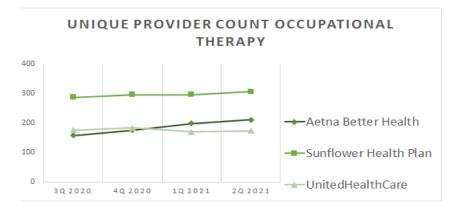
Ancilary Services

Occupational Therapy

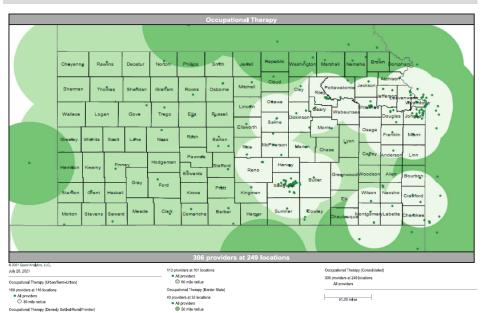
Quarterly Unique Provider Count

3Q 2020 4Q 2020 1Q 2021 2Q 2021

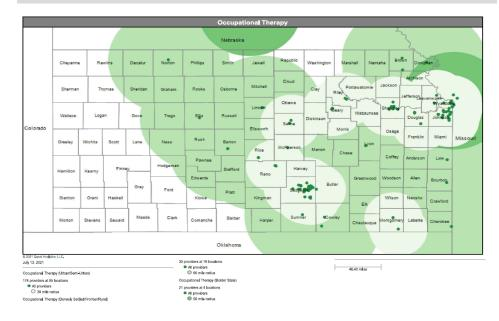
Aetna Better Health	157	175	198	210
Sunflower Health Plan	287	295	296	306
UnitedHealthCare	175	183	170	173

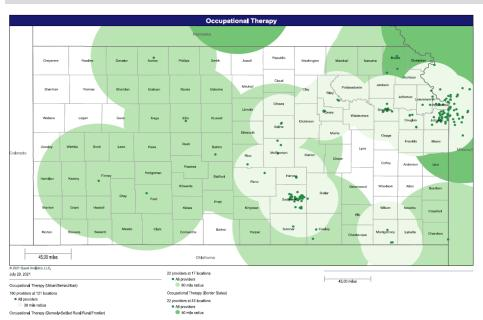


Sunflower Health Plan



Aetna Better Health





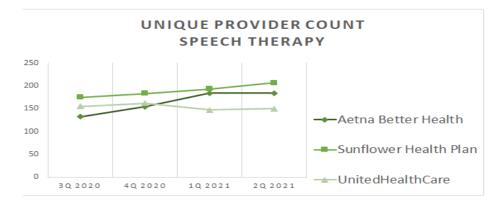
Ancillary Services

Speech Therapy

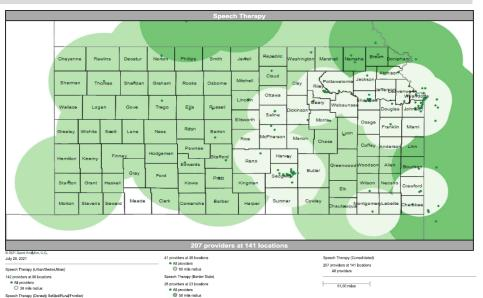
Quarterly Unique Provider Count

3Q 2020 4Q 2020 1Q 2021 2Q 2021

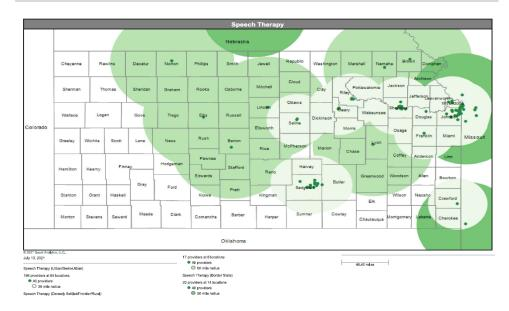
Aetna Better Health	132	154	184	184
Sunflower Health Plan	175	183	193	207
UnitedHealthCare	155	162	147	150



Sunflower Health Plan

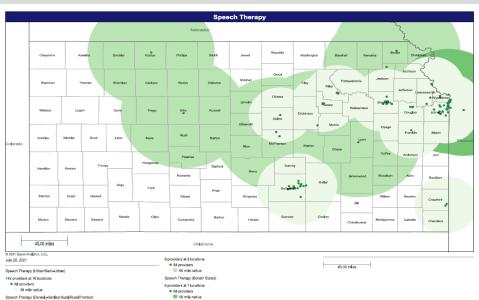


Aetna Better Health



UnitedHealthcare

Speech Therapy (Densely-Settled Rural/Rural/Frontier)





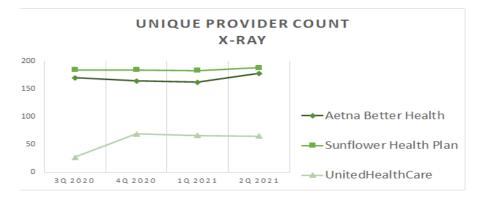
Ancillary Services

X-Ray

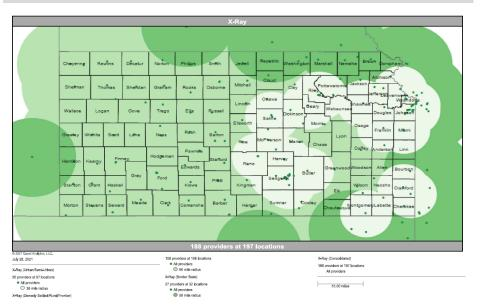
Quarterly Unique Provider Count

3Q 2020 4Q 2020 1Q 2021 2Q 2021

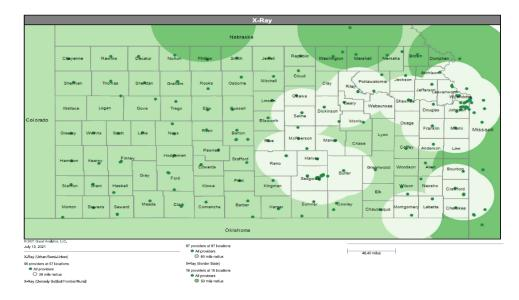
Aetna Better Health	170	164	162	178
Sunflower Health Plan	184	184	183	188
UnitedHealthCare	27	69	66	65

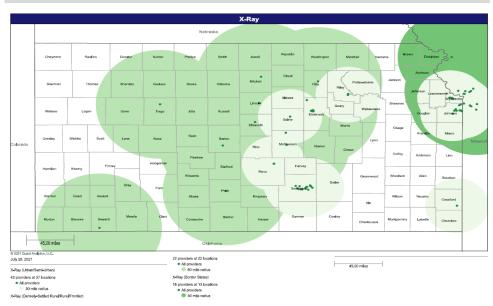


Sunflower Health Plan



Aetna Better Health





Ancillary Services

Laboratory Services

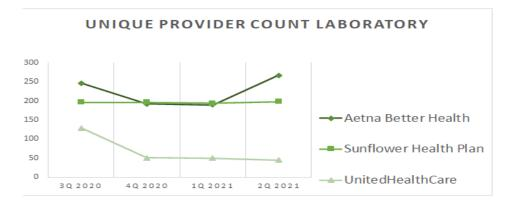
Quarterly Unique Provider Count

3Q 2020 4Q 2020 1Q 2021 2Q 2021

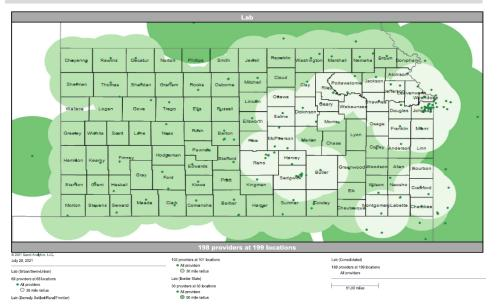
 Aetna Better Health
 246
 192
 189
 267

 Sunflower Health Plan
 196
 196
 194
 198

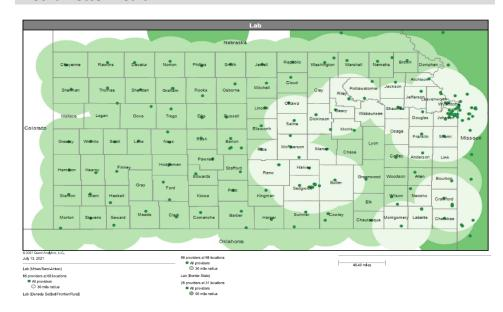
 UnitedHealthCare
 129
 51
 50
 45

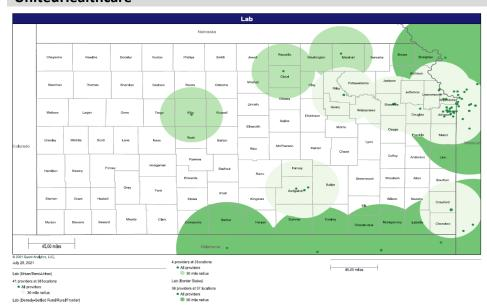


Sunflower Health Plan



Aetna Better Health





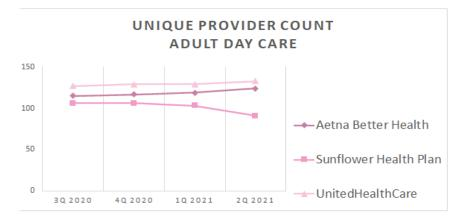


HCBS Adult Day Care

Quarterly Unique Provider Count

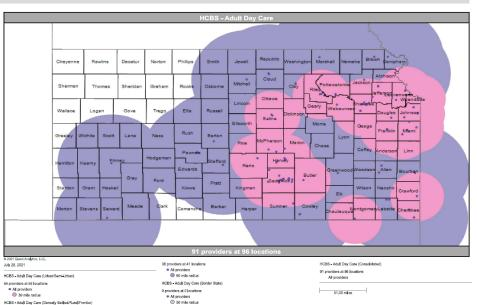
3Q 2020 4Q 2020 1Q 2021 2Q 2021

Aetna Better Health	115	117	119	124
Sunflower Health Plan	106	106	103	91
UnitedHealthCare	127	129	129	133

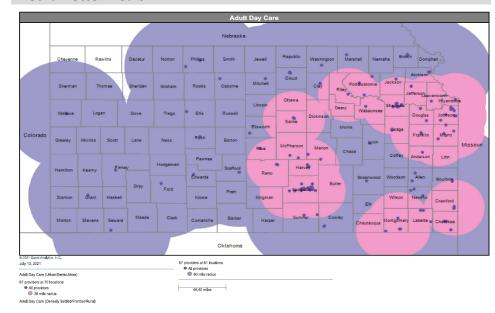


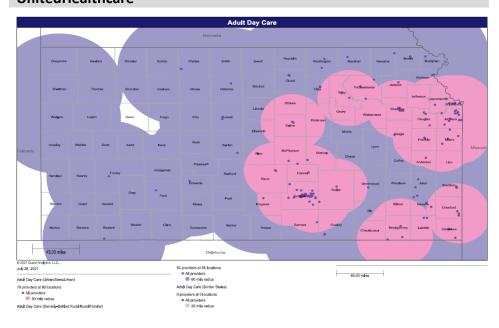
Sunflower Health Plan

HCBS - Adult Day Care (Densely Setfled/Rural/Frontier)



Aetna Better Health





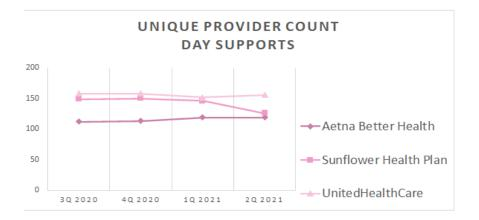
KanCare Managed Care Organization Network Access As of July 1, 2021

HCBS Day Supports

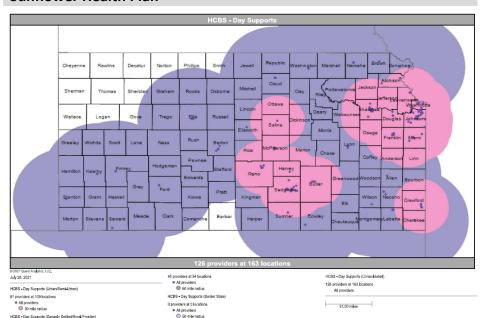
Quarterly Unique Provider Count

3Q 2020 4Q 2020 1Q 2021 2Q 2021

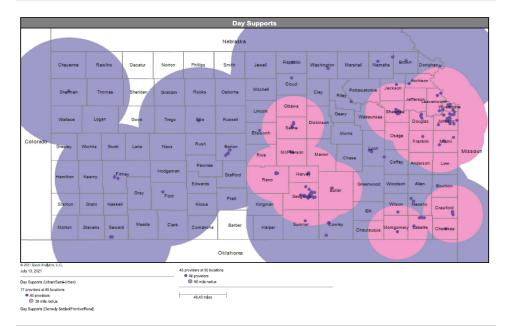
Aetna Better Health	112	113	119	119
Sunflower Health Plan	149	150	146	126
UnitedHealthCare	158	158	152	156

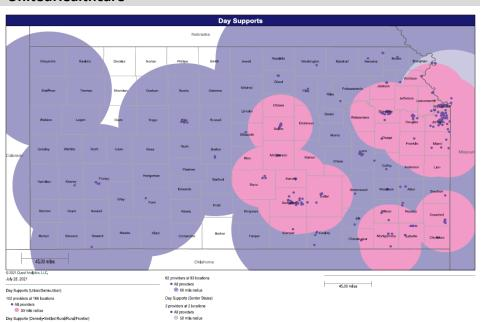


Sunflower Health Plan



Aetna Better Health







KanCare Managed Care Organization Network

Access As of July 1, 2021

Description of Provider Types and Specialties

Provider Type/Specialty	Description
Primary Care Provider (PCP)	All KanCare members will select or be assigned to a PCP. The KanCare MCOs contract with PCPs to provide, to their members, primary care services including: Basic diagnosis and treatment of common illnesses and medical conditions Counseling and education on safe health behaviors, self-care skills, treatment options, and preventive services Referrals to specialists for treatment and management of more complex conditions Family practitioners, general practitioners, internists, pediatricians, OB/GYNs, and other types of providers contracted to fulfill this purpose, may function as PCPs. In addition, physician assistants and nurse practitioners supporting the types of physicians listed above may function as PCPs. The access standard for urban and semi-urban counties is that a PCP be available within 20 miles of the member's residence. For rural and frontier counties, a PCP should be available within 30 miles of the member's residence.
Allergy	Allergists are doctors who specialize in diagnosis, treatment and management of allergies, asthma and immunologic disorders. The KanCare MCOs contract with allergists to provide these services to their members. The access standard for urban and semi-urban counties is that an allergist be available within 25 miles of the member's residence. For rural and frontier counties, an allergist should be available within 100 miles of the member's residence.
Cardiology	Cardiologists are doctors who specialize in diagnosing and treating diseases or conditions of the heart and blood vessels—the cardiovascular system. The KanCare MCOs contract with cardiologists and cardiovascular surgeons to provide these services to their members. The access standard for urban and semi-urban counties is that a cardiologist be available within 25 miles of the member's residence. For rural and frontier counties, a cardiologist should be available within 100 miles of the member's residence.
Dermatology	Dermatologists are doctors who specialize in diagnosis, treatment, and prevention of skin diseases or skin cancers. The KanCare MCOs contract with dermatologists to provide these services to their members. The access standard for urban and semi-urban counties is that a dermatologist be available within 25 miles of the member's residence. For rural and frontier counties, a dermatologist should be available within 100 miles of the member's residence.
Internal Medicine	Physicians specializing in internal medicine, internists, deal with the prevention, diagnosis, and treatment of adult diseases. The access standard for urban and semi-urban counties is that an internist be available within 25 miles of the member's residence. For rural and frontier counties, an internist should be available within 100 miles of the member's residence.
Gastroenterology	Gastroenterologists are doctors who specialize in diseases of the digestive tract. The KanCare MCOs contract with gastroenterologists to provide these services to their members. The access standard for urban and semi-urban counties is that a gastroenterologist be available within 25 miles of the member's residence. For rural and frontier counties, a gastroenterologist should be available within 100 miles of the member's residence.
General Surgery	A general surgeon is a physician who has been educated and trained in the diagnosis and preoperative, operative, and postoperative management of patient care. The KanCare MCOs contract with general surgeons to provide these services to their members. The access standard for urban and semi-urban counties is that a general surgeon be available within 25 miles of the member's residence. For rural and frontier counties, a general surgeon should be available within 100 miles of the member's residence.
Hematology/Oncology	Hematologists are doctors who specialize in diagnosis, treatment, and management of blood disorders. The KanCare MCOs contract with hematologists to provide these services to their members. The access standard for urban and semi-urban counties is that a hematologist be available within 25 miles of the member's residence. For rural and frontier counties, a hematologist should be available within 100 miles of the member's residence.

Neonatology	Neonatologists are doctors who specialize in the treatment of newborn infants—especially premature and ill infants. The KanCare MCOs contract with neonatologists to provide these services to their members. The access standard for urban and semi-urban counties is that a neonatologist be available within 25 miles of the member's residence. For rural and frontier counties, a neonatologist should be available within 100 miles of the member's residence.
Nephrology	Nephrologists are doctors who specialize in diagnosis and management of kidney diseases. The KanCare MCOs contract with nephrologists to provide these services to their members. The access standard for urban and semi-urban counties is that a nephrologist be available within 25 miles of the member's residence. For rural and frontier counties, a nephrologist should be available within 100 miles of the member's residence.
Neurology	Neurologists are doctors who specialize in diagnosis and treatment of disorders of the nervous system. The KanCare MCOs contract with neurologists to provide these services to their members. The access standard for urban and semi-urban counties is that a neurologist be available within 25 miles of the member's residence. For rural and frontier counties, a neurologist should be available within 100 miles of the member's residence.
Neurosurgery	Neurosurgeons are doctors who specialize in brain and spinal surgery. The KanCare MCOs contract with neurosurgeons to provide these services to their members. The access standard for urban and semi-urban counties is that a neurosurgeon be available within 25 miles of the member's residence. For rural and frontier counties, a neurosurgeon should be available within 100 miles of the member's residence.
OB/GYN	An obstetrician/gynecologist (OB/GYN) is a physician who both delivers babies and treats diseases of the female reproductive organs. The KanCare MCOs contract with OB/GYNs, including specialists in maternal fetal medicine and certified nurse midwives, to provide these services to their members. The access standard for urban and semi-urban counties is that an OB/GYN be available within 15 miles of the member's residence. For rural and frontier counties, an OB/GYN should be available within 60 miles of the member's residence.
Ophthalmology	An ophthalmologist is a physician specializing in medical and surgical eye problems. Since ophthalmologists perform operations on eyes, they are both surgical and medical specialists. The KanCare MCOs contract with ophthalmologists to provide these services to their members. The access standard for urban and semi-urban counties is that an ophthalmologist be available within 25 miles of the member's residence. For rural and frontier counties, an ophthalmologist should be available within 100 miles of the member's residence.
Orthopedics	Orthopedists are doctors who specialize in disorders of the bones, ligaments, tendons and joints. The KanCare MCOs contract with orthopedists to provide these services to their members. The access standard for urban and semi-urban counties is that an orthopedist be available within 25 miles of the member's residence. For rural and frontier counties, an orthopedist should be available within 100 miles of the member's residence.
Otolaryngology	An otolaryngologist is a physician who specializes in the diagnosis and treatment of disorders of the head and neck. This specialty is mor commonly known as ENT (ear, nose, and throat). The access standard for urban and semi-urban counties is that an otolaryngologist be available within 25 miles of the member's residence. For rural and frontier counties, an otolaryngologist should be available within 100 miles of the member's residence.
Physical Medicine/Rehab	Physical medicine and rehabilitation is an area of medicine that strives to restore and enhance function and quality of life to those with physical impairments or disabilities. A physician in this field, a physiatrist, specializes in restoring function to people with injuries to the muscles, bones, tissues, and nervous system (such as stroke patients). The access standard for urban and semi-urban counties is that a physiatrist be available within 25 miles of the member's residence. For rural and frontier counties, a physiatrist should be available within 100 miles of the member's residence.
Plastic & Reconstructive Surgery	A plastic surgeon specializes in the correction or restoration of form and function. Although cosmetic surgery is the most well-known type of plastic surgery, most plastic surgery is not cosmetic. Plastic surgeons deal with reconstructive surgery as well as the treatment of burns. The access standard for urban and semi-urban counties is that a plastic surgeon be available within 25 miles of the member's residence. For rural and frontier counties, a plastic surgeon should be available within 100 miles of the member's residence.

KanCare Podiatry	A podiatrist is a physician who specializes in the diagnosis and treatment of disorders of the foot, ankle, and lower extremities. The access standard for urban and semi-urban counties is that a podiatrist be available within 25 miles of the member's residence. For rural and frontier counties, a podiatrist should be available within 100 miles of the member's residence.
Psychiatrist	A psychiatrist is a physician who specializes in the prevention, diagnosis, and treatment of mental, addictive, and emotional disorders. The KanCare MCOs contract with psychiatrists to provide these services to their members. The access standard for urban and semi-urban counties is that a psychiatrist be available within 15 miles of the member's residence. For rural and frontier counties, a psychiatrist should be available within 60 miles of the member's residence.
Pulmonary Disease	A pulmonologist is a physician who diagnoses and treats diseases and conditions of the lungs and chest. Pulmonology often involves managing patients who need life support and mechanical ventilation. The access standard for urban and semi-urban counties is that a pulmonologist be available within 25 miles of the member's residence. For rural and frontier counties, a pulmonologist should be available within 100 miles of the member's residence.
Urology	Urology focuses on the urinary tract in males and females, and on the reproductive system in males. Urologists diagnose, treat, and manage patients with urological disorders. The organs covered by urology include the kidneys, ureters, urethra, urinary bladder, adrenal gland and the male reproductive organs. The access standard for urban and semi-urban counties is that a urologist be available within 25 miles of the member's residence. For rural and frontier counties, a urologist should be available within 100 miles of the member's residence.
Hospital	Hospitals are healthcare institutions that provide patient treatment by specialized staff and equipment. Hospitals most commonly provide overnight stays for people with serious or life threatening health problems, emergency care, and surgical care. The KanCare MCOs contract with hospitals to provide these services to their members. The access standard for both urban and rural counties is that a hospital be available within 30 miles of the member's residence.
Optometry	An optometrist is a health care professional who is licensed to provide primary eye care services. The KanCare MCOs contract with optometrists to provide these services to their members. The access standard for both urban and rural counties is that an optometrist be available within 30 minutes transport time of the member's residence. The plans have used 30 miles as a proxy for 30 minutes transport time.
Dental Primary Care	Dental primary care includes dental procedures or protocols that attempt to preserve oral hard tissues (teeth) and soft tissues (gums) in good health. Common examples of services include checkups, cleanings, fluoride treatment and sealants. The KanCare MCOs contract with dental providers, including general dentistry practitioners and pediatric dentists, to provide primary dental care services to their members. The access standard for urban and semi-urban counties is that dental primary care be available within 20 miles of the member's residence. For rural and frontier counties, dental primary care should be available within 30 miles of the member's residence.
Retail Pharmacy	Retail pharmacists are medical professionals who prepare and sell prescription drugs as directed by physicians. Pharmacists use their knowledge and training to counsel customers on the appropriate dosages as well as provide instructions concerning the safety of combining certain medications. The KanCare MCOs contract with retail pharmacies to provide these services to their members. The access standard for urban and semi-urban counties is that a retail pharmacy be available within 10 miles of the member's residence. For rural and frontier counties, a retail pharmacy should be available within 30 miles of the member's residence.
Behavioral Health	Behavioral healthcare refers to a continuum of services for individuals at risk of, or suffering from, mental, behavioral, or addictive disorders. The KanCare MCOs contract with behavioral health providers, including mental health and substance use disorder providers, to offer these services to their members. The access standard for urban and semi-urban counties is that behavioral health services be available within 30 miles of the member's residence. For densely-settled rural counties, behavioral health services should be available within 45 miles of the member's residence. For rural and frontier counties, behavioral health services should be available within 60 miles of the member's residence. The KanCare MCOs were instructed to exclude Community Mental Health Centers (CMHCs), Psychiatric Residential Treatment Facilities (PRTFs), and Regional Alcohol and Drug Assessment Centers (RADACs) when creating these maps, as all of these providers must be in network for all plans due to the nature of service they provide.