

GEO-ACCESS MAPS

For 3rd Quarter, 2021

The following Geo-Access maps are generated by the KanCare Managed Care Organizations (MCOs) each quarter and illustrate the geographical coverage of providers throughout the state for specific provider types. The format for the maps has been updated to reflect changes with KanCare 2.0 and in accordance with the Medicaid and CHIP Managed Care Final Rule.

The Geographic Mapping Reports allow KDHE to evaluate the growth of the network, identify gaps in coverage, monitor MCO compliance with the KanCare Network Adequacy Standards, and provide constructive feedback to the MCOs.

The provider categories included in the maps are listed below:

- Adult Primary Care Providers (PCPs)
- Pediatric Primary Care Providers (PCPs)
- OB/GYN
- Adult Behavioral Health (non-waiver)


- Pediatric Behavioral Health (non-waiver)
- Adult Specialists
- Pediatric Specialists
- Hospital

- Pharmacy
- Dental and Vision
- Ancillary Services
- HCBS (fixed-site)

DISTANCE IN MILES

Each map identifies the specialty and—where applicable—population for the service identified. Only providers contracted for the specified service are shown, including providers in border states. Provider service locations are identified on each map as a small dot and colored circles are used to represent the radius in miles from each provider service location (for the identified urban-rural classification). The size of each circle corresponds to distance requirements identified in the network standards.

For each map, a count will display the number of unique providers and locations. In some instances, many providers practice in a single location. Providers may also have multiple practice locations.



The index below identifies the classification indicators used in the maps. For all maps, the following scale is used.



KanCare Managed Care Organization Mapped Provider Count Report *Aetna Better Health*

			URBAN & SE	MI-URBAN	RURAL & FRONTIER	
Provider Specialty Type	# Unique Providers	# Unique Locations	Percent of Members within Access Standard	Mean Distance from Member to Provider Type	Percent of Members within Access Standard	Mean Distance from Member to Provider Type
Primary Care Physicians			20 MILES / 40) MINUTES	30 MILES / 4	5 MINUTES
Adult Primary Care Providers	2423	750	100.0%	1.5	100.0%	4.2
Pediatric Primary Care Providers	3028	785	100.0%	1.6	100.0%	4.3
OB/GYN			15 MILES / 30	O MINUTES	60 MILES / 9	O MINUTES
OB/GYN	488	237	99.9%	3.2	100.0%	14.7
Behavioral Health			30 MILES / 60	O MINUTES	60 MILES / 9	0 MINUTES
Adult Behavioral Health	3501	1022	100.0%	1.4	100.0%	6.0
Pediatric Behavioral Health	3958	1038	100.0%	1.5	100.0%	6.1
Specialist ADULT SPECIALIST			30 MILES / 6 0) MINUTES	90 MILES / 1.	35 MINUTES
Allergy	40	46	97.0%	8.2	100.0%	41.3
Cardiology	503	272	100.0%	3.0	100.0%	17.3
Dermatology	57	81	99.8%	7.4	100.0%	22.4
Gastroenterology	139	104	100.0%	7.7	94.7%	50.8
General Surgery	453	297	100.0%	3.2	100.0%	9.0
Hematology/Oncology	249	149	100.0%	4.9	100.0%	24.6
Nephrology	126	102	100.0%	6.3	100.0%	27.1
Neurology	352	180	100.0%	4.4	100.0%	19.9
Ophthalmology	114	89	100.0%	5.7	100.0%	25.2
Orthopedics	292	217	100.0%	3.4	100.0%	12.3
Otolaryngology	133	97	100.0%	5.9	100.0%	27.2
Physical Medicine/Rehab	81	81	100.0%	7.1	82.9%	65.0
Plastic and Reconstructive Surgery	56	86	96.6%	9.9	92.4%	56.4
Podiatry	64	76	100.0%	6.6	100.0%	21.9
Psychiatrist	504	353	100.0%	2.5	100.0%	8.4
NOTE: The standard for this specialty differs from	other specialties ir	n this group.	15 MILES / 30 I	MINUTES 🔨	60 MILES / 90	MINUTES 🔨
Pulmonary Disease	210	134	100.0%	5.7	100.0%	27.2
Urology	119	77	100.0%	6.4	99.8%	25.1



KanCare Managed Care Organization Mapped Provider Count Report *Aetna Better Health*

			URBAN & SEI	MI-URBAN	RURAL & FRONTIER	
Provider Specialty Type	# Unique Providers	# Unique Locations	Percent of Members within Access Standard	Mean Distance from Member to Provider Type	Percent of Members within Access Standard	Mean Distance from Member to Provider Type
PEDIATRIC SPECIALIST			30 MILES / 60		90 MILES / 1.	
Allergy	40	46	97.7%	8.0	100.0%	45.3
Cardiology	503	272	100.0%	3.2	100.0%	16.6
Dermatology	57	81	99.9%	6.9	100.0%	21.5
Gastroenterology	139	104	100.0%	7.6	90.7%	58.7
General Surgery	453	297	100.0%	3.5	100.0%	8.7
Hematology/Oncology	249	149	100.0%	5.1	100.0%	23.0
Neonatology	56	22	94.4%	15.3	66.4%	97.7
Nephrology	126	102	100.0%	6.3	100.0%	29.5
Neurology	352	180	100.0%	4.6	100.0%	21.4
Ophthalmology	114	89	100.0%	5.4	100.0%	27.4
Orthopedics	292	217	100.0%	3.6	100.0%	12.2
Otolaryngology	133	97	100.0%	6.0	100.0%	30.3
Physical Medicine/Rehab	81	81	100.0%	6.8	74.9%	79.8
Plastic and Reconstructive Surgery	56	86	97.2%	9.2	87.1%	66.2
Podiatry	64	76	100.0%	6.6	100.0%	22.9
Psychiatrist	502	352	100.0%	2.7	100.0%	8.5
NOTE: The standard for this specialty differs from	other specialties in	this group.	15 MILES / 30 N	MINUTES 🔨	60 MILES / 90	MINUTES 🔨
Pulmonary Disease	210	134	100.0%	5.7	100.0%	30.0
Urology	119	77	100.0%	6.7	99.7%	24.3
Hospital			30 MILES / 60) MINUTES	60 MILES / 9	0 MINUTES
Hospital	151	156	100.0%	4.3	100.0%	6.7
Pharmacy			10 MILES / 20) MINUTES	30 MILES / 4	5 MINUTES
Pharmacy	671	661	99.9%	1.6	100.0%	4.1
/ision			30 MILES / 60) MINUTES	60 MILES / 9	0 MINUTES
Optometry	433	300	100.0%	2.0	100.0%	11.6
Dental			20 MILES / 40) MINUTES	30 MILES /4	5 MINUTES
Adult Dental Primary Care	372	233	100.0%	2.6	97.9%	10.0
Pediatric Dental Primary Care	442	263	100.0%	2.6	97.8%	9.7



KanCare Managed Care Organization Mapped Provider Count Report *Aetna Better Health*

			URBAN & SEI	MI-URBAN	RURAL & FRONTIER	
Provider Specialty Type	# Unique	# Unique Locations	Percent of Members	Mean Distance from	Percent of Members	Mean Distance from
	Providers		within Access Standard	Member to Provider	within Access Standard	Member to Provider
				Tvpe		Tvpe
Ancillary Services			30 MILES / 60) MINUTES	60 MILES / 9	0 MINUTES
Physical Therapy	658	223	100.0%	3.3	100.0%	14.3
Occupational Therapy	221	110	100.0%	4.2	92.7%	30.8
Speech Therapy	195	102	97.5%	6.9	73.1%	55.1
X-Ray	169	172	100.0%	4.1	100.0%	6.7
Lab	194	202	100.0%	4.1	100.0%	6.6
NOTE: The standard for this specialty differs from	other specialties in	n this group.			30 MILES / 60	MINUTES 🔨
			URBAN & SEI	MI-URBAN	RURAL & I	RONTIER
			30 MILES / 60) MINUTES	60 MILES / 10	DO MINUTES
Provider Specialty Type	# Unique Providers	# Unique Locations	Percent of Members within Access Standard	Mean Distance from Member to Specialist	Percent of Members within Access Standard	Mean Distance from Member to Specialist
Adult Day Care PT 55/PS 410/PC S	5101 & S510	2				
FE Waiver Providers	128	133	100.0%	4.4	100.0%	13.4
Day Supports PT 55/PS 520/PC T20)21					
IDD Waiver Providers	120	137	100.0%	3.6	100.0%	16.9



KanCare Managed Care Organization Mapped Provider Count Report *Sunflower State Health Plan*

			URBAN & SEI	MI-URBAN	RURAL & FRONTIER	
Provider Specialty Type	# Unique	# Unique Locations	Percent of Members	Mean Distance from	Percent of Members	Mean Distance from
	Providers		within Access Standard	Member to Provider Type	within Access Standard	Member to Provider Type
Primary Care Physicians			20 MILES / 40	O MINUTES	30 MILES / 4	
Adult Primary Care Providers	3,319	1,179	100.0%	1.4	100.0%	3.1
Pediatric Primary Care Providers	4,217	1,220	100.0%	1.4	100.0%	3.2
OB/GYN			15 MILES / 30	O MINUTES	60 MILES / 9	0 MINUTES
OB/GYN	467	242	99.9%	2.9	100.0%	13.9
Behavioral Health			30 MILES / 60	O MINUTES	60 MILES / 9	0 MINUTES
Adult Behavioral Health	3,786	1,200	100.0%	1.3	100.0%	5.4
Pediatric Behavioral Health	4,346	1,221	100.0%	1.3	100.0%	5.7
Specialist						
ADULT SPECIALIST			30 MILES / 60) MINUTES	90 MILES / 1	35 MINUTES
Allergy	46	47	100.0%	6.6	100.0%	40.0
Cardiology	494	206	100.0%	4.0	100.0%	21.2
Dermatology	135	108	100.0%	5.8	99.9%	33.9
Gastroenterology	133	85	100.0%	6.1	95.2%	45.3
General Surgery	455	270	100.0%	3.4	100.0%	9.6
Hematology/Oncology	226	86	100.0%	5.2	99.8%	27.7
Nephrology	121	69	100.0%	6.3	100.0%	30.1
Neurology	369	157	100.0%	4.6	99.1%	31.1
Ophthalmology	146	175	100.0%	3.0	100.0%	17.7
Orthopedics	299	155	100.0%	3.9	100.0%	13.5
Otolaryngology	123	67	100.0%	5.8	100.0%	32.4
Physical Medicine/Rehab	72	57	100.0%	6.3	90.4%	54.7
Plastic and Reconstructive Surgery	53	45	92.3%	11.3	92.6%	58.4
Podiatry	56	55	97.0%	7.6	100.0%	31.6
Psychiatrist*	594	314	99.9%	2.2	98.8%	14.5
*NOTE: The standard for this specialty differs from	n other specialties i	n this group.	15 MILES / 30) MINUTES	60 MILES / 9	0 MINUTES
Pulmonary Disease	211	90	100.0%	5.4	94.7%	45.6
Urology	108	78	100.0%	6.2	99.8%	28.8



KanCare Managed Care Organization Mapped Provider Count Report Sunflower State Health Plan

			URBAN & SEI	MI-URBAN	RURAL & FRONTIER		
Provider Specialty Type	# Unique Providers	# Unique Locations	Percent of Members within Access Standard	Mean Distance from Member to Provider Type	Percent of Members within Access Standard	Mean Distance from Member to Provider Type	
PEDIATRIC SPECIALIST			30 MILES / 60	O MINUTES	90 MILES / 1	35 MINUTES	
Allergy	48	51	100.0%	6.5	100.0%	40.9	
Cardiology	494	207	100.0%	4.0	100.0%	21.4	
Dermatology	137	109	100.0%	5.9	99.9%	33.7	
Gastroenterology	136	87	100.0%	6.1	93.3%	47.8	
General Surgery	456	270	100.0%	3.6	100.0%	9.9	
Hematology/Oncology	232	87	100.0%	5.4	99.8%	27.2	
Neonatology	84	32	99.5%	11.8	71.0%	87.5	
Nephrology	121	69	100.0%	6.3	100.0%	30.3	
Neurology	370	157	100.0%	4.8	99.1%	30.9	
Ophthalmology	147	175	100.0%	3.1	100.0%	19.1	
Orthopedics	301	156	100.0%	4.0	100.0%	13.9	
Otolaryngology	123	67	100.0%	5.9	100.0%	33.5	
Physical Medicine/Rehab	72	57	100.0%	6.3	88.0%	57.6	
Plastic and Reconstructive Surgery	53	45	91.9%	11.5	90.3%	61.8	
Podiatry	56	55	97.0%	7.7	100.0%	31.9	
Psychiatrist*	598	315	99.9%	2.3	98.8%	15.0	
*NOTE: The standard for this specialty differs from	n other specialties	in this group.	15 MILES / 30	O MINUTES	60 MILES / 9	00 MINUTES	
Pulmonary Disease	211	90	100.0%	5.5	92.7%	48.9	
Urology	108	78	100.0%	6.5	99.8%	28.4	
Hospital			30 MILES / 60) MINUTES	60 MILES / 9	0 MINUTES	
Hospital	290	325	100.0%	3.3	100.0%	5.4	
Pharmacy			10 MILES / 20) MINUTES	30 MILES / 4	5 MINUTES	
Pharmacy	635	625	99.8%	1.5	100.0%	3.8	
Vision			30 MILES / 60) MINUTES	60 MILES / 9	0 MINUTES	
Optometry	452	409	100.0%	1.8	100.0%	6.5	
Dental			20 MILES / 40	O MINUTES	30 MILES /4	5 MINUTES	
Adult Dental Primary Care	280	248	100.0%	3.0	99.9%	7.8	
Pediatric Dental Primary Care	268	203	100.0%	2.6	96.9%	13.1	



KanCare Managed Care Organization Mapped Provider Count Report *Sunflower State Health Plan*

			URBAN & SEMI-URBAN		RURAL & FRONTIER	
Provider Specialty Type	# Unique	# Unique Locations	Percent of Members	Mean Distance from	Percent of Members	Mean Distance from
	Providers		within Access Standard	Member to Provider	within Access Standard	Member to Provider
				Type		Type
Ancillary Services			30 MILES / 60	O MINUTES	60 MILES / 9	00 MINUTES
Physical Therapy	803	382	100.0%	2.5	100.0%	5.0
Occupational Therapy	347	269	100.0%	2.7	100.0%	8.1
Speech Therapy	277	150	100.0%	3.7	100.0%	22.5
X-Ray	185	197	100.0%	4.0	100.0%	8.3
Lab*	185	188	100.0%	4.7	100.0%	9.1
*NOTE: The standard for this specialty differs from a	other specialties	in this group.			30 MILES / 6	50 MINUTES
			URBAN & SEI	MI-URBAN	RURAL &	FRONTIER
			30 MILES / 60) MINUTES	60 MILES / 1	00 MINUTES
Provider Specialty Type	# Unique Providers	# Unique Locations	Percent of Members within Access Standard	Mean Distance from Member to Specialist	Percent of Members within Access Standard	Mean Distance from Member to Specialist
Adult Day Care PT 55/PS 410/PC S52	LO1 & S510)2				
FE Waiver Providers	176	181	100.0%	2.3	100.0%	9.1
Day Supports PT 55/PS 520/PC T202	21					
IDD Waiver Providers	191	257	100.0%	2.1	100.0%	9.1



KanCare Managed Care Organization Mapped Provider Counts Report *United HealthCare*

			URBAN & SE	MI-URBAN	RURAL & FRONTIER	
Provider Specialty Type	# Unique	# Unique Locations	Percent of Members	Mean Distance from	Percent of Members	Mean Distance from
	Providers		within Access Standard	Member to Provider Type	within Access Standard	Member to Provider
Primary Care Physicians			20 MILES / 40		30 MILES / 4	
Adult Primary Care Providers	3635	1142	99.9%	0.9	100.0%	2.2
Pediatric Primary Care Providers	3874	1145	99.9%	1.0	100.0%	2.5
OB/GYN			15 MILES / 30	O MINUTES	60 MILES / 9	0 MINUTES
OB/GYN	279	199	98.3%	2.5	98.7%	12.5
Behavioral Health			30 MILES / 60	O MINUTES	bu IVIILES / 9	U IVIIINU I ES
Adult Behavioral Health	3360	1317	100.0%	0.9	100.0%	4.2
Pediatric Behavioral Health	3831	1358	100.0%	0.9	100.0%	4.2
Specialist						
ADULT SPECIALIST			30 MILES / 60	O MINUTES	90 MILES / 13	35 MINUTES
Allergy	44	62	99.5%	5.2	96.6%	28.4
Cardiology	354	203	99.9%	3.0	100.0%	12.1
Dermatology	57	78	96.5%	6.0	99.6%	20.7
Gastroenterology	111	96	99.6%	4.5	94.8%	31.9
General Surgery	316	262	100.0%	2.4	100.0%	7.8
Hematology/Oncology	205	137	99.9%	3.5	99.8%	13.1
Nephrology	74	63	99.6%	5.3	99.7%	24.3
Neurology	230	166	100.0%	2.9	100.0%	16.3
Ophthalmology	80	105	99.9%	2.9	100.0%	18.2
Orthopedics	233	180	100.0%	2.7	100.0%	9.1
Otolaryngology	95	105	100.0%	3.8	100.0%	17.0
Physical Medicine/Rehab	77	117	99.9%	3.9	99.7%	20.4
Plastic and Reconstructive Surgery	45	49	96.6%	6.1	84.3%	47.7
Podiatry	59	102	98.8%	4.2	100.0%	13.1
Psychiatrist	460	384	99.6%	1.7	100.0%	6.2
NOTE: The standard for this specialty differs from	other specialties in	this group.	15 MILES / 30 I	MINUTES 1	60 MILES / 90	MINUTES 🔨
Pulmonary Disease	128	103	99.9%	4.1	99.9%	22.9
Urology	111	120	100.0%	3.6	100.0%	12.7



KanCare Managed Care Organization Mapped Provider Counts Report *United HealthCare*

			URBAN & SEI	MI-URBAN	RURAL & FRONTIER	
Provider Specialty Type	# Unique Providers	# Unique Locations	Percent of Members within Access Standard	Mean Distance from Member to Provider Type	Percent of Members within Access Standard	Mean Distance from Member to Provider Type
PEDIATRIC SPECIALIST			30 MILES / 60		90 MILES / 135 MINUTES	
Allergy	44	62	99.5%	5.2	95.1%	32.1
Cardiology	352	202	99.9%	3.0	100.0%	11.9
Dermatology	57	78	97.1%	5.7	99.7%	20.9
Gastroenterology	111	96	99.7%	4.4	92.2%	37.2
General Surgery	316	262	100.0%	2.5	100.0%	7.8
Hematology/Oncology	205	136	99.9%	3.6	99.8%	12.7
Neonatology	59	28	91.8%	8.8	58.6%	91.1
Nephrology	73	63	99.7%	5.1	99.8%	23.8
Neurology	230	166	100.0%	3.1	100.0%	17.8
Ophthalmology	135	141	99.9%	2.7	100.0%	19.1
Orthopedics	233	180	100.0%	2.9	100.0%	8.9
Otolaryngology	95	105	100.0%	3.9	100.0%	20.5
Physical Medicine/Rehab	77	116	99.9%	4.1	99.8%	22.1
Plastic and Reconstructive Surgery	45	49	97.4%	5.8	78.6%	55.4
Podiatry	59	102	99.1%	4.2	100.0%	12.7
Psychiatrist	460	384	99.6 %	1.8	100.0%	6.3
NOTE: The standard for this specialty differs from	other specialties in	n this group.	15 MILES / 30 M	MINUTES 🔨	60 MILES / 90	MINUTES 🔨
Pulmonary Disease	128	103	99.9%	4.1	99.9%	25.8
Urology	111	120	100.0%	3.7	100.0%	12.1
Hospital			30 MILES / 60	O MINUTES	60 MILES / 9	0 MINUTES
Hospital	208	197	100.0%	2.7	100.0%	5.0
Pharmacy			10 MILES / 20) MINUTES	30 MILES / 4	5 MINUTES
Pharmacy	678	652	99.2%	1.2	100.0%	3.2
Vision			30 MILES / 60) MINUTES	60 MILES / 9	0 MINUTES
Optometry	466	507	100.0%	1.3	100.0%	4.8
Dental			20 MILES / 40	O MINUTES	30 MILES /4	5 MINUTES
Adult Dental Primary Care	292	187	99.9%	2.2	92.8%	9.9
Pediatric Dental Primary Care	340	219	99.8%	2.1	96.6%	8.2



KanCare Managed Care Organization Mapped Provider Count Report *United HealthCare*

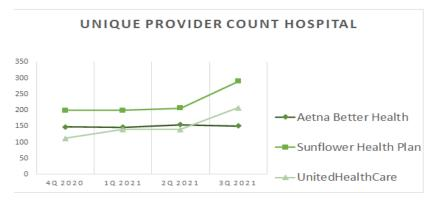
			URBAN & SE	MI-URBAN	RURAL & FRONTIER	
Provider Specialty Type	# Unique Providers	# Unique Locations	Percent of Members within Access Standard	Mean Distance from Member to Specialist	Percent of Members within Access Standard	Mean Distance from Member to Specialist
Ancillary Services			30 MILES / 60) MINUTES	60 MILES / 9	O MINUTES
Physical Therapy	586	260	99.9%	2.0	98.8%	13.6
Occupational Therapy	189	138	99.4%	3.2	91.7%	25.3
Speech Therapy	149	85	95.1%	5.5	69.3%	51.1
X-Ray	283	244	100.0%	2.5	100.0%	5.0
Lab	275	238	100.0%	2.6	99.5%	5.0
NOTE: The standard for this specialty differs from o	ther specialties i	n this group.			30 MILES / 60 MINUTES 1	
			URBAN & SEI 30 MILES / 60		RURAL & I 60 MILES / 10	
Provider Specialty Type	# Unique Providers	# Unique Locations	Percent of Members within Access Standard	Mean Distance from Member to Specialist	Percent of Members within Access Standard	Mean Distance from Member to Specialist
Adult Day Care PT 55/PS 410/PC S5	LO1 & S510)2				
FE Waiver Providers	144	160	100.0%	2.1	100.0%	10.1
Day Supports PT 55/PS 520/PC T202	21		,			
IDD Waiver Providers	168	281	99.9%	1.7	99.5%	6.2



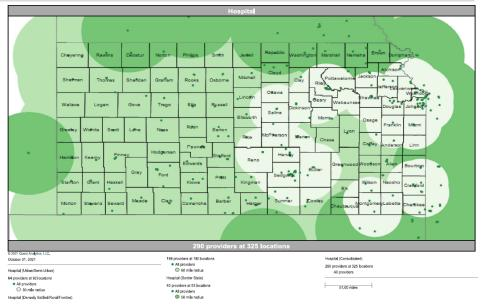
Hospitals

Quarterly Unique Provider Count

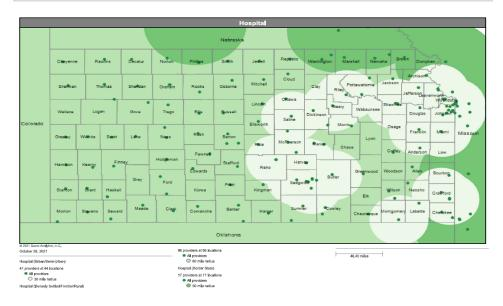
	4Q 2020	1Q 2021	2Q 2021	3Q 2021
Aetna Better Health	148	147	155	151
Sunflower Health Plan	200	200	207	290
UnitedHealthCare	112	140	140	208

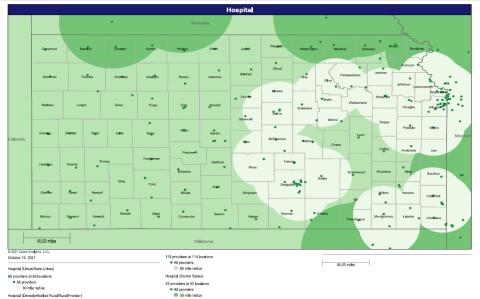


Sunflower Health Plan



Aetna Better Health



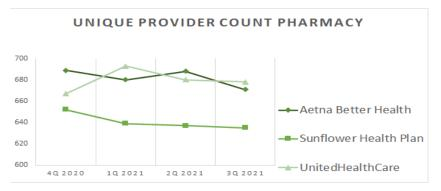




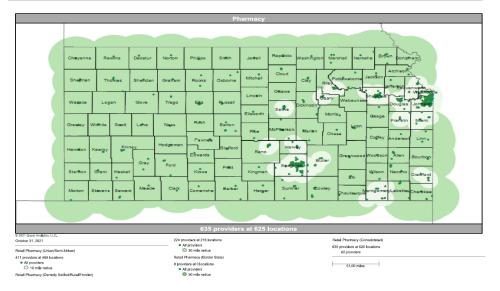
Retail Pharmacy

Quarterly Unique Provider Count

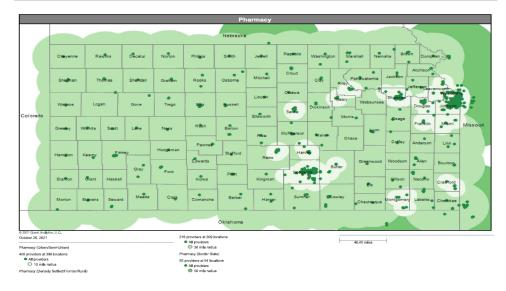
	4Q 2020	1Q 2021	2Q 2021	3Q 2021
Aetna Better Health	689	680	688	671
Sunflower Health Plan	652	639	637	635
UnitedHealthCare	667	693	680	678

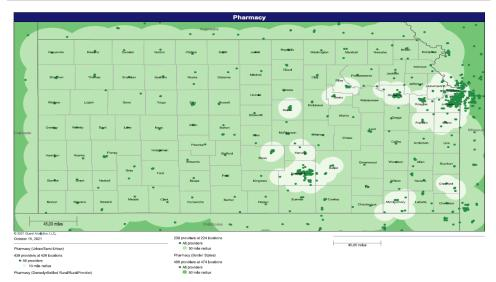


Sunflower Health Plan



Aetna Better Health





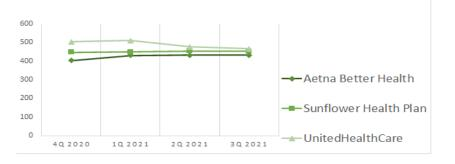


Optometry

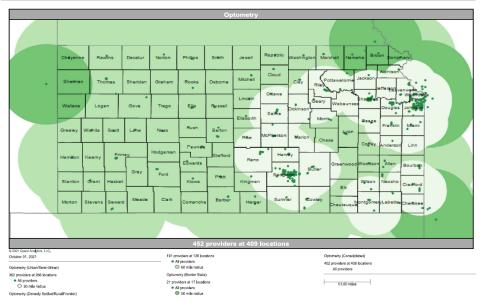
Quarterly Unique Provider Count

	4Q 2020	1Q 2021	2Q 2021	3Q 2021
Aetna Better Health	404	430	432	433
Sunflower Health Plan	448	450	454	452
UnitedHealthCare	504	510	476	466

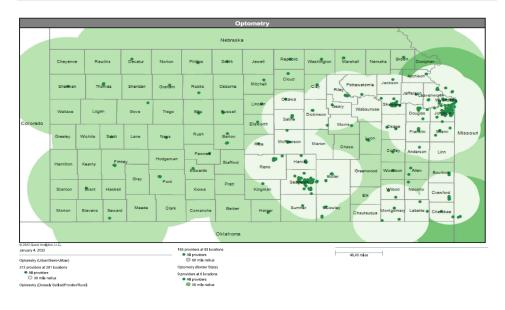


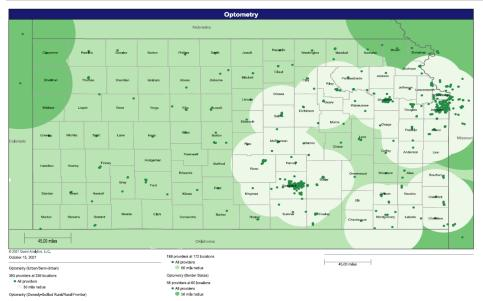


Sunflower Health Plan



Aetna Better Health





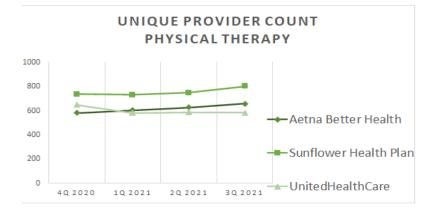


Ancillary Services

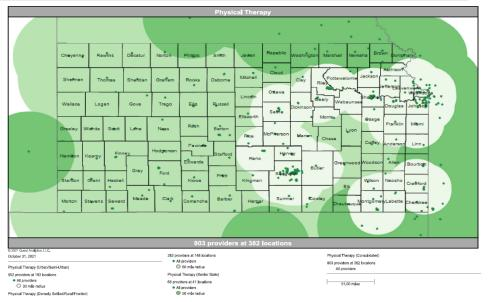
Physical Therapy

Quarterly Unique Provider Count

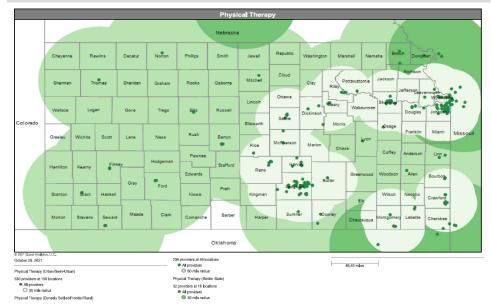
	4Q 2020	1Q 2021	2Q 2021	3Q 2021
Aetna Better Health	582	605	627	658
Sunflower Health Plan	736	732	748	803
UnitedHealthCare	651	583	588	586

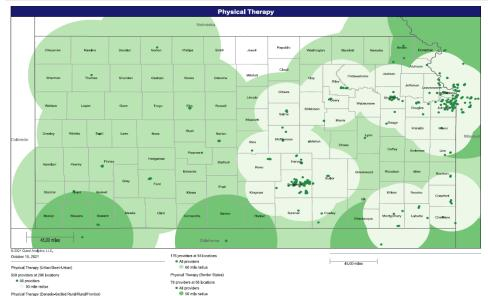


Sunflower Health Plan



Aetna Better Health







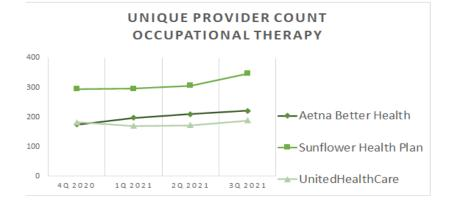
KanCare Managed Care Organization Network Access As of October 1, 2021

Ancillary Services

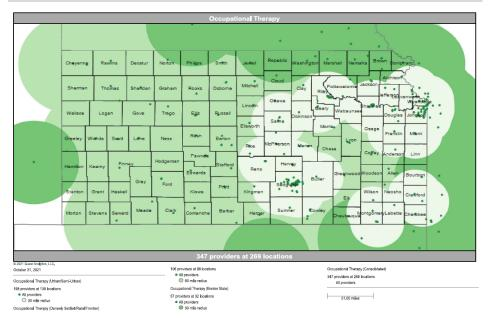
Occupational Therapy

Quarterly Unique Provider Count

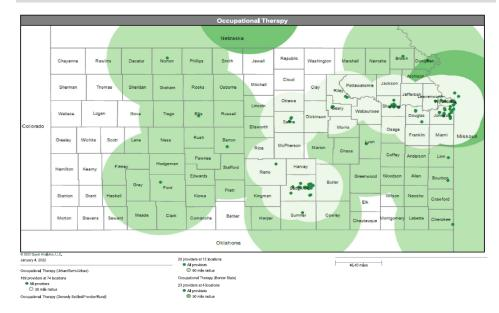
	4Q 2020	1Q 2021	2Q 2021	3Q 2021
Aetna Better Health	175	198	210	221
Sunflower Health Plan	295	296	306	347
UnitedHealthCare	183	170	173	189

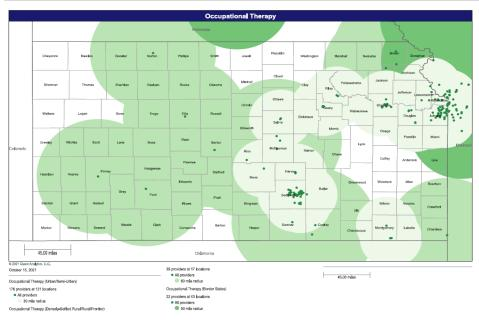


Sunflower Health Plan



Aetna Better Health







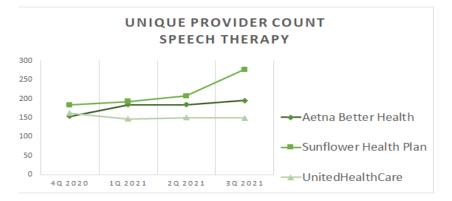
KanCare Managed Care Organization Network Access As of October 1, 2021

Ancillary Services

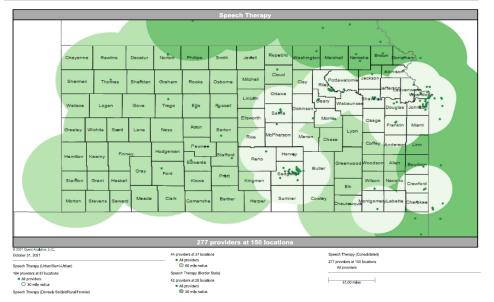
Speech Therapy

Quarterly Unique Provider Count

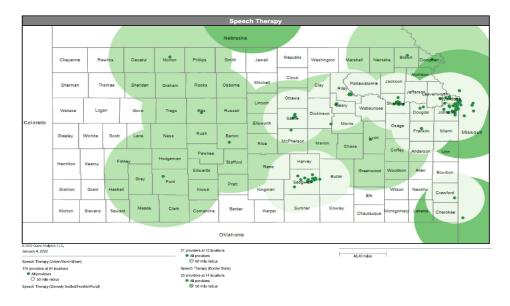
	4Q 2020	1Q 2021	2Q 2021	3Q 2021
Aetna Better Health	154	184	184	195
Sunflower Health Plan	183	193	207	277
UnitedHealthCare	162	147	150	149

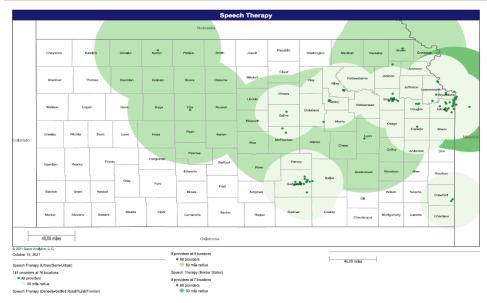


Sunflower Health Plan



Aetna Better Health





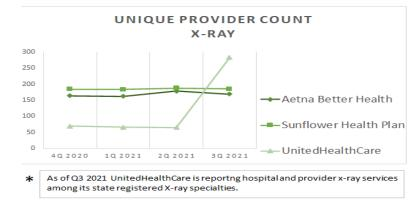


Ancillary Services

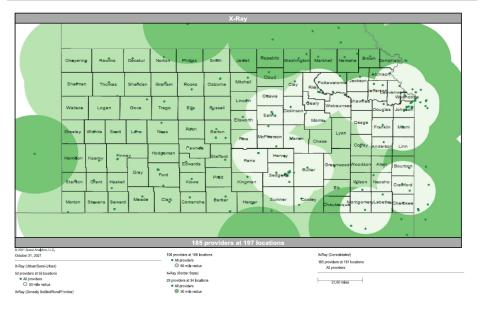
X-Ray

Quarterly Unique Provider Count

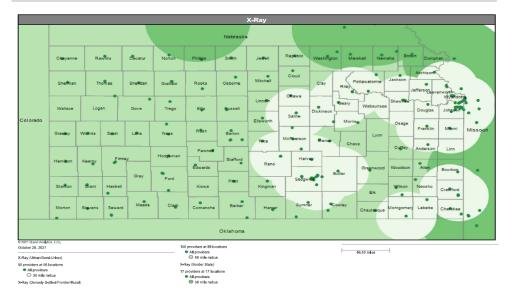
	4Q 2020	1Q 2021	2Q 2021	3Q 2021
Aetna Better Health	164	162	178	169
Sunflower Health Plan	184	183	188	185
UnitedHealthCare	69	66	65	283 *

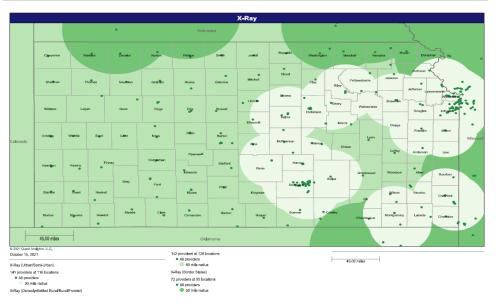


Sunflower Health Plan



Aetna Better Health







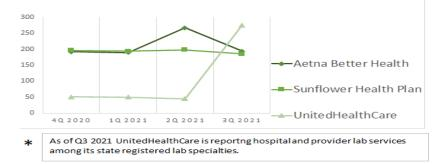
Ancillary Services

Laboratory Services

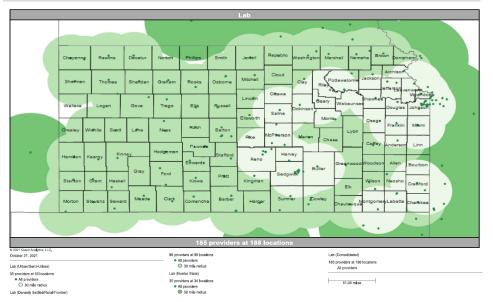
Quarterly Unique Provider Count

	4Q 2020	1Q 2021	2Q 2021	3Q 2021
Aetna Better Health	192	189	267	194
Sunflower Health Plan	196	194	198	185
UnitedHealthCare	51	50	45	275 *

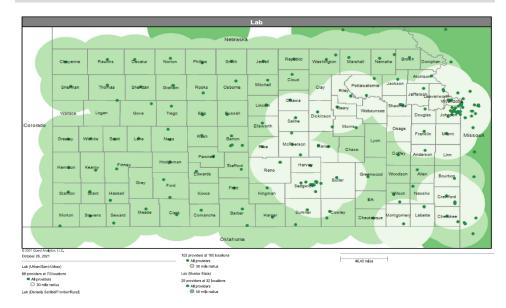
UNIQUE PROVIDER COUNT LABORATORY

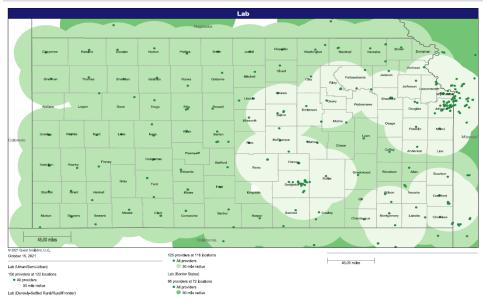


Sunflower Health Plan



Aetna Better Health



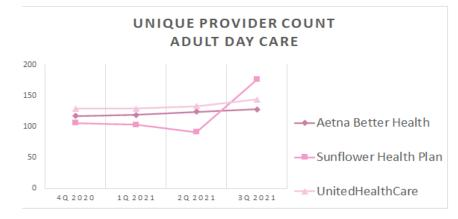




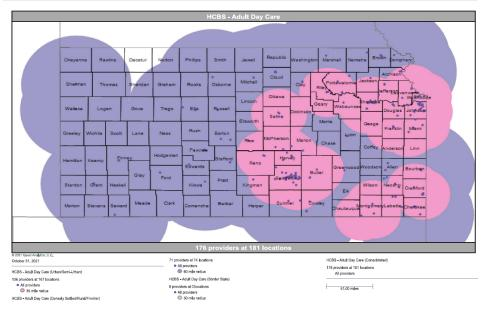
HCBS Adult Day Care

Quarterly Unique Provider Count

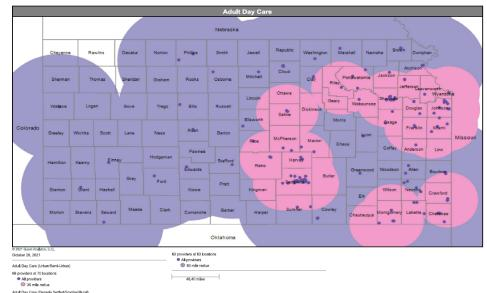
	4Q 2020	1Q 2021	2Q 2021	3Q 2021
Aetna Better Health	117	119	124	128
Sunflower Health Plan	106	103	91	176
UnitedHealthCare	129	129	133	144



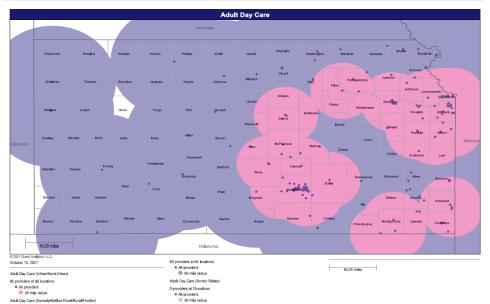
Sunflower Health Plan



Aetna Better Health



Adult Day Care (Densely Settled/Frontier/Rural)

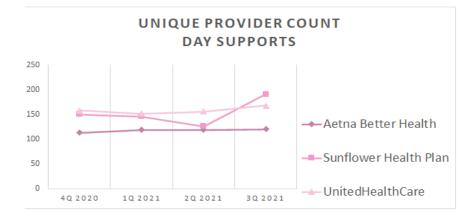




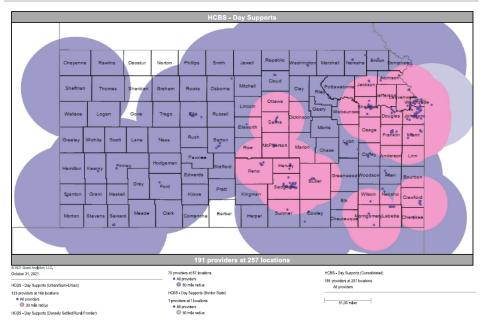
HCBS Day Supports

Quarterly Unique Provider Count

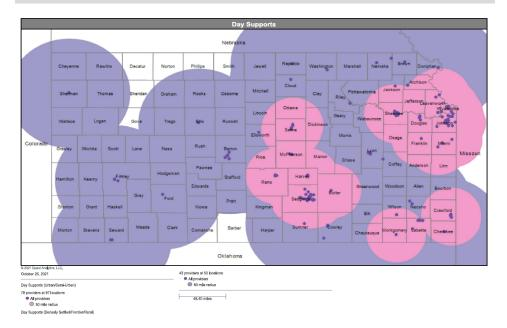
	4Q 2020	1Q 2021	2Q 2021	3Q 2021
Aetna Better Health	113	119	119	120
Sunflower Health Plan	150	146	126	191
UnitedHealthCare	158	152	156	168

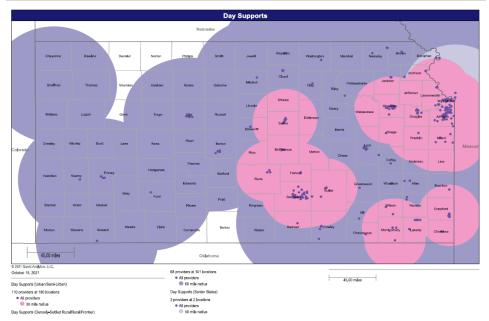


Sunflower Health Plan



Aetna Better Health







KanCare Managed Care Organization

Network Access As of October 1, 2021

Description of Provider Types and Specialties

Provider Type/Specialty	Description
Primary Care Provider (PCP)	 All KanCare members will select or be assigned to a PCP. The KanCare MCOs contract with PCPs to provide, to their members, primary care services including: Basic diagnosis and treatment of common illnesses and medical conditions
	Counseling and education on safe health behaviors, self-care skills, treatment options, and preventive services
	 Referrals to specialists for treatment and management of more complex conditions Family practitioners, general practitioners, internists, pediatricians, OB/GYNs, and other types of providers contracted to fulfill this purpose, may function as PCPs. In addition, physician assistants and nurse practitioners supporting the types of physicians listed above may function as PCPs. The access standard for urban and semi-urban counties is that a PCP be available within 20 miles of the member's residence. For rural and frontier counties, a PCP should be available within 30 miles of the member's residence.
Allergy	Allergists are doctors who specialize in diagnosis, treatment and management of allergies, asthma and immunologic disorders. The KanCare MCOs contract with allergists to provide these services to their members. The access standard for urban and semi-urban counties is that an allergist be available within 25 miles of the member's residence. For rural and frontier counties, an allergist should be available within 100 miles of the member's residence.
Cardiology	Cardiologists are doctors who specialize in diagnosing and treating diseases or conditions of the heart and blood vessels—the cardiovascular system. The KanCare MCOs contract with cardiologists and cardiovascular surgeons to provide these services to their members. The access standard for urban and semi-urban counties is that a cardiologist be available within 25 miles of the member's residence. For rural and frontier counties, a cardiologist should be available within 100 miles of the member's residence.
Dermatology	Dermatologists are doctors who specialize in diagnosis, treatment, and prevention of skin diseases or skin cancers. The KanCare MCOs contract with dermatologists to provide these services to their members. The access standard for urban and semi-urban counties is that a dermatologist be available within 25 miles of the member's residence. For rural and frontier counties, a dermatologist should be available within 100 miles of the member's residence.
Internal Medicine	Physicians specializing in internal medicine, internists, deal with the prevention, diagnosis, and treatment of adult diseases. The access standard for urban and semi-urban counties is that an internist be available within 25 miles of the member's residence. For rural and frontier counties, an internist should be available within 100 miles of the member's residence.
Gastroenterology	Gastroenterologists are doctors who specialize in diseases of the digestive tract. The KanCare MCOs contract with gastroenterologists to provide these services to their members. The access standard for urban and semi-urban counties is that a gastroenterologist be available within 25 miles of the member's residence. For rural and frontier counties, a gastroenterologist should be available within 100 miles of the member's residence.
General Surgery	A general surgeon is a physician who has been educated and trained in the diagnosis and preoperative, operative, and postoperative management of patient care. The KanCare MCOs contract with general surgeons to provide these services to their members. The access standard for urban and semi-urban counties is that a general surgeon be available within 25 miles of the member's residence. For rural and frontier counties, a general surgeon should be available within 100 miles of the member's residence.
Hematology/Oncology	Hematologists are doctors who specialize in diagnosis, treatment, and management of blood disorders. The KanCare MCOs contract with hematologists to provide these services to their members. The access standard for urban and semi-urban counties is that a hematologist be available within 25 miles of the member's residence. For rural and frontier counties, a hematologist should be available within 100 miles of the member's residence.



Neonatology	Neonatologists are doctors who specialize in the treatment of newborn infants—especially premature and ill infants. The KanCare MCOs contract with neonatologists to provide these services to their members. The access standard for urban and semi-urban counties is that a neonatologist be available within 25 miles of the member's residence. For rural and frontier counties, a neonatologist should be available within 100 miles of the member's residence.
Nephrology	Nephrologists are doctors who specialize in diagnosis and management of kidney diseases. The KanCare MCOs contract with nephrologists to provide these services to their members. The access standard for urban and semi-urban counties is that a nephrologist be available within 25 miles of the member's residence. For rural and frontier counties, a nephrologist should be available within 100 miles of the member's residence.
Neurology	Neurologists are doctors who specialize in diagnosis and treatment of disorders of the nervous system. The KanCare MCOs contract with neurologists to provide these services to their members. The access standard for urban and semi-urban counties is that a neurologist be available within 25 miles of the member's residence. For rural and frontier counties, a neurologist should be available within 100 miles of the member's residence.
Neurosurgery	Neurosurgeons are doctors who specialize in brain and spinal surgery. The KanCare MCOs contract with neurosurgeons to provide these services to their members. The access standard for urban and semi-urban counties is that a neurosurgeon be available within 25 miles of the member's residence. For rural and frontier counties, a neurosurgeon should be available within 100 miles of the member's residence.
OB/GYN	An obstetrician/gynecologist (OB/GYN) is a physician who both delivers babies and treats diseases of the female reproductive organs. The KanCare MCOs contract with OB/GYNs, including specialists in maternal fetal medicine and certified nurse midwives, to provide these services to their members. The access standard for urban and semi-urban counties is that an OB/GYN be available within 15 miles of the member's residence. For rural and frontier counties, an OB/GYN should be available within 60 miles of the member's residence.
Ophthalmology	An ophthalmologist is a physician specializing in medical and surgical eye problems. Since ophthalmologists perform operations on eyes, they are both surgical and medical specialists. The KanCare MCOs contract with ophthalmologists to provide these services to their members. The access standard for urban and semi-urban counties is that an ophthalmologist be available within 25 miles of the member's residence. For rural and frontier counties, an ophthalmologist should be available within 100 miles of the member's residence.
Orthopedics	Orthopedists are doctors who specialize in disorders of the bones, ligaments, tendons and joints. The KanCare MCOs contract with orthopedists to provide these services to their members. The access standard for urban and semi-urban counties is that an orthopedist be available within 25 miles of the member's residence. For rural and frontier counties, an orthopedist should be available within 100 miles of the member's residence.
Otolaryngology	An otolaryngologist is a physician who specializes in the diagnosis and treatment of disorders of the head and neck. This specialty is more commonly known as ENT (ear, nose, and throat). The access standard for urban and semi-urban counties is that an otolaryngologist be available within 25 miles of the member's residence. For rural and frontier counties, an otolaryngologist should be available within 100 miles of the member's residence.
Physical Medicine/Rehab	Physical medicine and rehabilitation is an area of medicine that strives to restore and enhance function and quality of life to those with physical impairments or disabilities. A physician in this field, a physiatrist, specializes in restoring function to people with injuries to the muscles, bones, tissues, and nervous system (such as stroke patients). The access standard for urban and semi-urban counties is that a physiatrist be available within 25 miles of the member's residence. For rural and frontier counties, a physiatrist should be available within 100 miles of the member's residence.
Plastic & Reconstructive Surgery	A plastic surgeon specializes in the correction or restoration of form and function. Although cosmetic surgery is the most well-known type of plastic surgery, most plastic surgery is not cosmetic. Plastic surgeons deal with reconstructive surgery as well as the treatment of burns. The access standard for urban and semi-urban counties is that a plastic surgeon be available within 25 miles of the member's residence. For rural and frontier counties, a plastic surgeon should be available within 100 miles of the member's residence.



Podiatry	A podiatrist is a physician who specializes in the diagnosis and treatment of disorders of the foot, ankle, and lower extremities. The access standard for urban and semi-urban counties is that a podiatrist be available within 25 miles of the member's residence. For rural and frontier counties, a podiatrist should be available within 100 miles of the member's residence.
Psychiatrist	A psychiatrist is a physician who specializes in the prevention, diagnosis, and treatment of mental, addictive, and emotional disorders. The KanCare MCOs contract with psychiatrists to provide these services to their members. The access standard for urban and semi- urban counties is that a psychiatrist be available within 15 miles of the member's residence. For rural and frontier counties, a psychiatrist should be available within 60 miles of the member's residence.
Pulmonary Disease	A pulmonologist is a physician who diagnoses and treats diseases and conditions of the lungs and chest. Pulmonology often involves managing patients who need life support and mechanical ventilation. The access standard for urban and semi-urban counties is that a pulmonologist be available within 25 miles of the member's residence. For rural and frontier counties, a pulmonologist should be available within 100 miles of the member's residence.
Urology	Urology focuses on the urinary tract in males and females, and on the reproductive system in males. Urologists diagnose, treat, and manage patients with urological disorders. The organs covered by urology include the kidneys, ureters, urethra, urinary bladder, adrenal gland and the male reproductive organs. The access standard for urban and semi-urban counties is that a urologist be available within 25 miles of the member's residence. For rural and frontier counties, a urologist should be available within 100 miles of the member's residence.
Hospital	Hospitals are healthcare institutions that provide patient treatment by specialized staff and equipment. Hospitals most commonly provide overnight stays for people with serious or life threatening health problems, emergency care, and surgical care. The KanCare MCOs contract with hospitals to provide these services to their members. The access standard for both urban and rural counties is that a hospital be available within 30 miles of the member's residence.
Optometry	An optometrist is a health care professional who is licensed to provide primary eye care services. The KanCare MCOs contract with optometrists to provide these services to their members. The access standard for both urban and rural counties is that an optometrist be available within 30 minutes transport time of the member's residence. The plans have used 30 miles as a proxy for 30 minutes transport time.
Dental Primary Care	Dental primary care includes dental procedures or protocols that attempt to preserve oral hard tissues (teeth) and soft tissues (gums) in good health. Common examples of services include checkups, cleanings, fluoride treatment and sealants. The KanCare MCOs contract with dental providers, including general dentistry practitioners and pediatric dentists, to provide primary dental care services to their members. The access standard for urban and semi-urban counties is that dental primary care be available within 20 miles of the member's residence. For rural and frontier counties, dental primary care should be available within 30 miles of the member's residence.
Retail Pharmacy	Retail pharmacists are medical professionals who prepare and sell prescription drugs as directed by physicians. Pharmacists use their knowledge and training to counsel customers on the appropriate dosages as well as provide instructions concerning the safety of combining certain medications. The KanCare MCOs contract with retail pharmacies to provide these services to their members. The access standard for urban and semi-urban counties is that a retail pharmacy be available within 10 miles of the member's residence. For rural and frontier counties, a retail pharmacy should be available within 30 miles of the member's residence.
Behavioral Health	Behavioral healthcare refers to a continuum of services for individuals at risk of, or suffering from, mental, behavioral, or addictive disorders. The KanCare MCOs contract with behavioral health providers, including mental health and substance use disorder providers, to offer these services to their members. The access standard for urban and semi-urban counties is that behavioral health services be available within 30 miles of the member's residence. For densely-settled rural counties, behavioral health services should be available within 45 miles of the member's residence. For rural and frontier counties, behavioral health services should be available within 60 miles of the member's residence. The KanCare MCOs were instructed to exclude Community Mental Health Centers (CMHCs), Psychiatric Residential Treatment Facilities (PRTFs), and Regional Alcohol and Drug Assessment Centers (RADACs) when creating these maps, as all of these providers must be in network for all plans due to the nature of service they provide.