

GEO-ACCESS MAPS

# FOR 4th Quarter, 2020

The following Geo-Access maps are generated by the KanCare Managed Care Organizations (MCOs) each quarter and illustrate the geographical coverage of providers throughout the state for specific provider types. The format for the maps has been updated to reflect changes with KanCare 2.0 and in accordance with the Medicaid and CHIP Managed Care Final Rule.

The Geographic Mapping Reports allow KDHE to evaluate the growth of the network, identify gaps in coverage, monitor MCO compliance with the KanCare Network Adequacy Standards, and provide constructive feedback to the MCOs.

The provider categories included in the maps are listed below:

- Adult Primary Care Providers (PCPs)
- Pediatric Primary Care Providers (PCPs)
- OB/GYN
- Adult Behavioral Health (non-waiver)

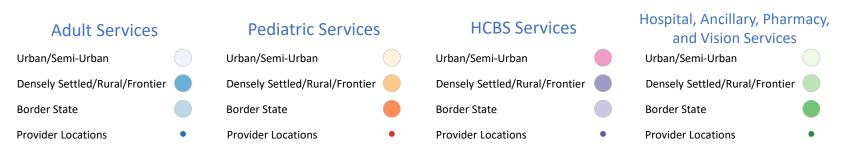
- Pediatric Behavioral Health (non-waiver)
- Adult Specialists
- Pediatric Specialists
- Hospital

- Pharmacy
- Dental and Vision
- Ancillary Services
- HCBS (fixed-site)

DISTANCE IN MILES

Each map identifies the specialty and—where applicable—population for the service identified. Only providers contracted for the specified service are shown, including providers in border states. Provider service locations are identified on each map as a small dot and colored circles are used to represent the radius in miles from each provider service location (for the identified urban-rural classification). The size of each circle corresponds to distance requirements identified in the network standards.

For each map, a count will display the number of unique providers and locations. In some instances, many providers practice in a single location. Providers may also have multiple practice locations.



The index below identifies the classification indicators used in the maps. For all maps, the following scale is used.



## KanCare Managed Care Organization Mapped Provider Count Report *Aetna Better Health*

			URBAN & SEMI-URBAN		RURAL & FRONTIER	
Provider Specialty Type	# Unique Providers	# Unique Locations	Percent of Members within Access Standard	Mean Distance from Member to Provider Type	Percent of Members within Access Standard	Mean Distance from Member to Provider Type
Primary Care Physicians			20 MILES /	40 MINUTES	30 MILES /	45 MINUTES
Adult Primary Care Providers	2884	826	100.0%	1.5	100.0%	3.3
Pediatric Primary Care Providers	3532	857	100.0%	1.6	100.0%	3.6
OB/GYN			15 MILES /	30 MINUTES	60 MILES /	90 MINUTES
OB/GYN	490	218	100.0%	3.2	100.0%	15.2
Behavioral Health		30 MILES / 60 MINUTES 60 MILES / 90 MINUT				
Adult Behavioral Health	3136	864	100.0%	1.5	100.0%	6.4
Pediatric Behavioral Health	3353	867	100.0%	1.7	100.0%	6.4
Specialist ADULT SPECIALIST			30 MILES / 60 MINUTES		90 MILES / 135 MINUTES	
Allergy	39	47	97.0%	8.2	94.1%	49.0
Cardiology	498	253	100.0%	3.4	100.0%	19.8
Dermatology	55	108	100.0%	5.4	100.0%	27.1
Gastroenterology	136	125	100.0%	7.0	92.9%	47.8
General Surgery	451	292	100.0%	3.1	100.0%	8.2
Hematology/Oncology	244	167	100.0%	4.5	100.0%	23.5
Nephrology	127	126	100.0%	5.3	100.0%	25.6
Neurology	336	190	100.0%	4.2	100.0%	22.8
Ophthalmology	122	83	100.0%	5.7	100.0%	24.9
Orthopedics	300	217	100.0%	3.4	100.0%	13.4
Otolaryngology	128	70	100.0%	6.3	100.0%	33.8
Physical Medicine/Rehab	82	80	100.0%	7.1	83.1%	64.6
Plastic and Reconstructive Surgery	57	73	96.6%	8.8	92.3%	55.9
Podiatry	53	51	100.0%	7.1	100.0%	26.8
Psychiatrist	493	339	100.0%	2.6	100.0%	8.6
NOTE: The standard for this specialty differs from	other specialties in this group.		15 MILES / 3	O MINUTES 🔨	60 MILES / 90	OMINUTES 🔨
Pulmonary Disease	201	126	100.0%	5.9	100.0%	27.6
Urology	119	74	100.0%	6.7	99.8%	25.1



## KanCare Managed Care Organization Mapped Provider Count Report *Aetna Better Health*

			URBAN & S	EMI-URBAN	RURAL & FRONTIER		
Provider Specialty Type	# Unique Providers	# Unique Locations	Percent of Members within Access Standard	Mean Distance from Member to Provider Type	Percent of Members within Access Standard	Mean Distance from Member to Provider Type	
PEDIATRIC SPECIALIST		·	30 MILES /	60 MINUTES	90 MILES / 1	35 MINUTES	
Allergy	39	47	97.6%	8.1	89.7%	58.2	
Cardiology	482	249	100.0%	3.7	100.0%	20.8	
Dermatology	55	108	100.0%	5.4	100.0%	31.0	
Gastroenterology	129	124	100.0%	7.0	88.3%	57.1	
General Surgery	451	292	100.0%	3.3	100.0%	8.1	
Hematology/Oncology	236	167	100.0%	4.8	100.0%	22.1	
Neonatology	58	21	94.6%	15.5	66.1%	98.6	
Nephrology	115	126	100.0%	5.4	100.0%	28.3	
Neurology	331	190	100.0%	4.5	100.0%	25.3	
Ophthalmology	119	83	100.0%	5.4	100.0%	27.1	
Orthopedics	299	217	100.0%	3.6	100.0%	13.4	
Otolaryngology	128	70	100.0%	6.5	100.0%	36.5	
Physical Medicine/Rehab	80	80	100.0%	6.8	75.3%	79.5	
Plastic and Reconstructive Surgery	56	66	97.3%	8.1	87.1%	65.8	
Podiatry	53	51	100.0%	7.0	100.0%	27.0	
Psychiatrist	475	329	100.0%	2.9	100.0%	8.6	
NOTE: The standard for this specialty differs from ot	her specialties in this group.		15 MILES / 30 MINUTES 1		60 MILES / 90	MINUTES 1	
Pulmonary Disease	199	125	100.0%	6.0	100.0%	30.4	
Urology	115	72	100.0%	7.1	99.7%	24.3	
Hospital			30 MILES /	60 MINUTES	60 MILES /	90 MINUTES	
Hospital	148	155	100.0%	4.5	100.0%	7.2	
Pharmacy			10 MILES /	20 MINUTES	30 MILES /	45 MINUTES	
Pharmacy	689	681	99.9%	1.6	100.0%	4.0	
Vision			30 MILES / 60 MINUTES		60 MILES / 90 MINUTES		
Optometry	404	301	100.0%	2.0	100.0%	8.5	
Dental			20 MILES /	40 MINUTES	30 MILES /4	45 MINUTES	



## KanCare Managed Care Organization Mapped Provider Count Report *Aetna Better Health*

				EMI-URBAN	RURAL & FRONTIER		
Provider Specialty Type	# Unique Providers	# Unique Locations	Percent of Members within Access Standard	Mean Distance from Member to Provider Type	Percent of Members within Access Standard	Mean Distance from Member to Provider Type	
Adult Dental Primary Care	350	229	100.0%	2.6	97.8%	9.8	
Pediatric Dental Primary Care	70	51	95.7%	7.5	35.8%	84.1	
Ancillary Services	ncillary Services 30 MILES / 60 MINUTES					60 MILES / 90 MINUTES	
Physical Therapy	582	222	100.0%	3.2	100.0%	14.5	
Occupational Therapy	175	115	100.0%	4.4	73.0%	48.8	
Speech Therapy	154	94	97.4%	7.4	72.8%	55.4	
X-Ray	164	174	100.0%	4.1	100.0%	7.1	
Lab	192	203	100.0%	4.3	100.0%	6.7	
NOTE: The standard for this specialty differs fro	om other specialties in this group.				30 MILES / 60	MINUTES 1	

		URBAN & SI 30 MILES / 6		RURAL & FRONTIER 60 MILES / 100 MINUTES				
Provider Specialty Type	# Unique Providers	# Unique Locations	Percent of Members within Access Standard	Mean Distance from Member to Specialist	Percent of Members within Access Standard	Mean Distance from Member to Specialist		
Adult Day Care PT 55/PS 410/PC S5101	Adult Day Care PT 55/PS 410/PC S5101 & S5102							
FE Waiver Providers	117	124	100.0%	4.8	100.0%	14.2		
Day Supports PT 55/PS 520/PC T2021								
IDD Waiver Providers	113	128	100.0%	3.7	100.0%	16.6		



KanCare Managed Care Organization Mapped Provider Count Report Sunflower State Health Plan

			URBAN & SE	MI-URBAN	RURAL & FRONTIER	
Provider Specialty Type	# Unique Providers	# Unique Locations	Percent of Members within Access Standard	Mean Distance from Member to Provider Type	Percent of Members within Access Standard	Mean Distance from Member to Provider Type
Primary Care Physicians			20 MILES / 4	0 MINUTES	30 MILES / 4	5 MINUTES
Adult Primary Care Providers	2,999	1,147	100.0%	1.4	100.0%	3.0
Pediatric Primary Care Providers	3,821	1,203	100.0%	1.5	100.0%	3.3
OB/GYN			15 MILES / 3	0 MINUTES	60 MILES / 9	) MINUTES
OB/GYN	454	240	99.9%	2.8	100.0%	13.9
Behavioral Health			30 MILES / 6	0 MINUTES	60 MILES / 9	) MINUTES
Adult Behavioral Health	3,263	1,336	100.0%	1.2	100.0%	5.2
Pediatric Behavioral Health	3,497	1,349	100.0%	1.3	100.0%	5.6
Specialist ADULT SPECIALIST			30 MILES / 6	0 MINUTES	90 MILES / 13	5 MINUTES
Allergy	38	45	99.0%	7.2	95.8%	50.8
Cardiology	487	251	100.0%	3.6	100.0%	21.8
Dermatology	106	99	98.3%	7.2	99.9%	31.0
Gastroenterology	132	97	100.0%	6.6	94.8%	45.0
General Surgery	421	281	100.0%	3.5	100.0%	9.6
Hematology/Oncology	228	122	100.0%	4.9	100.0%	21.2
Nephrology	115	103	100.0%	6.6	100.0%	20.0
Neurology	332	172	100.0%	4.6	100.0%	27.8
Ophthalmology	143	174	100.0%	2.9	100.0%	15.5
Orthopedics	292	186	100.0%	3.5	100.0%	13.4
Otolaryngology	124	74	100.0%	6.0	100.0%	33.9
Physical Medicine/Rehab	69	73	100.0%	6.7	99.2%	35.2
Plastic and Reconstructive Surgery	58	50	89.9%	12.3	76.1%	83.7
Podiatry	46	56	100.0%	7.1	100.0%	25.7
Psychiatrist*	526	360	99.9%	2.2	100.0%	10.2



KanCare Managed Care Organization Mapped Provider Count Report Sunflower State Health Plan

			URBAN & SE	MI-URBAN	RURAL & F	RONTIER
Provider Specialty Type	# Unique Providers	# Unique Locations	Percent of Members within Access Standard	Mean Distance from Member to Provider Type	Percent of Members within Access Standard	Mean Distance from Member to Provider Type
*NOTE: The standard for this specialty differs from o	other specialties in this gro		15 MILES / 30	) MINUTES	60 MILES / 90	) MINUTES
Pulmonary Disease	206	123	100.0%	5.5	96.5%	36.0
Urology	105	72	100.0%	5.9	99.8%	27.3
PEDIATRIC SPECIALIST			30 MILES / 60	O MINUTES	90 MILES / 13	5 MINUTES
Allergy	38	46	99.3%	6.9	92.4%	57.0
Cardiology	489	251	100.0%	3.8	100.0%	24.8
Dermatology	107	99	98.7%	6.9	99.9%	30.8
Gastroenterology	133	98	100.0%	6.4	91.2%	51.5
General Surgery	422	280	100.0%	3.7	100.0%	9.9
Hematology/Oncology	228	124	100.0%	5.1	100.0%	22.0
Neonatology	95	36	94.3%	10.0	95.4%	58.0
Nephrology	115	103	100.0%	6.3	100.0%	19.9
Neurology	333	174	100.0%	4.8	100.0%	28.2
Ophthalmology	143	174	100.0%	3.0	100.0%	18.7
Orthopedics	292	186	100.0%	3.7	100.0%	14.1
Otolaryngology	124	74	100.0%	6.0	100.0%	35.7
Physical Medicine/Rehab	69	73	100.0%	6.6	99.1%	35.3
Plastic and Reconstructive Surgery	58	50	90.3%	12.0	69.4%	94.1
Podiatry	48	56	100.0%	7.3	100.0%	25.9
Psychiatrist*	528	360	99.9%	2.4	100.0%	10.4
*NOTE: The standard for this specialty differs from o	other specialties in this gro	up.	15 MILES / 30	O MINUTES	60 MILES / 90	) MINUTES
Pulmonary Disease	206	123	100.0%	5.5	93.1%	42.6
Urology	105	72	100.0%	6.0	99.7%	26.7
Hospital			30 MILES / 60	O MINUTES	60 MILES / 90	) MINUTES
Hospital	200	149	100.0%	4.3	100.0%	7.0



## KanCare Managed Care Organization Mapped Provider Count Report Sunflower State Health Plan

			URBAN & SEMI-URBAN		RURAL & FRONTIER	
Provider Specialty Type	# Unique Providers	# Unique Locations	Percent of Members within Access Standard	Mean Distance from Member to Provider Type	Percent of Members within Access Standard	Mean Distance from Member to Provider Type
Pharmacy			10 MILES / 20	O MINUTES	30 MILES / 4	5 MINUTES
Pharmacy	652	638	99.8%	1.5	100.0%	3.8
Vision			30 MILES / 60	O MINUTES	60 MILES / 90	) MINUTES
Optometry	448	398	100.0%	1.8	100.0%	6.4
Dental			20 MILES / 40	O MINUTES	30 MILES /45	MINUTES
Adult Dental Primary Care	303	266	100.0%	2.7	99.9%	7.4
Pediatric Dental Primary Care	311	222	100.0%	2.5	95.2%	13.8
Ancillary Services			30 MILES / 60	O MINUTES	60 MILES / 90	) MINUTES
Physical Therapy	736	421	100.0%	2.4	100.0%	5.0
Occupational Therapy	295	297	100.0%	2.8	100.0%	6.9
Speech Therapy	183	178	100.0%	3.7	99.9%	21.2
X-Ray	184	192	100.0%	4.0	100.0%	7.8
Lab*	196	198	100.0%	4.5	100.0%	8.8
*NOTE: The standard for this specialty differs from oth	ner specialties in this gro	up.			30 MILES / 60	) MINUTES

	URBAN & SE 30 MILES / 60		RURAL & FRONTIER					
Provider Specialty Type	# Unique Providers	# Unique Locations	Percent of Members within Access Standard	Mean Distance from Member to Specialist	Percent of Members within Access Standard	Mean Distance from Member to Specialist		
Adult Day Care PT 55/PS 410/PC S5101	& S5102							
FE Waiver Providers	106	110	100.0%	4.1	98.5%	16.8		
Day Supports PT 55/PS 520/PC T2021								
IDD Waiver Providers	150	187	100.0%	2.6	97.1%	13.0		



# KanCare Managed Care Organization Mapped Provider Count Report

			URBAN & SEMI-URBAN		RURAL & FRONTIER	
Provider Specialty Type	# Unique Providers	# Unique Locations	Percent of Members within Access Standard	Mean Distance from Member to Provider Type	Percent of Members within Access Standard	Mean Distance from Member to Provider Type
Primary Care Physicians	Primary Care Physicians		20 MILES /	40 MINUTES	30 MILES /	45 MINUTES
Adult Primary Care Providers	3911	1172	99.9%	0.9	100.0%	2.2
Pediatric Primary Care Providers	4186	1183	99.9%	1.0	100.0%	2.4
OB/GYN			15 MILES /	30 MINUTES	60 MILES /	90 MINUTES
OB/GYN	306	198	98.1%	2.5	96.2%	13.9
Behavioral Health			30 MILES /	60 MINUTES	60 MILES /	90 MINUTES
Adult Behavioral Health	3583	1295	100.0%	0.9	100.0%	4.2
Pediatric Behavioral Health	3994	1336	100.0%	1.0	100.0%	4.2
Specialist ADULT SPECIALIST			30 MILES / 60 MINUTES		90 MILES / 135 MINUTES	
	41	43	97.2%	6.0	88.4%	41.4
Allergy Cardiology	394	43 191	99.9%	3.1	100.0%	13.8
Dermatology	63	63	87.1%	11.9	99.6%	11.9
Gastroenterology	114	76	94.6%	7.0	100.0%	30.6
General Surgery	340	233	100.0%	2.5	100.0%	8.3
Hematology/Oncology	217	97	99.9%	3.9	100.0%	15.8
Nephrology	76	49	97.1%	6.3	97.3%	27.6
Neurology	232	146	100.0%	3.3	100.0%	17.4
Ophthalmology	84	129	99.9%	2.7	100.0%	15.8
Orthopedics	243	161	100.0%	2.8	99.7%	10.9
Otolaryngology	95	90	99.9%	3.6	99.9%	19.1
Physical Medicine/Rehab	82	78	96.5%	5.5	94.3%	33.6
Plastic and Reconstructive Surgery	49	50	93.0%	8.1	84.7%	50.9
Podiatry	68	120	98.8%	3.5	100.0%	12.3
Psychiatrist	493	388	99.5%	1.8	100.0%	6.0
NOTE: The standard for this specialty differs from	other specialties in this group			0 MINUTES 🅂		OMINUTES 🔨
Pulmonary Disease	128	92	98.7%	4.4	99.9%	27.5
Urology	112	93	99.9%	3.8	99.6%	14.9



# KanCare Managed Care Organization Mapped Provider Count Report

		# Unique Locations	URBAN & S	EMI-URBAN	RURAL & FRONTIER		
Provider Specialty Type	# Unique Providers		Percent of Members within Access Standard	Mean Distance from Member to Provider Type	Percent of Members within Access Standard	Mean Distance from Member to Provider Type	
PEDIATRIC SPECIALIST			30 MILES /	60 MINUTES	90 MILES / 1	35 MINUTES	
Allergy	41	43	97.9%	5.8	82.5%	48.9	
Cardiology	392	190	99.9%	3.0	100.0%	13.2	
Dermatology	64	63	87.5%	11.7	99.6%	11.7	
Gastroenterology	114	76	95.9%	6.5	100.0%	31.1	
General Surgery	340	233	100.0%	2.6	100.0%	8.1	
Hematology/Oncology	217	97	99.9%	3.9	100.0%	15.2	
Neonatology	55	25	89.6%	10.8	58.8%	96.2	
Nephrology	74	49	97.8%	5.9	97.6%	26.7	
Neurology	232	146	100.0%	3.4	100.0%	18.8	
Ophthalmology	145	156	99.9%	2.6	100.0%	18.1	
Orthopedics	243	161	100.0%	2.9	99.8%	10.8	
Otolaryngology	95	90	99.9%	3.7	99.8%	22.5	
Physical Medicine/Rehab	82	78	97.1%	5.1	94.6%	34.2	
Plastic and Reconstructive Surgery	49	50	94.8%	7.4	78.9%	57.8	
Podiatry	68	120	99.1%	3.5	100.0%	11.6	
Psychiatrist	493	388	99.6%	1.9	100.0%	6.2	
NOTE: The standard for this specialty differs from	other specialties in this group.		15 MILES / 3	0 MINUTES 🔨	60 MILES / 90 MINUTES 🔨		
Pulmonary Disease	128	92	98.9%	4.3	99.9%	30.4	
Urology	112	93	99.9%	3.9	99.8%	14.2	
Hospital			30 MILES /	60 MINUTES	60 MILES / 90 MINUTES		
Hospital	112	142	99.9%	4.2	100.0%	11.5	
Pharmacy			10 MILES /	20 MINUTES	30 MILES /	45 MINUTES	
Pharmacy	667	642	99.1%	1.2	100.0%	3.1	
Vision			30 MILES /	60 MINUTES	60 MILES /	90 MINUTES	
Optometry	504	532	100.0%	1.2	100.0%	4.7	
Dental			20 MILES /	40 MINUTES	30 MILES /45 MINUTES		
Adult Dental Primary Care	312	235	95.1%	4.0	97.9%	4.0	
Pediatric Dental Primary Care	342	272	96.0%	3.5	99.0%	3.5	



## KanCare Managed Care Organization Mapped Provider Count Report

			URBAN & S	EMI-URBAN	RURAL & FRONTIER	
Provider Specialty Type	# Unique Providers	# Unique Locations	Percent of Members within Access Standard	Mean Distance from Member to Provider Type	Percent of Members within Access Standard	Mean Distance from Member to Provider Type
Ancillary Services 30 MILES / 60 MINUTES					60 MILES /	90 MINUTES
Physical Therapy	651	266	99.9%	2.1	98.9%	13.6
Occupational Therapy	183	131	99.4%	3.2	91.1%	28.9
Speech Therapy	162	74	96.0%	5.1	71.0%	50.9
X-Ray	69	60	71.9%	19.4	92.4%	19.4
Lab	51	44	74.5%	21.0	74.5%	21.0
NOTE: The standard for this specialty diffe	ers from other specialties in this group.				30 MILES / 60	MINUTES 1

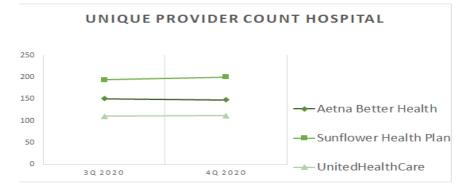
		URBAN & SI 30 MILES / 6		RURAL & FRONTIER 60 MILES / 100 MINUTES				
Provider Specialty Type	# Unique Providers	# Unique Locations	Percent of Members within Access Standard	Mean Distance from Member to Specialist	Percent of Members within Access Standard	Mean Distance from Member to Specialist		
Adult Day Care PT 55/PS 410/PC S5101	& S5102							
FE Waiver Providers	129	140	100.0%	2.6	100.0%	10.4		
Day Supports PT 55/PS 520/PC T2021								
IDD Waiver Providers	158	257	99.9%	1.8	99.5%	6.8		



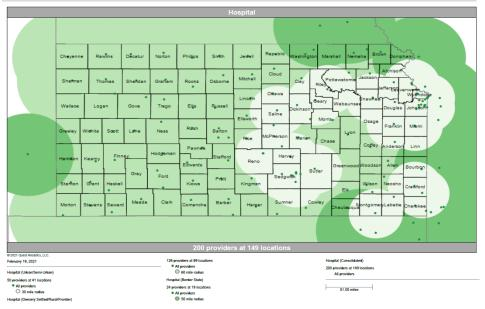
#### **Hospitals**

**Quarterly Unique Provider Count** 

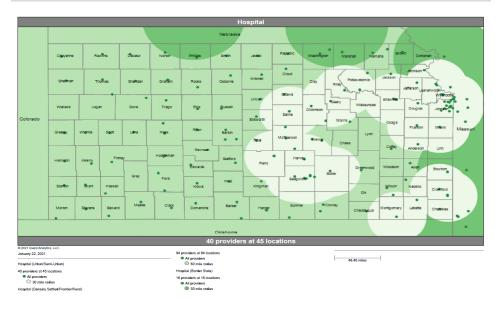
	3Q 2020 4Q 2020	
Aetna Better Health	151	148
Sunflower Health Plan	194	200
UnitedHealthCare	110	112



#### **Sunflower Health Plan**

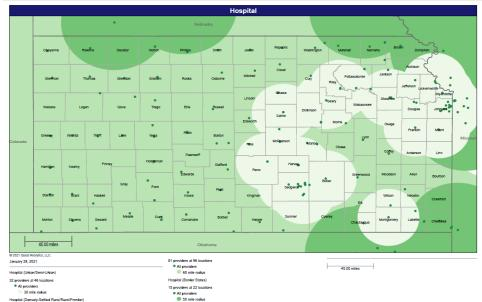


#### **Aetna Better Health**



#### UnitedHealthcare

Hospital (Densely-Settled Rural/Rur

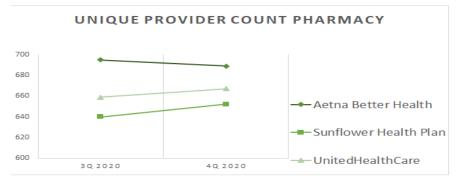




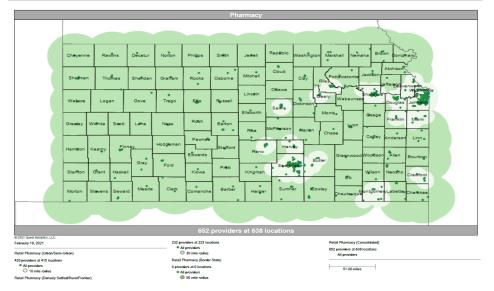
#### **Retail Pharmacy**

**Quarterly Unique Provider Count** 

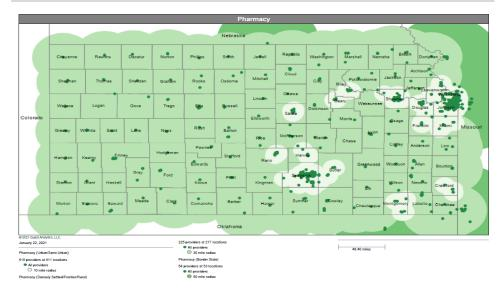
	3Q 2020 4Q 2020	
Aetna Better Health	695	689
<b>Sunflower Health Plan</b>	640	652
UnitedHealthCare	659	667

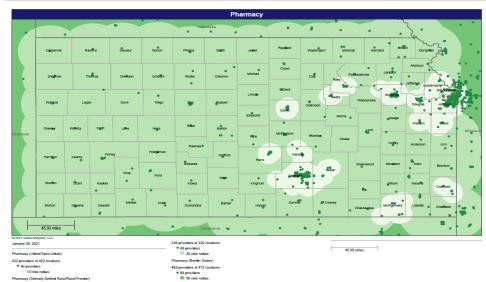


#### **Sunflower Health Plan**



#### Aetna Better Health





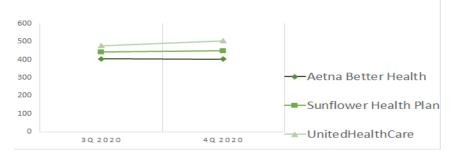


#### Optometry

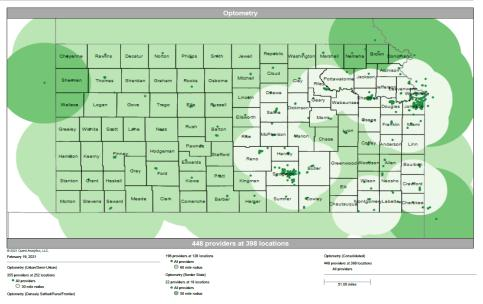
**Quarterly Unique Provider Count** 

	3Q 2020 4Q 2020	
Aetna Better Health	405	404
Sunflower Health Plan	441	448
UnitedHealthCare	478	504

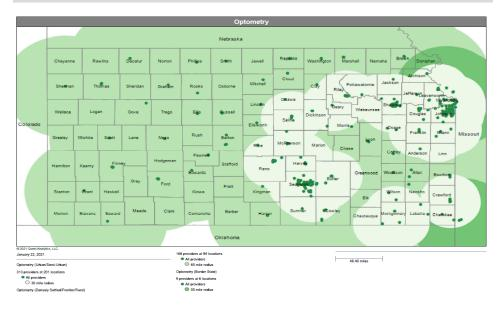
#### UNIQUE PROVIDER COUNT OPTOMETRY

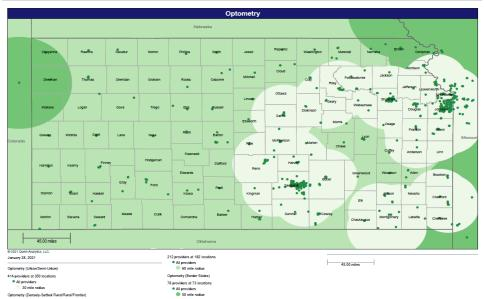


#### **Sunflower Health Plan**



#### **Aetna Better Health**





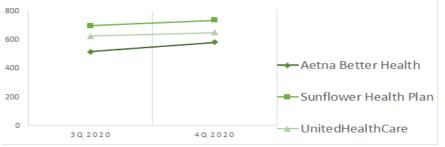


#### **Physical Therapy**

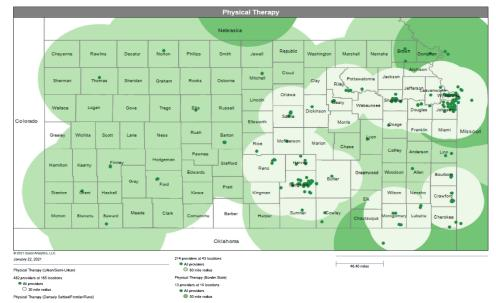
**Quarterly Unique Provider Count** 

	3Q 2020 4Q 2020	
Aetna Better Health	517	582
Sunflower Health Plan	699	736
UnitedHealthCare	625	651

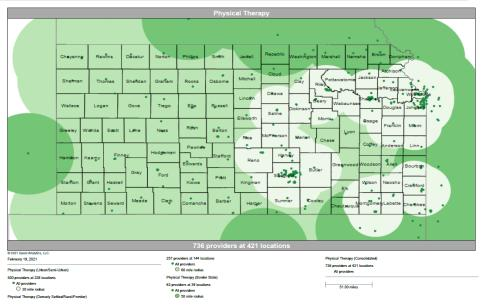


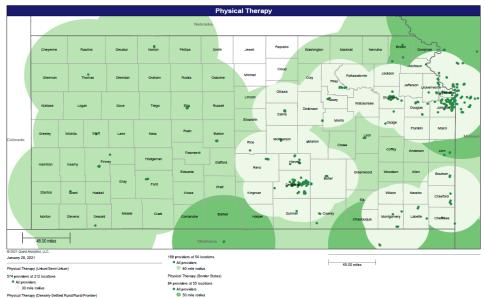


#### Aetna Better Health



#### **Sunflower Health Plan**







**KanCare Managed Care Organization** Network Access as of January 1, 2021

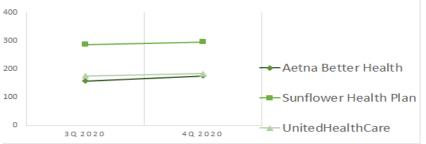
# **Ancilary Services**

## **Occupational Therapy**

**Quarterly Unique Provider Count** 

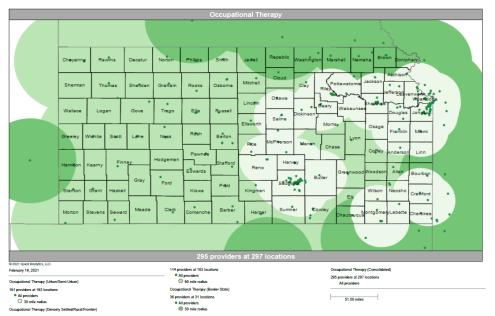
	3Q 2020 4Q 2020	
Aetna Better Health	157	175
Sunflower Health Plan	287	295
UnitedHealthCare	175	183





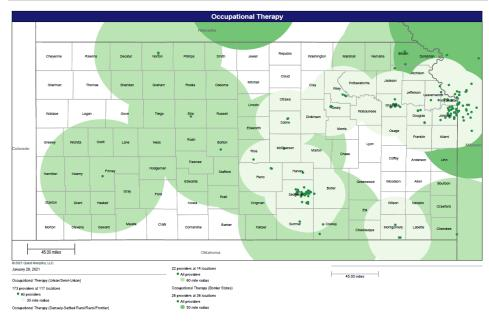
#### Occupational Therapy Nebraska Norton Republic Jewell Cheyenne Rawl Decatur Phillips Smith Cloud Mitchel Sherman Thoma Sheridar Graham Rooks Osborne Clay Ottawa Geary 10/-E Wallace Logan Gove Trego Russel Same Colorado Ellew Morris Osage Miami Rush Lane Greeley Wichita Scott Ness Barto Ly . Mc Rhers Rice Chase ٠ Linn 🖕 Pawn Harvey Kearn Reno Edwards Butle 3.00 Gray Ford Pratt Stanto Gran ... Kingman Elk Sumner Meade Clark Cowley Barber ...... Mortor Stevens Harper . Sewar Labette Cheroke Oklahoma 28 providers at 17 locations All providers 60 mile radius January 22, 2021 46.40 miles Occupational Therapy (Urban/Semi-Urban) 149 providers at 94 locations All providers 30 mile radius Occupational Therapy (Border State) 9 providers at 4 locations All providers 50 mile radius

#### **Sunflower Health Plan**



#### UnitedHealthcare

ocupational Therapy (Densely Settled/Fronti



## **Aetna Better Health**

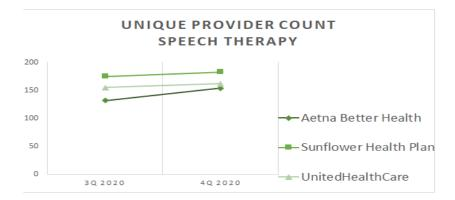


KanCare Managed Care Organization Network Access as of January 1, 2021

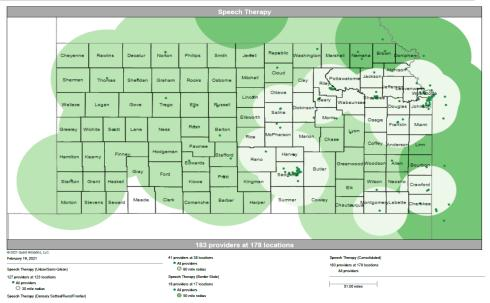
# **Ancillary Services**

#### Speech Therapy Quarterly Unique Provider Count

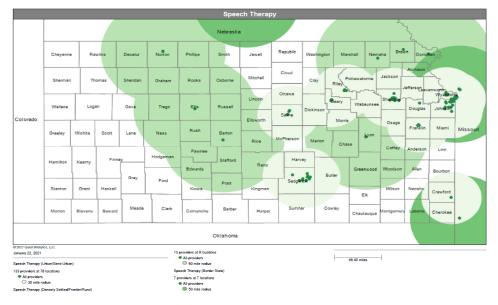
• •		
	3Q 2020 4	Q 2020
Aetna Better Health	132	154
Sunflower Health Plan	175	183
UnitedHealthCare	155	162

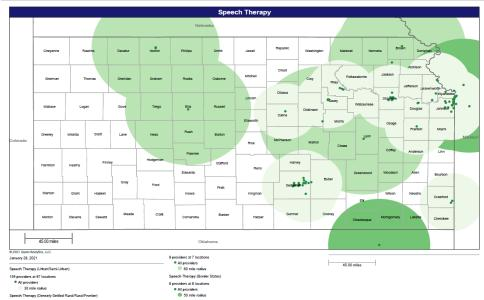


#### **Sunflower Health Plan**



#### Aetna Better Health







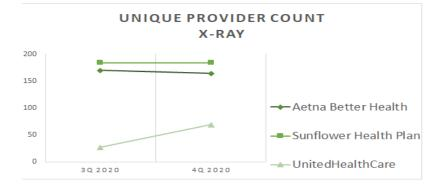
# **Ancillary Services**

#### X-Ray

**Quarterly Unique Provider Count** 

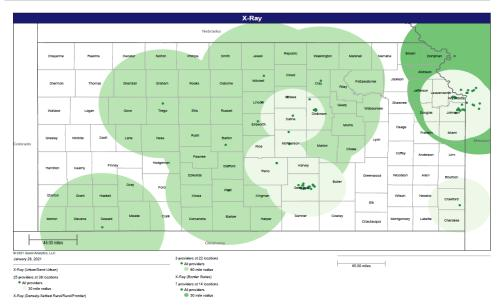
**Sunflower Health Plan** 

	3Q 2020 4Q 2020	
Aetna Better Health	170	164
Sunflower Health Plan	184	184
UnitedHealthCare	27	69

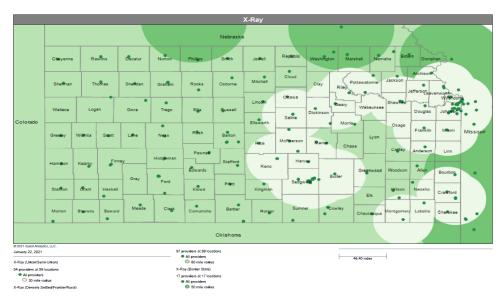


#### Rawlins Chevenn . Thomas Mitche Graham Shefma Shefida Rooks Osborn Ottawa • Trego Lincoln Gove Elijs Wallace Russel Logan Saline Ellsworth Resh Barton Mem Saott Løhe Ness /idhi Rice Marine Pawn odgema Harve F eargy Rend Butler Ford Gra edgw Pratt Kingma Kiowa Staffo đa Meade Sumner Clark Barber Morto Harpe 109 providers at 107 locations • All providers © 60 mile radius February 19, 2021 X-Ray (Consolidated 184 providers at 192 locations All providers X-Ray (Urban/Semi-Urban) 51 providers at 54 locations • All providers O 30 mile radius X-Ray (Border State) 51.00 miles X-Ray (Densely SettlediRural/Frontier)

#### UnitedHealthcare



#### Aetna Better Health





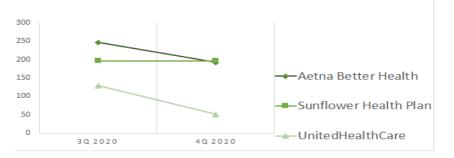
# **Ancillary Services**

### **Laboratory Services**

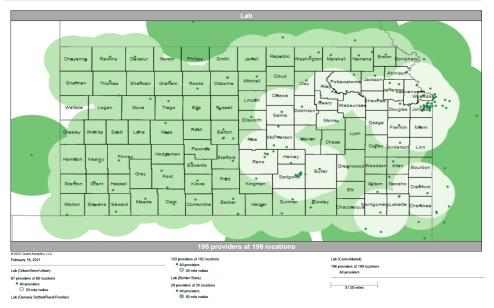
**Quarterly Unique Provider Count** 

	3Q 2020 4Q 2020	
Aetna Better Health	246	192
Sunflower Health Plan	196	196
UnitedHealthCare	129	51

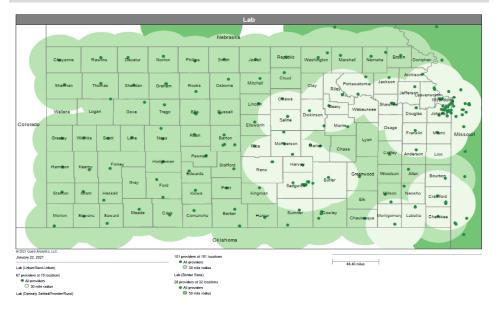
#### UNIQUE PROVIDER COUNT LABORATORY

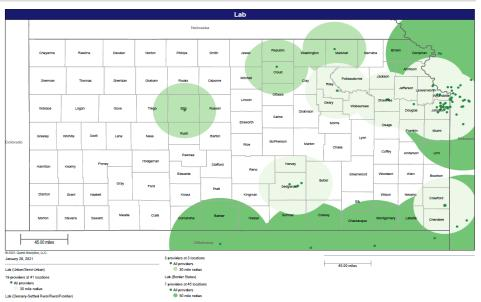


#### **Sunflower Health Plan**



#### **Aetna Better Health**





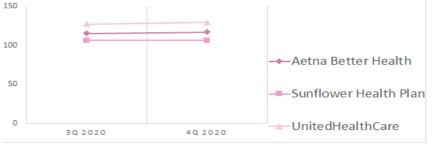


## **HCBS Adult Day Care**

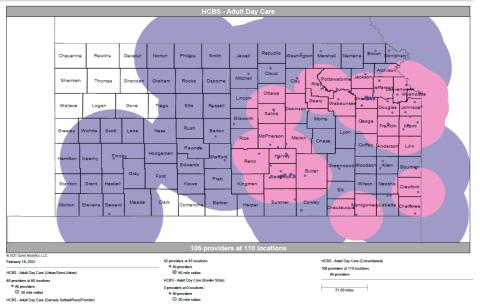
#### **Quarterly Unique Provider Count**

	3Q 2020 4Q 2020	
Aetna Better Health	115	117
Sunflower Health Plan	106	106
UnitedHealthCare	127	129





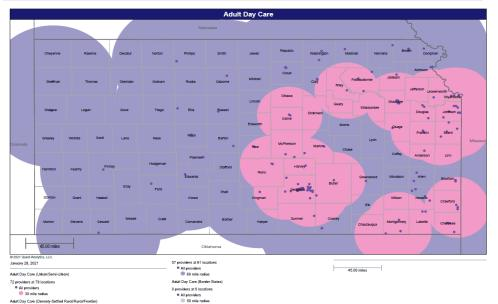
#### **Sunflower Health Plan**



#### Adult Day Car Nebraska Rawlin Sherm Ottaw Saline Missour Rice Linn Harvey Rep Edwards Bou But Sedgwick Ford Pratt Stanto Gran Crawford Oklahoma 54 providers at 59 locations All providers 60 mile radius January 22, 2021 Adult Day Care (Urban/Semi-Urban) 63 providers at 65 locations All providers 30 mile radius 46.40 miles

Askult Day Care (Densely Settled/Frontier/Rural

## UnitedHealthcare



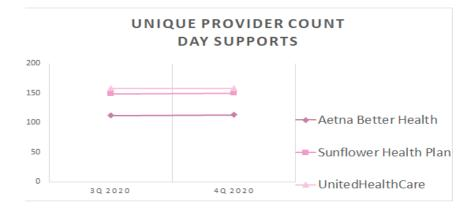
#### **Aetna Better Health**



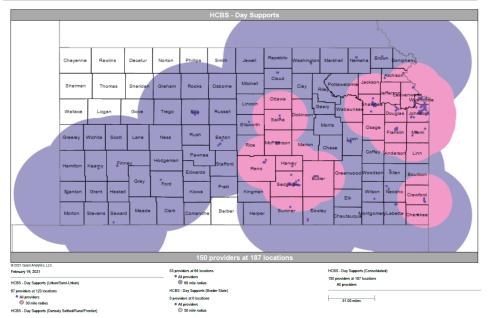
#### **HCBS Day Supports**

#### **Quarterly Unique Provider Count**

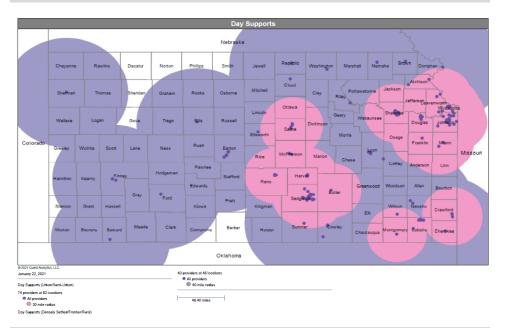
	3Q 2020 4Q 2020	
Aetna Better Health	112	113
Sunflower Health Plan	149	150
UnitedHealthCare	158	158

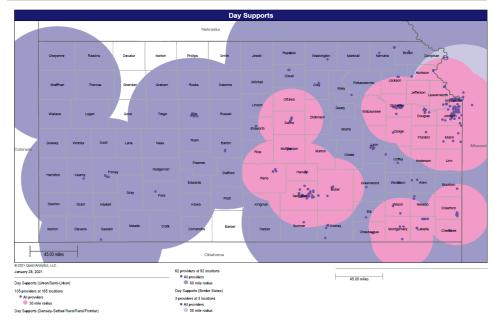


#### **Sunflower Health Plan**



#### **Aetna Better Health**







KanCare Managed Care Organization Network

Access as of January 1, 2021

## **Description of Provider Types and Specialties**

Provider Type/Specialty	Description
Primary Care Provider (PCP)	<ul> <li>All KanCare members will select or be assigned to a PCP. The KanCare MCOs contract with PCPs to provide, to their members, primary care services including:         <ul> <li>Basic diagnosis and treatment of common illnesses and medical conditions</li> <li>Counseling and education on safe health behaviors, self-care skills, treatment options, and preventive services</li> <li>Referrals to specialists for treatment and management of more complex conditions</li> </ul> </li> <li>Family practitioners, general practitioners, internists, pediatricians, OB/GYNs, and other types of providers contracted to fulfill this purpose, may function as PCPs. In addition, physician assistants and nurse practitioners supporting the types of physicians listed above may</li> </ul>
	function as PCPs. The access standard for urban and semi-urban counties is that a PCP be available within 20 miles of the member's residence. For rural and frontier counties, a PCP should be available within 30 miles of the member's residence.
Allergy	Allergists are doctors who specialize in diagnosis, treatment and management of allergies, asthma and immunologic disorders. The KanCare MCOs contract with allergists to provide these services to their members. The access standard for urban and semi-urban counties is that an allergist be available within 25 miles of the member's residence. For rural and frontier counties, an allergist should be available within 100 miles of the member's residence.
Cardiology	Cardiologists are doctors who specialize in diagnosing and treating diseases or conditions of the heart and blood vessels—the cardiovascular system. The KanCare MCOs contract with cardiologists and cardiovascular surgeons to provide these services to their members. The access standard for urban and semi-urban counties is that a cardiologist be available within 25 miles of the member's residence. For rural and frontier counties, a cardiologist should be available within 100 miles of the member's residence.
Dermatology	Dermatologists are doctors who specialize in diagnosis, treatment, and prevention of skin diseases or skin cancers. The KanCare MCOs contract with dermatologists to provide these services to their members. The access standard for urban and semi-urban counties is that a dermatologist be available within 25 miles of the member's residence. For rural and frontier counties, a dermatologist should be available within 100 miles of the member's residence.
Internal Medicine	Physicians specializing in internal medicine, internists, deal with the prevention, diagnosis, and treatment of adult diseases. The access standard for urban and semi-urban counties is that an internist be available within 25 miles of the member's residence. For rural and frontier counties, an internist should be available within 100 miles of the member's residence.
Gastroenterology	Gastroenterologists are doctors who specialize in diseases of the digestive tract. The KanCare MCOs contract with gastroenterologists to provide these services to their members. The access standard for urban and semi-urban counties is that a gastroenterologist be available within 25 miles of the member's residence. For rural and frontier counties, a gastroenterologist should be available within 100 miles of the member's residence.
General Surgery	A general surgeon is a physician who has been educated and trained in the diagnosis and preoperative, operative, and postoperative management of patient care. The KanCare MCOs contract with general surgeons to provide these services to their members. The access standard for urban and semi-urban counties is that a general surgeon be available within 25 miles of the member's residence. For rural and frontier counties, a general surgeon should be available within 100 miles of the member's residence.
Hematology/Oncology	Hematologists are doctors who specialize in diagnosis, treatment, and management of blood disorders. The KanCare MCOs contract with hematologists to provide these services to their members. The access standard for urban and semi-urban counties is that a hematologist be available within 25 miles of the member's residence. For rural and frontier counties, a hematologist should be available within 100 miles of the member's residence.

#### KanCare Managed Care Organization Network Access as of January 1, 2021



Neonatology	Neonatologists are doctors who specialize in the treatment of newborn infants—especially premature and ill infants. The KanCare MCOs contract with neonatologists to provide these services to their members. The access standard for urban and semi-urban counties is that a neonatologist be available within 25 miles of the member's residence. For rural and frontier counties, a neonatologist should be available within 100 miles of the member's residence.
Nephrology	Nephrologists are doctors who specialize in diagnosis and management of kidney diseases. The KanCare MCOs contract with nephrologists to provide these services to their members. The access standard for urban and semi-urban counties is that a nephrologist be available within 25 miles of the member's residence. For rural and frontier counties, a nephrologist should be available within 100 miles of the member's residence.
Neurology	Neurologists are doctors who specialize in diagnosis and treatment of disorders of the nervous system. The KanCare MCOs contract with neurologists to provide these services to their members. The access standard for urban and semi-urban counties is that a neurologist be available within 25 miles of the member's residence. For rural and frontier counties, a neurologist should be available within 100 miles of the member's residence.
Neurosurgery	Neurosurgeons are doctors who specialize in brain and spinal surgery. The KanCare MCOs contract with neurosurgeons to provide these services to their members. The access standard for urban and semi-urban counties is that a neurosurgeon be available within 25 miles of the member's residence. For rural and frontier counties, a neurosurgeon should be available within 100 miles of the member's residence.
OB/GYN	An obstetrician/gynecologist (OB/GYN) is a physician who both delivers babies and treats diseases of the female reproductive organs. The KanCare MCOs contract with OB/GYNs, including specialists in maternal fetal medicine and certified nurse midwives, to provide these services to their members. The access standard for urban and semi-urban counties is that an OB/GYN be available within 15 miles of the member's residence. For rural and frontier counties, an OB/GYN should be available within 60 miles of the member's residence.
Ophthalmology	An ophthalmologist is a physician specializing in medical and surgical eye problems. Since ophthalmologists perform operations on eyes, they are both surgical and medical specialists. The KanCare MCOs contract with ophthalmologists to provide these services to their members. The access standard for urban and semi-urban counties is that an ophthalmologist be available within 25 miles of the member's residence. For rural and frontier counties, an ophthalmologist should be available within 100 miles of the member's residence.
Orthopedics	Orthopedists are doctors who specialize in disorders of the bones, ligaments, tendons and joints. The KanCare MCOs contract with orthopedists to provide these services to their members. The access standard for urban and semi-urban counties is that an orthopedist be available within 25 miles of the member's residence. For rural and frontier counties, an orthopedist should be available within 100 miles of the member's residence.
Otolaryngology	An otolaryngologist is a physician who specializes in the diagnosis and treatment of disorders of the head and neck. This specialty is more commonly known as ENT (ear, nose, and throat). The access standard for urban and semi-urban counties is that an otolaryngologist be available within 25 miles of the member's residence. For rural and frontier counties, an otolaryngologist should be available within 100 miles of the member's residence.
Physical Medicine/Rehab	Physical medicine and rehabilitation is an area of medicine that strives to restore and enhance function and quality of life to those with physical impairments or disabilities. A physician in this field, a physiatrist, specializes in restoring function to people with injuries to the muscles, bones, tissues, and nervous system (such as stroke patients). The access standard for urban and semi-urban counties is that a physiatrist be available within 25 miles of the member's residence. For rural and frontier counties, a physiatrist should be available within 100 miles of the member's residence.
Plastic & Reconstructive Surgery	A plastic surgeon specializes in the correction or restoration of form and function. Although cosmetic surgery is the most well-known type of plastic surgery, most plastic surgery is not cosmetic. Plastic surgeons deal with reconstructive surgery as well as the treatment of burns. The access standard for urban and semi-urban counties is that a plastic surgeon be available within 25 miles of the member's residence. For rural and frontier counties, a plastic surgeon should be available within 100 miles of the member's residence.

#### KanCare Managed Care Organization Network Access as of January 1, 2021



Podiatry	A podiatrist is a physician who specializes in the diagnosis and treatment of disorders of the foot, ankle, and lower extremities. The access standard for urban and semi-urban counties is that a podiatrist be available within 25 miles of the member's residence. For rural and frontier counties, a podiatrist should be available within 100 miles of the member's residence.
Psychiatrist	A psychiatrist is a physician who specializes in the prevention, diagnosis, and treatment of mental, addictive, and emotional disorders. The KanCare MCOs contract with psychiatrists to provide these services to their members. The access standard for urban and semi- urban counties is that a psychiatrist be available within 15 miles of the member's residence. For rural and frontier counties, a psychiatrist should be available within 60 miles of the member's residence.
Pulmonary Disease	A pulmonologist is a physician who diagnoses and treats diseases and conditions of the lungs and chest. Pulmonology often involves managing patients who need life support and mechanical ventilation. The access standard for urban and semi-urban counties is that a pulmonologist be available within 25 miles of the member's residence. For rural and frontier counties, a pulmonologist should be available within 100 miles of the member's residence.
Urology	Urology focuses on the urinary tract in males and females, and on the reproductive system in males. Urologists diagnose, treat, and manage patients with urological disorders. The organs covered by urology include the kidneys, ureters, urethra, urinary bladder, adrenal gland and the male reproductive organs. The access standard for urban and semi-urban counties is that a urologist be available within 25 miles of the member's residence. For rural and frontier counties, a urologist should be available within 100 miles of the member's residence.
Hospital	Hospitals are healthcare institutions that provide patient treatment by specialized staff and equipment. Hospitals most commonly provide overnight stays for people with serious or life threatening health problems, emergency care, and surgical care. The KanCare MCOs contract with hospitals to provide these services to their members. The access standard for both urban and rural counties is that a hospital be available within 30 miles of the member's residence.
Optometry	An optometrist is a health care professional who is licensed to provide primary eye care services. The KanCare MCOs contract with optometrists to provide these services to their members. The access standard for both urban and rural counties is that an optometrist be available within 30 minutes transport time of the member's residence. The plans have used 30 miles as a proxy for 30 minutes transport time.
Dental Primary Care	Dental primary care includes dental procedures or protocols that attempt to preserve oral hard tissues (teeth) and soft tissues (gums) in good health. Common examples of services include checkups, cleanings, fluoride treatment and sealants. The KanCare MCOs contract with dental providers, including general dentistry practitioners and pediatric dentists, to provide primary dental care services to their members. The access standard for urban and semi-urban counties is that dental primary care be available within 20 miles of the member's residence. For rural and frontier counties, dental primary care should be available within 30 miles of the member's residence.
Retail Pharmacy	Retail pharmacists are medical professionals who prepare and sell prescription drugs as directed by physicians. Pharmacists use their knowledge and training to counsel customers on the appropriate dosages as well as provide instructions concerning the safety of combining certain medications. The KanCare MCOs contract with retail pharmacies to provide these services to their members. The access standard for urban and semi-urban counties is that a retail pharmacy be available within 10 miles of the member's residence. For rural and frontier counties, a retail pharmacy should be available within 30 miles of the member's residence.
Behavioral Health	Behavioral healthcare refers to a continuum of services for individuals at risk of, or suffering from, mental, behavioral, or addictive disorders. The KanCare MCOs contract with behavioral health providers, including mental health and substance use disorder providers, to offer these services to their members. The access standard for urban and semi-urban counties is that behavioral health services be available within 30 miles of the member's residence. For densely-settled rural counties, behavioral health services should be available within 45 miles of the member's residence. For rural and frontier counties, behavioral health services should be available within 60 miles of the member's residence. The KanCare MCOs were instructed to exclude Community Mental Health Centers (CMHCs), Psychiatric Residential Treatment Facilities (PRTFs), and Regional Alcohol and Drug Assessment Centers (RADACs) when creating these maps, as all of these providers must be in network for all plans due to the nature of service they provide.