

## **GEO-ACCESS MAPS**

### For 4th Quarter, 2021

The following Geo-Access maps are generated by the KanCare Managed Care Organizations (MCOs) each quarter and illustrate the geographical coverage of providers throughout the state for specific provider types. The format for the maps has been updated to reflect changes with KanCare 2.0 and in accordance with the Medicaid and CHIP Managed Care Final Rule.

The Geographic Mapping Reports allow KDHE to evaluate the growth of the network, identify gaps in coverage, monitor MCO compliance with the KanCare Network Adequacy Standards, and provide constructive feedback to the MCOs.

The provider categories included in the maps are listed below:

- Adult Primary Care Providers (PCPs)
- Pediatric Primary Care Providers (PCPs)
- OB/GYN
- Adult Behavioral Health (non-waiver)

- Pediatric Behavioral Health (non-waiver)
- Adult Specialists
- Pediatric Specialists
- Hospital

- Pharmacy
- Dental and Vision
- Ancillary Services
- HCBS (fixed-site)

Each map identifies the specialty and—where applicable—population for the service identified. Only providers contracted for the specified service are shown, including providers in border states. Provider service locations are identified on each map as a small dot and colored circles are used to represent the radius in miles from each provider service location (for the identified urban-rural classification). The size of each circle corresponds to distance requirements identified in the network standards.

For each map, a count will display the number of unique providers and locations. In some instances, many providers practice in a single location. Providers may also have multiple practice locations.

The index below identifies the classification indicators used in the maps. For all maps, the following scale is used.







## KanCare Managed Care Organization Mapped Provider Count Report Aetna Better Health

			URBAN & SEI	MI-URBAN	RURAL & FRONTIER	
Provider Specialty Type	# Unique Providers	# Unique Locations	Percent of Members within Access Standard	Mean Distance from Member to Provider Type	Percent of Members within Access Standard	Mean Distance from Member to Provider Type
Primary Care Physicians			20 MILES / 40 MINUTES 30 MILES / 45 MINUTES			
Adult Primary Care Providers	2421	754	100.0%	1.5	100.0%	4.2
Pediatric Primary Care Providers	3029	792	100.0%	1.6	100.0%	4.1
OB/GYN			15 MILES / 30	O MINUTES	60 MILES / 9	0 MINUTES
OB/GYN	489	245	99.9%	3.2	100.0%	14.0
Behavioral Health			30 MILES / 60	O MINUTES	60 IVIILES / S	U IVIINU I ES
Adult Behavioral Health	3283	974	100.0%	1.4	100.0%	5.7
Pediatric Behavioral Health	3855	993	100.0%	1.6	100.0%	5.7
Specialist						
ADULT SPECIALIST			30 MILES / 60 MINUTES		90 MILES / 135 MINUTES	
Allergy	39	50	97.1%	8.2	100.0%	41.0
Cardiology	496	287	100.0%	2.9	100.0%	16.4
Dermatology	57	115	100.0%	5.4	100.0%	20.5
Gastroenterology	143	112	100.0%	7.5	99.5%	44.4
General Surgery	457	350	100.0%	3.1	100.0%	7.9
Hematology/Oncology	245	181	100.0%	4.5	100.0%	23.6
Nephrology	130	130	100.0%	5.2	100.0%	25.8
Neurology	349	212	100.0%	4.0	100.0%	17.6
Ophthalmology	115	100	100.0%	6.2	100.0%	25.0
Orthopedics	301	246	100.0%	3.3	100.0%	11.2
Otolaryngology	127	94	100.0%	5.8	100.0%	27.1
Physical Medicine/Rehab	84	85	100.0%	6.8	90.8%	52.3
Plastic and Reconstructive Surgery	52	79	96.7%	9.8	92.4%	56.2
Podiatry	63	78	100.0%	6.6	100.0%	22.0
Psychiatrist	499	368	100.0%	2.4	100.0%	8.5
NOTE: The standard for this specialty differs from	other specialties in	this group.	15 MILES / 30 N	MINUTES 1	60 MILES / 90 MINUTES ↑	
Pulmonary Disease	208	144	100.0%	5.6	100.0%	27.1
Urology	114	81	100.0%	6.2	99.8%	25.0
PEDIATRIC SPECIALIST			30 MILES / 60	O MINUTES	90 MILES / 1	35 MINUTES

Allergy	39	50	97.7%	8.0	100.0%	45.0	
Cardiology	496	287	100.0%	3.2	100.0%	15.8	
Dermatology	57	115	100.0%	5.5	100.0%	19.9	
Gastroenterology	143	112	100.0%	7.3	99.4%	49.4	
General Surgery	457	350	100.0%	3.4	100.0%	7.7	
Hematology/Oncology	245	181	100.0%	4.8	100.0%	22.2	
Neonatology	56	23	94.5%	15.3	66.8%	97.3	
Nephrology	131	130	100.0%	5.4	100.0%	28.4	
Neurology	349	212	100.0%	4.3	100.0%	19.2	
Ophthalmology	115	100	100.0%	5.8	100.0%	27.1	
Orthopedics	301	246	100.0%	3.5	100.0%	11.2	
Otolaryngology	127	94	100.0%	5.9	100.0%	30.2	
Physical Medicine/Rehab	84	85	100.0%	6.5	85.2%	62.8	
Plastic and Reconstructive Surgery	52	79	97.3%	9.2	87.1%	65.9	
Podiatry	63	78	100.0%	6.6	100.0%	23.0	
Psychiatrist	497	366	100.0%	2.7	100.0%	8.4	
NOTE: The standard for this specialty differs from or	ther specialties in t	his group.	15 MILES / 30 I	MINUTES 🛧	60 MILES / 90	MINUTES 🔨	
Pulmonary Disease	208	144	100.0%	5.6	100.0%	29.8	
Urology	114	81	100.0%	6.4	99.7%	24.1	
-lospital			30 MILES / 60	O MINUTES	60 MILES / 90 MINUTES		
Hospital	142	146	100.0%	4.6	100.0%	7.5	
Pharmacy			10 MILES / 20	O MINUTES	30 MILES / 4	5 MINUTES	
Pharmacy	679	675	99.8%	1.6	100.0%	4.1	
/ision			30 MILES / 60	O MINUTES	60 MILES / 9	O MINUTES	
Optometry	402	300	100.0%	2.0	100.0%	8.5	
Dental			20 MILES / 40	O MINUTES	30 MILES /4	5 MINUTES	
Adult Dental Primary Care	319	225	100.0%	2.6	97.9%	9.3	
Pediatric Dental Primary Care	375	253	100.0%	2.5	97.7%	9.0	



## KanCare Managed Care Organization Mapped Provider Count Report Aetna Better Health

			URBAN & SEI	MI-URBAN	RURAL &	FRONTIER	
Provider Specialty Type	# Unique Providers	# Unique Locations	Percent of Members within Access Standard	Mean Distance from Member to Provider Type	Percent of Members within Access Standard	Mean Distance from Member to Provider Type	
Ancillary Services			30 MILES / 60		60 MILES / S	60 MILES / 90 MINUTES	
Physical Therapy	628	214	100.0%	3.3	100.0%	14.5	
Occupational Therapy	213	109	100.0%	4.3	92.7%	31.6	
Speech Therapy	214	112	97.5%	6.7	92.7%	36.9	
X-Ray	159	165	100.0%	4.3	100.0%	7.4	
Lab	185	194	100.0%	4.4	100.0%	7.1	
NOTE: The standard for this specialty diff	ers from other specialties i	n this group.			30 MILES / 60 MINUTES 夰		
			URBAN & SEI	MI-URBAN	RURAL &	FRONTIER	
			30 MILES / 60	MINUTES	60 MILES / 1	00 MINUTES	
Provider Specialty Type	# Unique Providers	# Unique Locations	Percent of Members within Access Standard	Mean Distance from Member to Specialist	Percent of Members within Access Standard	Mean Distance from Member to Specialist	
Adult Day Care DT EE /DC 410	/DC CE101 9 CE10	22					

					-	
Provider Specialty Type	# Unique Providers	# Unique Locations	Percent of Members within Access Standard	Mean Distance from Member to Specialist	Percent of Members within Access Standard	Mean Distance from Member to Specialist
Adult Day Care PT 55/PS 410/PC S5101 & S5102						
FE Waiver Providers	129	136	100.0%	4.5	100.0%	13.5
Day Supports PT 55/PS 520/PC T2021						
IDD Waiver Providers	123	139	100.0%	3.5	100.0%	17.0



#### KanCare Managed Care Organization Mapped Provider Count Report Sunflower State Health Plan

			URBAN & SEI	MI-URBAN	RURAL & FRONTIER	
Provider Specialty Type	# Unique	# Unique Locations	Percent of Members	Mean Distance from	Percent of Members	Mean Distance from
	Providers		within Access Standard	Member to Provider	within Access Standard	Member to Provider
			_	Tvpe		Tvpe
Primary Care Physicians			20 MILES / 40		30 MILES / 4	
Adult Primary Care Providers	3,087	964	100.0%	1.5	100.0%	3.4
Pediatric Primary Care Providers	3,931	1,012	100.0%	1.5	100.0%	3.6
OB/GYN			15 MILES / 30	MINUTES	60 MILES / 9	00 MINUTES
OB/GYN	405	180	99.9%	3.3	97.6%	17.5
Behavioral Health			30 MILES / 60	MINUTES	60 MILES / 9	00 MINUTES
Adult Behavioral Health	3,398	1,101	100.0%	1.3	100.0%	5.5
Pediatric Behavioral Health	4,061	1,137	100.0%	1.4	100.0%	5.7
Specialist						
ADULT SPECIALIST			30 MILES / 60	MINUTES	90 MILES / 135 MINUTES	
Allergy	42	32	100.0%	15.7	100.0%	41.4
Cardiology	415	140	100.0%	4.7	100.0%	22.6
Dermatology	92	72	100.0%	8.6	99.9%	31.4
Gastroenterology	141	71	100.0%	7.3	95.2%	50.8
General Surgery	407	215	100.0%	3.6	100.0%	10.5
Hematology/Oncology	210	71	100.0%	5.7	99.8%	30.1
Nephrology	121	61	100.0%	7.6	100.0%	31.8
Neurology	310	127	100.0%	5.2	100.0%	29.5
Ophthalmology	157	183	100.0%	3.0	100.0%	17.6
Orthopedics	280	140	100.0%	3.9	100.0%	16.2
Otolaryngology	122	57	100.0%	6.5	100.0%	36.8
Physical Medicine/Rehab	65	54	100.0%	6.4	90.5%	54.7
Plastic and Reconstructive Surgery	52	34	90.3%	13.4	92.7%	62.0
Podiatry	58	52	97.0%	7.7	100.0%	32.2
Psychiatrist*	551	274	99.9%	2.4	100.0%	12.8
*NOTE: The standard for this specialty differs from other specialties in this group.		15 MILES / 30 MINUTES 60 MILES / 90 MINUT		00 MINUTES		
Pulmonary Disease	207	77	100.0%	5.9	100.0%	33.3
Urology	93	53	100.0%	7.7	99.8%	29.9

					00.044.70 / 4	
PEDIATRIC SPECIALIST			30 MILES / 60 MINUTES		90 MILES / 135 MINUTES	
Allergy	44	34	99.2%	12.4	100.0%	41.7
Cardiology	417	142	100.0%	4.8	100.0%	22.6
Dermatology	95	72	98.4%	8.2	99.9%	31.4
Gastroenterology	142	72	100.0%	7.2	93.4%	52.9
General Surgery	408	215	100.0%	3.8	100.0%	10.8
Hematology/Oncology	212	71	100.0%	5.8	99.7%	30.3
Neonatology	76	20	97.8%	13.5	70.8%	91.5
Nephrology	121	61	98.7%	7.4	100.0%	31.7
Neurology	312	127	100.0%	5.3	100.0%	30.1
Ophthalmology	157	183	100.0%	3.0	100.0%	18.8
Orthopedics	281	141	100.0%	4.0	100.0%	16.3
Otolaryngology	122	57	100.0%	6.5	100.0%	37.5
Physical Medicine/Rehab	65	54	100.0%	6.3	88.1%	57.8
Plastic and Reconstructive Surgery	52	34	90.1%	13.4	90.4%	65.5
Podiatry	60	52	97.0%	7.7	100.0%	32.7
Psychiatrist*	557	277	99.9%	2.5	100.0%	12.9
*NOTE: The standard for this specialty differs from o	other specialties in this grou	ıp.	15 MILES / 30 MINUTES 60 MILES			00 MINUTES
Pulmonary Disease	207	77	100.0%	5.9	100.0%	34.1
Urology	93	53	100.0%	8.0	99.7%	29.7
Hospital			30 MILES / 60	O MINUTES	60 MILES / 9	00 MINUTES
Hospital	290	333	100.0%	3.2	100.0%	5.4
Pharmacy		'	10 MILES / 20	MINUTES	30 MILES / 4	5 MINUTES
Pharmacy	619	619	99.9%	1.5	100.0%	4.0
Vision			30 MILES / 60	MINUTES	60 MILES / 9	00 MINUTES
Optometry	463	414	100.0%	1.8	100.0%	6.6
Dental			20 MILES / 40 MINUTES 30 MILES /45 MINUTES			5 MINUTES
Adult Dental Primary Care	297	255	100.0%	2.9	99.9%	7.7
Pediatric Dental Primary Care	274	205	100.0%	2.6	96.0%	13.5



#### KanCare Managed Care Organization Mapped Provider Count Report Sunflower State Health Plan

			URBAN & SEI	MI-URBAN	RURAL &	FRONTIER
Provider Specialty Type	# Unique	# Unique Locations	Percent of Members	Mean Distance from	Percent of Members	Mean Distance from
	Providers		within Access Standard	Member to Provider	within Access Standard	Member to Provider
				Type		Type
Ancillary Services			30 MILES / 60	O MINUTES	60 MILES / S	90 MINUTES
Physical Therapy	821	375	100.0%	2.6	100.0%	4.9
Occupational Therapy	347	260	100.0%	2.8	100.0%	8.3
Speech Therapy	289	152	100.0%	3.7	100.0%	22.5
X-Ray	192	206	100.0%	4.0	100.0%	8.2
Lab*	192	196	100.0%	4.6	100.0%	8.8
*NOTE: The standard for this specialty di	ffers from other specialties	in this group.			30 MILES / 6	50 MINUTES
		LIDRAN & CEL	MI LIDDANI	DLIDAL & EDONTIED		

			URBAN & SEI	MI-URBAN	RURAL & FRONTIER	
			30 MILES / 60 MINUTES		60 MILES / 100 MINUTES	
Provider Specialty Type # Unique # Unique Locations Providers			Percent of Members within Access Standard	Mean Distance from Member to Specialist	Percent of Members within Access Standard	Mean Distance from Member to Specialist
Adult Day Care PT 55/PS 410/PC S51	01 & S51	02				
FE Waiver Providers	173	182	100.0%	2.2	100.0%	10.3
Day Supports PT 55/PS 520/PC T202						
IDD Waiver Providers	173	273	100.0%	2.1	100.0%	9.5



## KanCare Managed Care Organization Mapped Provider Counts United HealthCare

			URBAN & SEI	MI-URBAN	RURAL & FRONTIER	
Provider Specialty Type	# Unique Providers	# Unique Locations	Percent of Members within Access Standard	Mean Distance from Member to Provider Type	Percent of Members within Access Standard	Mean Distance from Member to Provider Type
Primary Care Physicians			20 MILES / 40	20 MILES / 40 MINUTES 30 MILES / 45 M		
Adult Primary Care Providers	3638	1137	99.9%	0.9	100.0%	2.2
Pediatric Primary Care Providers	3878	1140	99.9%	1.0	100.0%	2.5
OB/GYN			15 MILES / 30	MINUTES	60 MILES / 9	00 MINUTES
OB/GYN	307	176	98.3%	2.6	97.6%	13.8
Behavioral Health			30 MILES / 60	MINUTES	60 IVIILES / S	U IVIINU I ES
Adult Behavioral Health	3368	1331	100.0%	0.9	100.0%	4.2
Pediatric Behavioral Health	3839	1374	100.0%	0.9	100.0%	4.2
Specialist						
ADULT SPECIALIST			30 MILES / 60 MINUTES		90 MILES / 135 MINUTES	
Allergy	45	40	97.1%	6.3	95.8%	35.6
Cardiology	359	176	99.9%	3.2	100.0%	13.5
Dermatology	57	64	94.3%	6.2	98.7%	24.1
Gastroenterology	118	77	99.6%	5.1	89.0%	38.2
General Surgery	321	223	100.0%	2.6	100.0%	8.2
Hematology/Oncology	217	91	99.9%	3.7	99.1%	18.1
Nephrology	73	45	97.2%	5.9	97.4%	31.9
Neurology	232	139	100.0%	3.4	100.0%	17.2
Ophthalmology	79	102	99.9%	2.8	100.0%	18.3
Orthopedics	234	153	100.0%	2.8	100.0%	9.9
Otolaryngology	94	88	99.9%	3.8	99.4%	21.0
Physical Medicine/Rehab	77	80	98.4%	5.3	93.9%	34.5
Plastic and Reconstructive Surgery	43	41	93.3%	7.9	84.2%	54.2
Podiatry	59	102	98.8%	4.2	100.0%	13.2
Psychiatrist	458	361	99.6%	1.7	100.0%	6.6
NOTE: The standard for this specialty differs from			15 MILES / 30 N		60 MILES / 90	
Pulmonary Disease	129	77	98.7%	4.4	99.9%	29.5
Urology	110	91	99.9%	3.8	99.7%	14.8

PEDIATRIC SPECIALIST			30 MILES / 60	MINUTES	90 MILES / 135 MINUTES	
Allergy	45	40	97.7%	6.1	94.5%	38.9
Cardiology	356	175	99.9%	3.2	100.0%	13.0
Dermatology	57	64	95.5%	5.8	98.8%	24.0
Gastroenterology	118	77	99.7%	4.9	83.2%	45.3
General Surgery	321	223	100.0%	2.7	100.0%	8.1
Hematology/Oncology	217	91	99.9%	3.7	99.4%	17.4
Neonatology	58	22	89.0%	11.4	55.1%	101.6
Nephrology	72	45	97.8%	5.6	97.7%	32.5
Neurology	232	139	100.0%	3.5	100.0%	18.7
Ophthalmology	134	138	99.9%	2.7	100.0%	19.2
Orthopedics	234	153	100.0%	3.0	100.0%	9.8
Otolaryngology	94	88	99.9%	3.9	99.5%	24.5
Physical Medicine/Rehab	77	80	98.8%	5.1	94.3%	35.2
Plastic and Reconstructive Surgery	43	41	94.9%	7.3	78.6%	60.7
Podiatry	59	102	99.1%	4.2	100.0%	12.7
Psychiatrist	458	361	99.6%	1.8	100.0%	6.7
NOTE: The standard for this specialty differs from o	ther specialties in th	is group.	15 MILES / 30 MINUTES 🌴		60 MILES / 90 MINUTES 🅂	
Pulmonary Disease	129	77	98.9%	4.3	99.9%	32.2
Urology	110	91	99.9%	3.8	99.8%	14.2
lospital			30 MILES / 60	MINUTES	60 MILES / 90	O MINUTES
Hospital	213	200	100.0%	2.8	100.0%	4.9
Pharmacy			10 MILES / 20	MINUTES	30 MILES / 45	<i>MINUTES</i>
Pharmacy	678	652	99.2%	1.2	100.0%	3.2
/ision			30 MILES / 60	MINUTES	60 MILES / 90	O MINUTES
Optometry	465	506	100.0%	1.3	100.0%	4.9
Dental			20 MILES / 40	MINUTES	30 MILES /45 MINUTES	
Adult Dental Primary Care	292	187	99.9%	2.2	92.7%	10.0
Pediatric Dental Primary Care	340	219	99.9%	2.1	96.6%	8.1



## KanCare Managed Care Organization Mapped Provider Counts United HealthCare

			URBAN & SE	MI-URBAN	RURAL & FRONTIER	
Provider Specialty Type	# Unique Providers	# Unique Locations	Percent of Members within Access Standard	Mean Distance from Member to Specialist	Percent of Members within Access Standard	Mean Distance from Member to Specialist
Ancillary Services			30 MILES / 60	O MINUTES	60 MILES / 9	00 MINUTES
Physical Therapy	787	444	100.0%	1.7	100.0%	4.1
Occupational Therapy	333	321	100.0%	2.0	100.0%	4.6
Speech Therapy	310	276	100.0%	2.2	100.0%	4.8
X-Ray	283	250	100.0%	2.5	100.0%	4.8
Lab	266	241	100.0%	2.6	99.9%	4.9
NOTE: The standard for this specialty differs fr	om other specialties in	n this group.			30 MILES / 60	MINUTES 1
			URBAN & SEI 30 MILES / 60		RURAL & FRONTIER 60 MILES / 100 MINUTES	
Provider Specialty Type	# Unique Providers	# Unique Locations	Percent of Members within Access Standard	Mean Distance from Member to Specialist	Percent of Members within Access Standard	Mean Distance from Member to Specialist
Adult Day Care PT 55/PS 410/PC S5101 & S5102						
FE Waiver Providers	162	178	100.0%	1.9	100.0%	9.1
Day Supports PT 55/PS 520/PC T2021		•				
IDD Waiver Providers	169	287	99.9%	1.7	100.0%	6.0



#### Hospitals

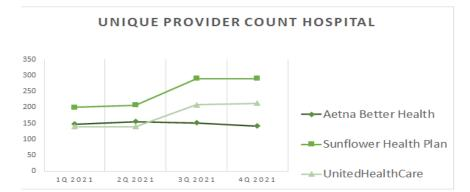
#### **Quarterly Unique Provider Count**

#### 1Q 2021 2Q 2021 3Q 2021 4Q 2021

 Aetna Better Health
 147
 155
 151
 142

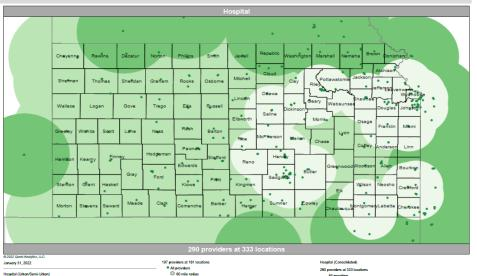
 Sunflower Health Plan
 200
 207
 290
 290

 UnitedHealthCare
 140
 140
 208
 213



#### **Sunflower Health Plan**

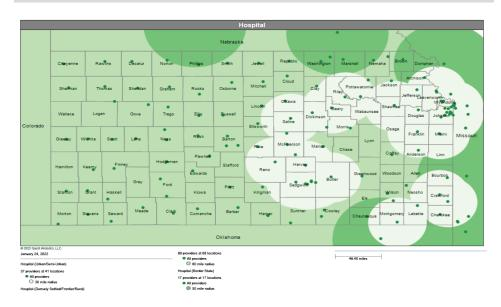
65 providers at 97 locations

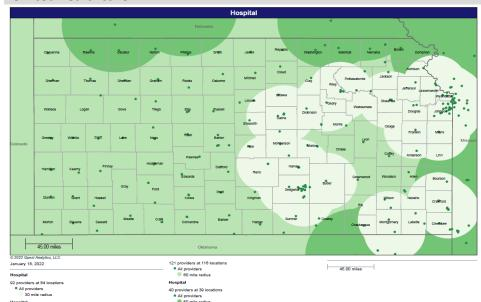


51.00 miles

Hospital (Border State)

#### **Aetna Better Health**





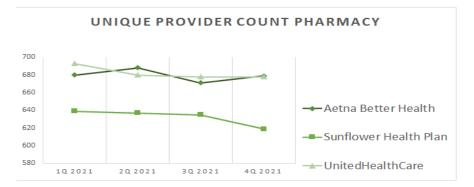
## KanCare Managed Care Organization Network Access As of January 1, 2022

#### **Retail Pharmacy**

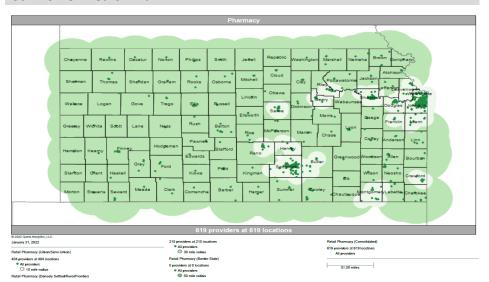
#### **Quarterly Unique Provider Count**

#### 1Q 2021 2Q 2021 3Q 2021 4Q 2021

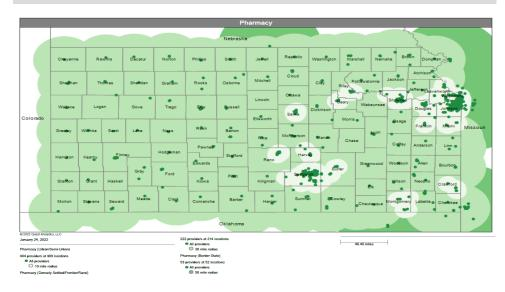
Aetna Better Health	680	688	671	679
<b>Sunflower Health Plan</b>	639	637	635	619
UnitedHealthCare	693	680	678	678

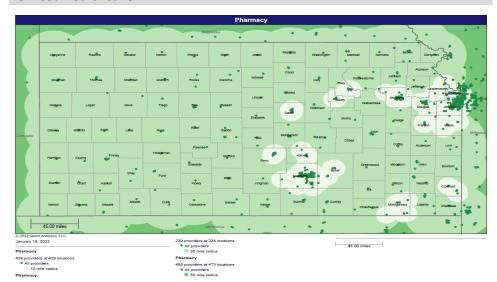


#### **Sunflower Health Plan**



#### **Aetna Better Health**





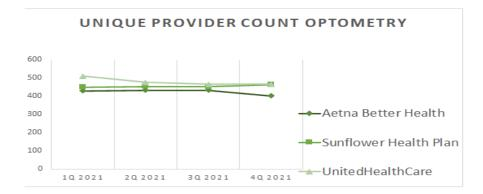


#### **Optometry**

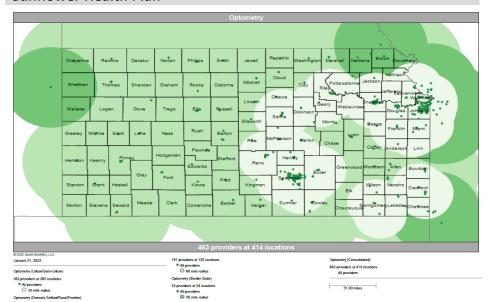
#### **Quarterly Unique Provider Count**

#### 1Q 2021 2Q 2021 3Q 2021 4Q 2021

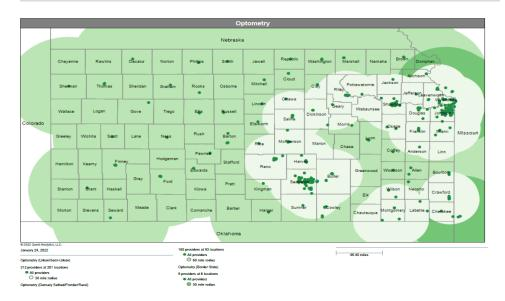
Aetna Better Health	430	432	433	402
<b>Sunflower Health Plan</b>	450	454	452	463
UnitedHealthCare	510	476	466	465

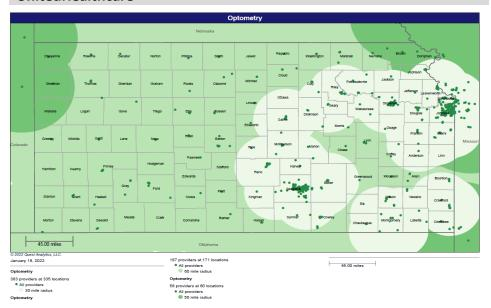


#### **Sunflower Health Plan**



#### **Aetna Better Health**







#### **Physical Therapy**

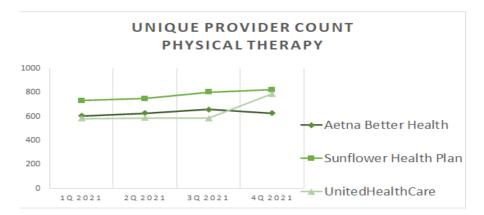
#### **Quarterly Unique Provider Count**

1Q 2021 2Q 2021 3Q 2021 4Q 2021

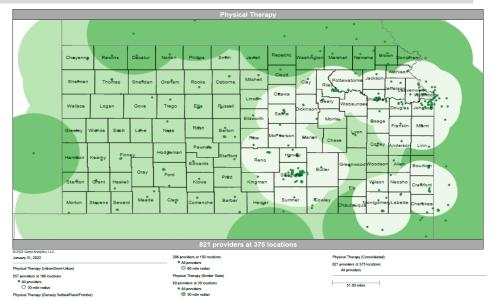
 Aetna Better Health
 605
 627
 658
 628

 Sunflower Health Plan
 732
 748
 803
 821

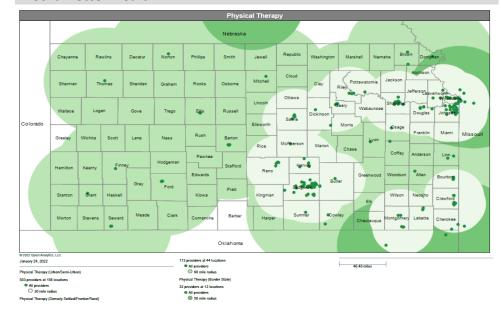
 UnitedHealthCare
 583
 588
 586
 787

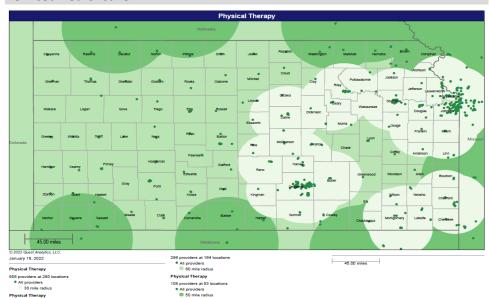


#### **Sunflower Health Plan**



#### **Aetna Better Health**





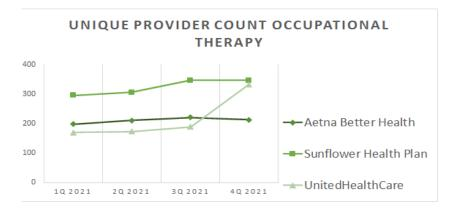


#### **Occupational Therapy**

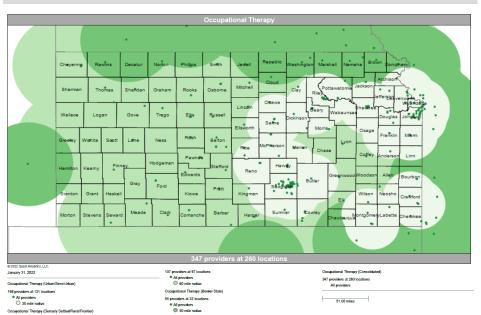
#### **Quarterly Unique Provider Count**

1Q 2021 2Q 2021 3Q 2021 4Q 2021

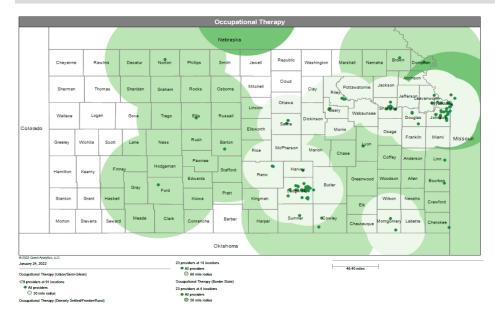
Aetna Better Health	198	210	221	213
<b>Sunflower Health Plan</b>	296	306	347	347
UnitedHealthCare	170	173	189	333

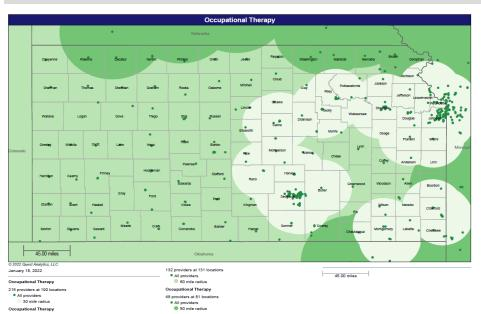


#### **Sunflower Health Plan**



#### **Aetna Better Health**





#### **Speech Therapy**

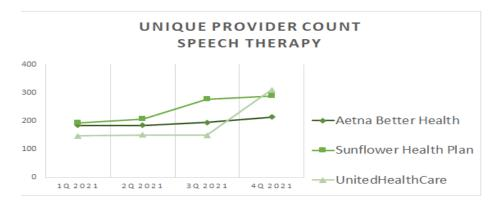
#### **Quarterly Unique Provider Count**

1Q 2021 2Q 2021 3Q 2021 4Q 2021

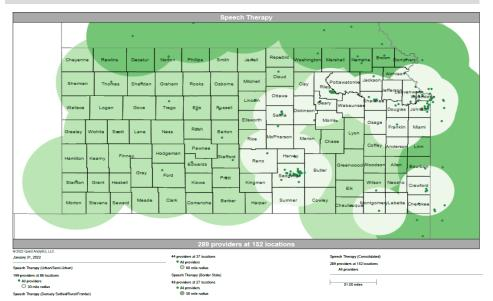
 Aetna Better Health
 184
 184
 195
 214

 Sunflower Health Plan
 193
 207
 277
 289

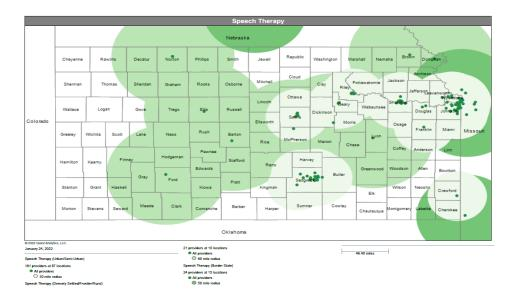
 UnitedHealthCare
 147
 150
 149
 310

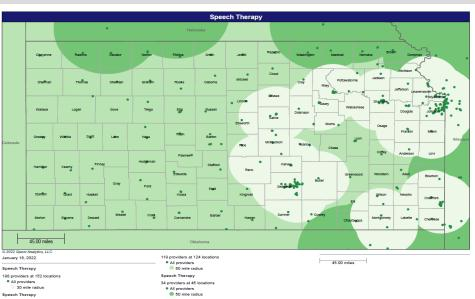


#### **Sunflower Health Plan**



#### **Aetna Better Health**







#### X-Ray

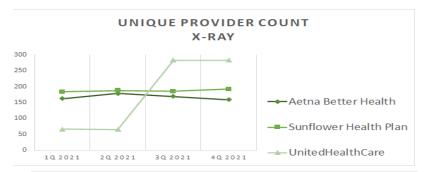
#### **Quarterly Unique Provider Count**

1Q 2021 2Q 2021 3Q 2021 4Q 2021

 Aetna Better Health
 162
 178
 169
 159

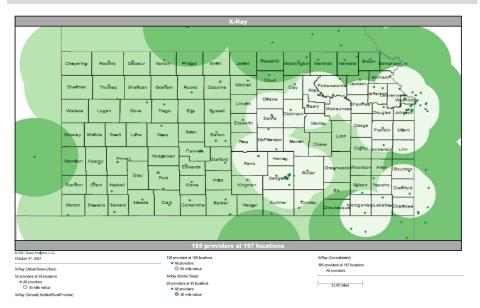
 Sunflower Health Plan
 183
 188
 185
 192

 UnitedHealthCare
 66
 65
 283
 \*
 283

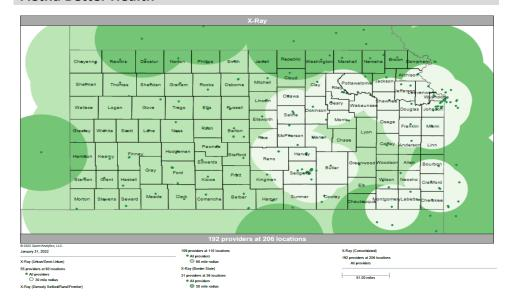


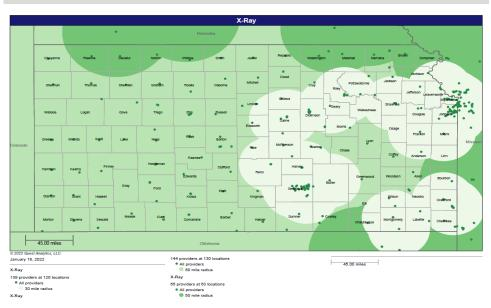
As of Q3 2021 UnitedHealthCare is reporting hospital and provider x-ray services among its state registered X-ray specialties.

#### **Sunflower Health Plan**



#### **Aetna Better Health**







#### **Laboratory Services**

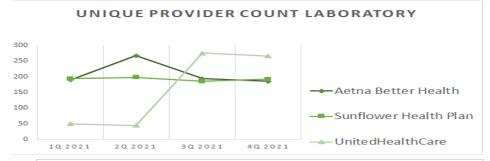
#### **Quarterly Unique Provider Count**

 1Q 2021
 2Q 2021
 3Q 2021
 4Q 2021

 Aetna Better Health
 189
 267
 194
 185

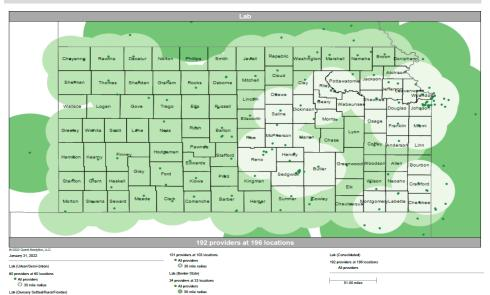
 Sunflower Health Plan
 194
 198
 185
 192

 UnitedHealthCare
 50
 45
 275
 \*
 266

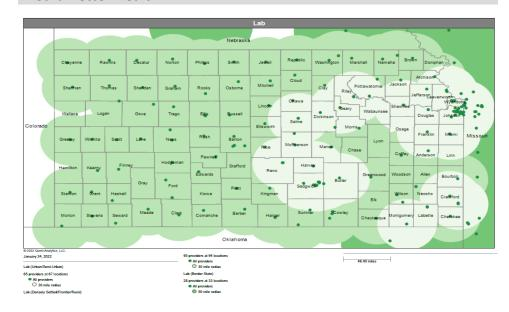


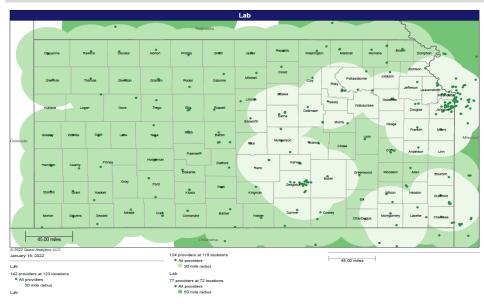
\* As of Q3 2021 UnitedHealthCare is reporting hospital and provider lab services among its state registered lab specialties.

#### **Sunflower Health Plan**



#### **Aetna Better Health**



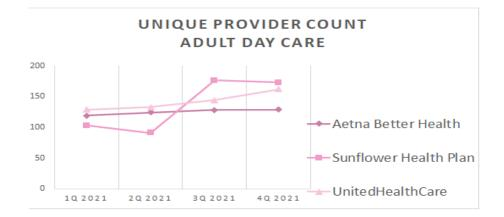




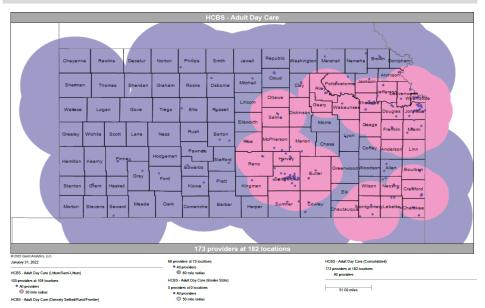
#### **HCBS Adult Day Care**

#### **Quarterly Unique Provider Count**

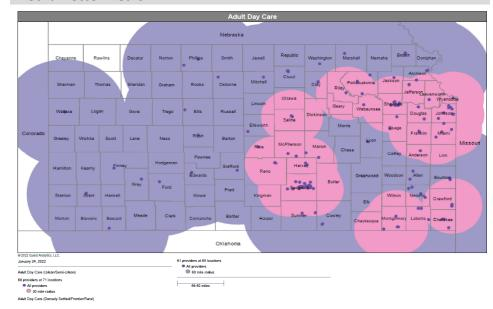
1Q 2021 2Q 2021 3Q 2021 4Q 2021 **Aetna Better Health** 119 124 128 129 **Sunflower Health Plan** 103 91 176 173 UnitedHealthCare 129 133 144 162

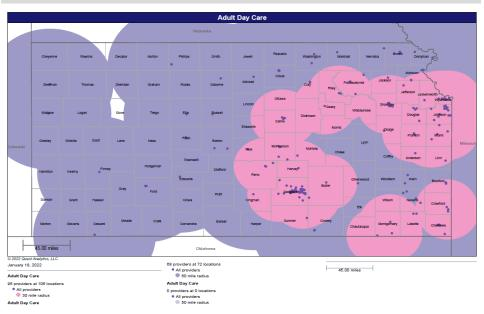


#### **Sunflower Health Plan**



#### **Aetna Better Health**







#### **HCBS Day Supports**

#### **Quarterly Unique Provider Count**

1Q 2021 2Q 2021 3Q 2021 4Q 2021 **Aetna Better Health** 119 119 120 123 **Sunflower Health Plan** 146 126 173 191 UnitedHealthCare

156

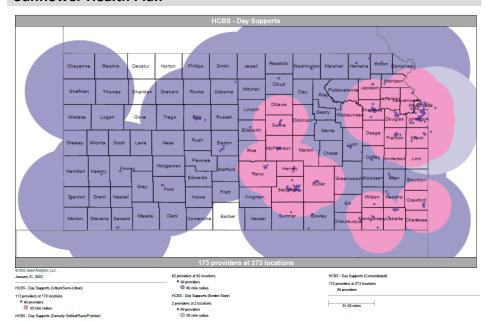
168

169

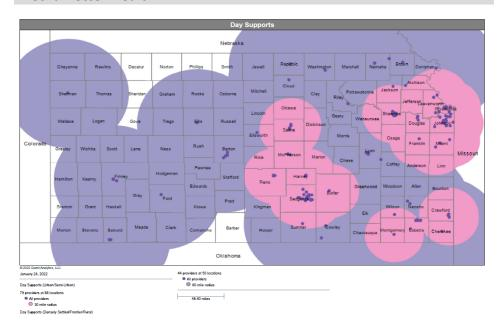
152

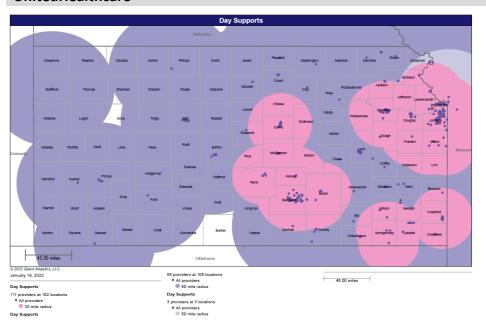
UNIQUE PROVIDER COUNT **DAY SUPPORTS** 250 200 150 Aetna Better Health 100 Sunflower Health Plan 50 0 -UnitedHealthCare 1Q 2021 2Q 2021 3Q 2021 4Q 2021

#### **Sunflower Health Plan**



#### **Aetna Better Health**







# KanCare Managed Care Organization Network Access As of January 1, 2022 Description of Provider Types and Specialties

Provider Type/Specialty	Description
Primary Care Provider (PCP)	<ul> <li>All KanCare members will select or be assigned to a PCP. The KanCare MCOs contract with PCPs to provide, to their members, primary care services including: <ul> <li>Basic diagnosis and treatment of common illnesses and medical conditions</li> <li>Counseling and education on safe health behaviors, self-care skills, treatment options, and preventive services</li> <li>Referrals to specialists for treatment and management of more complex conditions</li> </ul> </li> <li>Family practitioners, general practitioners, internists, pediatricians, OB/GYNs, and other types of providers contracted to fulfill this purpose, may function as PCPs. In addition, physician assistants and nurse practitioners supporting the types of physicians listed above may function as PCPs. The access standard for urban and semi-urban counties is that a PCP be available within 20 miles of the member's residence.</li> </ul>
Allergy	Allergists are doctors who specialize in diagnosis, treatment and management of allergies, asthma and immunologic disorders. The KanCare MCOs contract with allergists to provide these services to their members. The access standard for urban and semi-urban counties is that an allergist be available within 25 miles of the member's residence. For rural and frontier counties, an allergist should be available within 100 miles of the member's residence.
Cardiology	Cardiologists are doctors who specialize in diagnosing and treating diseases or conditions of the heart and blood vessels—the cardiovascular system. The KanCare MCOs contract with cardiologists and cardiovascular surgeons to provide these services to their members. The access standard for urban and semi-urban counties is that a cardiologist be available within 25 miles of the member's residence. For rural and frontier counties, a cardiologist should be available within 100 miles of the member's residence.
Dermatology	Dermatologists are doctors who specialize in diagnosis, treatment, and prevention of skin diseases or skin cancers. The KanCare MCOs contract with dermatologists to provide these services to their members. The access standard for urban and semi-urban counties is that a dermatologist be available within 25 miles of the member's residence. For rural and frontier counties, a dermatologist should be available within 100 miles of the member's residence.
Internal Medicine	Physicians specializing in internal medicine, internists, deal with the prevention, diagnosis, and treatment of adult diseases. The access standard for urban and semi-urban counties is that an internist be available within 25 miles of the member's residence. For rural and frontier counties, an internist should be available within 100 miles of the member's residence.
Gastroenterology	Gastroenterologists are doctors who specialize in diseases of the digestive tract. The KanCare MCOs contract with gastroenterologists to provide these services to their members. The access standard for urban and semi-urban counties is that a gastroenterologist be available within 25 miles of the member's residence. For rural and frontier counties, a gastroenterologist should be available within 100 miles of the member's residence.
General Surgery	A general surgeon is a physician who has been educated and trained in the diagnosis and preoperative, operative, and postoperative management of patient care. The KanCare MCOs contract with general surgeons to provide these services to their members. The access standard for urban and semi-urban counties is that a general surgeon be available within 25 miles of the member's residence. For rural and frontier counties, a general surgeon should be available within 100 miles of the member's residence.
Hematology/Oncology	Hematologists are doctors who specialize in diagnosis, treatment, and management of blood disorders. The KanCare MCOs contract with hematologists to provide these services to their members. The access standard for urban and semi-urban counties is that a hematologist be available within 25 miles of the member's residence. For rural and frontier counties, a hematologist should be available within 100 miles of the member's residence.

Neonatology	Neonatologists are doctors who specialize in the treatment of newborn infants—especially premature and ill infants. The KanCare MCOs contract with neonatologists to provide these services to their members. The access standard for urban and semi-urban counties is that a neonatologist be available within 25 miles of the member's residence. For rural and frontier counties, a neonatologist should be available within 100 miles of the member's residence.
Nephrology	Nephrologists are doctors who specialize in diagnosis and management of kidney diseases. The KanCare MCOs contract with nephrologists to provide these services to their members. The access standard for urban and semi-urban counties is that a nephrologist be available within 25 miles of the member's residence. For rural and frontier counties, a nephrologist should be available within 100 miles of the member's residence.
Neurology	Neurologists are doctors who specialize in diagnosis and treatment of disorders of the nervous system. The KanCare MCOs contract with neurologists to provide these services to their members. The access standard for urban and semi-urban counties is that a neurologist be available within 25 miles of the member's residence. For rural and frontier counties, a neurologist should be available within 100 miles of the member's residence.
Neurosurgery	Neurosurgeons are doctors who specialize in brain and spinal surgery. The KanCare MCOs contract with neurosurgeons to provide these services to their members. The access standard for urban and semi-urban counties is that a neurosurgeon be available within 25 miles of the member's residence. For rural and frontier counties, a neurosurgeon should be available within 100 miles of the member's residence.
OB/GYN	An obstetrician/gynecologist (OB/GYN) is a physician who both delivers babies and treats diseases of the female reproductive organs. The KanCare MCOs contract with OB/GYNs, including specialists in maternal fetal medicine and certified nurse midwives, to provide these services to their members. The access standard for urban and semi-urban counties is that an OB/GYN be available within 15 miles of the member's residence. For rural and frontier counties, an OB/GYN should be available within 60 miles of the member's residence.
Ophthalmology	An ophthalmologist is a physician specializing in medical and surgical eye problems. Since ophthalmologists perform operations on eyes, they are both surgical and medical specialists. The KanCare MCOs contract with ophthalmologists to provide these services to their members. The access standard for urban and semi-urban counties is that an ophthalmologist be available within 25 miles of the member's residence. For rural and frontier counties, an ophthalmologist should be available within 100 miles of the member's residence.
Orthopedics	Orthopedists are doctors who specialize in disorders of the bones, ligaments, tendons and joints. The KanCare MCOs contract with orthopedists to provide these services to their members. The access standard for urban and semi-urban counties is that an orthopedist be available within 25 miles of the member's residence. For rural and frontier counties, an orthopedist should be available within 100 miles of the member's residence.
Otolaryngology	An otolaryngologist is a physician who specializes in the diagnosis and treatment of disorders of the head and neck. This specialty is more commonly known as ENT (ear, nose, and throat). The access standard for urban and semi-urban counties is that an otolaryngologist be available within 25 miles of the member's residence. For rural and frontier counties, an otolaryngologist should be available within 100 miles of the member's residence.
Physical Medicine/Rehab	Physical medicine and rehabilitation is an area of medicine that strives to restore and enhance function and quality of life to those with physical impairments or disabilities. A physician in this field, a physiatrist, specializes in restoring function to people with injuries to the muscles, bones, tissues, and nervous system (such as stroke patients). The access standard for urban and semi-urban counties is that a physiatrist be available within 25 miles of the member's residence. For rural and frontier counties, a physiatrist should be available within 100 miles of the member's residence.
Plastic & Reconstructive Surgery	A plastic surgeon specializes in the correction or restoration of form and function. Although cosmetic surgery is the most well-known type of plastic surgery, most plastic surgery is not cosmetic. Plastic surgeons deal with reconstructive surgery as well as the treatment of burns. The access standard for urban and semi-urban counties is that a plastic surgeon be available within 25 miles of the member's residence. For rural and frontier counties, a plastic surgeon should be available within 100 miles of the member's residence.

CanCare Podiatry	A podiatrist is a physician who specializes in the diagnosis and treatment of disorders of the foot, ankle, and lower extremities. The access
	standard for urban and semi-urban counties is that a podiatrist be available within 25 miles of the member's residence. For rural and frontier counties, a podiatrist should be available within 100 miles of the member's residence.
Psychiatrist	A psychiatrist is a physician who specializes in the prevention, diagnosis, and treatment of mental, addictive, and emotional disorders. The KanCare MCOs contract with psychiatrists to provide these services to their members. The access standard for urban and semi-urban counties is that a psychiatrist be available within 15 miles of the member's residence. For rural and frontier counties, a psychiatrist should be available within 60 miles of the member's residence.
Pulmonary Disease	A pulmonologist is a physician who diagnoses and treats diseases and conditions of the lungs and chest. Pulmonology often involves managing patients who need life support and mechanical ventilation. The access standard for urban and semi-urban counties is that a pulmonologist be available within 25 miles of the member's residence. For rural and frontier counties, a pulmonologist should be available within 100 miles of the member's residence.
Urology	Urology focuses on the urinary tract in males and females, and on the reproductive system in males. Urologists diagnose, treat, and manage patients with urological disorders. The organs covered by urology include the kidneys, ureters, urethra, urinary bladder, adrenal gland and the male reproductive organs. The access standard for urban and semi-urban counties is that a urologist be available within 25 miles of the member's residence. For rural and frontier counties, a urologist should be available within 100 miles of the member's residence.
Hospital	Hospitals are healthcare institutions that provide patient treatment by specialized staff and equipment. Hospitals most commonly provide overnight stays for people with serious or life threatening health problems, emergency care, and surgical care. The KanCare MCOs contract with hospitals to provide these services to their members. The access standard for both urban and rural counties is that a hospital be available within 30 miles of the member's residence.
Optometry	An optometrist is a health care professional who is licensed to provide primary eye care services. The KanCare MCOs contract with optometrists to provide these services to their members. The access standard for both urban and rural counties is that an optometrist be available within 30 minutes transport time of the member's residence. The plans have used 30 miles as a proxy for 30 minutes transport time.
Dental Primary Care	Dental primary care includes dental procedures or protocols that attempt to preserve oral hard tissues (teeth) and soft tissues (gums) in good health. Common examples of services include checkups, cleanings, fluoride treatment and sealants. The KanCare MCOs contract with dental providers, including general dentistry practitioners and pediatric dentists, to provide primary dental care services to their members. The access standard for urban and semi-urban counties is that dental primary care be available within 20 miles of the member's residence. For rural and frontier counties, dental primary care should be available within 30 miles of the member's residence.
Retail Pharmacy	Retail pharmacists are medical professionals who prepare and sell prescription drugs as directed by physicians. Pharmacists use their knowledge and training to counsel customers on the appropriate dosages as well as provide instructions concerning the safety of combining certain medications. The KanCare MCOs contract with retail pharmacies to provide these services to their members. The access standard for urban and semi-urban counties is that a retail pharmacy be available within 10 miles of the member's residence. For rural and frontier counties, a retail pharmacy should be available within 30 miles of the member's residence.
Behavioral Health	Behavioral healthcare refers to a continuum of services for individuals at risk of, or suffering from, mental, behavioral, or addictive disorders. The KanCare MCOs contract with behavioral health providers, including mental health and substance use disorder providers, to offer these services to their members. The access standard for urban and semi-urban counties is that behavioral health services be available within 30 miles of the member's residence. For densely-settled rural counties, behavioral health services should be available within 45 miles of the member's residence. For rural and frontier counties, behavioral health services should be available within 60 miles of the member's residence. The KanCare MCOs were instructed to exclude Community Mental Health Centers (CMHCs), Psychiatric Residential Treatment Facilities (PRTFs), and Regional Alcohol and Drug Assessment Centers (RADACs) when creating these maps, as all of these providers must be in network for all plans due to the nature of service they provide.