

GEO-ACCESS MAPS

For 2nd Quarter 2022

The following Geo-Access maps are generated by the KanCare Managed Care Organizations (MCOs) each quarter and illustrate the geographical coverage of providers throughout the state for specific provider types. The format for the maps has been updated to reflect changes with KanCare 2.0 and in accordance with the Medicaid and CHIP Managed Care Final Rule.

The Geographic Mapping Reports allow KDHE to evaluate the growth of the network, identify gaps in coverage, monitor MCO compliance with the KanCare Network Adequacy Standards, and provide constructive feedback to the MCOs.

The provider categories included in the maps are listed below:

- Adult Primary Care Providers (PCPs)
- Pediatric Primary Care Providers (PCPs)
- OB/GYN
- Adult Behavioral Health (non-waiver)

- Pediatric Behavioral Health (non-waiver)
- Adult Specialists
- Pediatric Specialists
- Hospital

- Pharmacy
- Dental and Vision
- Ancillary Services
- HCBS (fixed-site)

Each map identifies the specialty and—where applicable—population for the service identified. Only providers contracted for the specified service are shown, including providers in border states. Provider service locations are identified on each map as a small dot and colored circles are used to represent the radius in miles from each provider service location (for the identified urban-rural classification). The size of each circle corresponds to distance requirements identified in the network standards.

For each map, a count will display the number of unique providers and locations. In some instances, many providers practice in a single location. Providers may also have multiple practice locations.

The index below identifies the classification indicators used in the maps. For all maps, the following scale is used.







KanCare Manage Care Organization Mapped Provider Count Report Aetna Better Health

			URBAN & SEMI-URBAN		RURAL & FRONTIER	
Provider Specialty Type	# Unique Providers	# Unique Locations	Percent of Members within Access Standard	Mean Distance from Member to Provider Type	Percent of Members within Access Standard	Mean Distance from Member to Provider Type
Primary Care Physicians			20 MILES / 40	O MINUTES	30 MILES / 4	5 MINUTES
Adult Primary Care Providers	2509	800	100.0%	1.5	100.0%	3.8
Pediatric Primary Care Providers	3121	840	100.0%	1.6	100.0%	3.9
OB/GYN			15 MILES / 30	O MINUTES	60 MILES / 9	0 MINUTES
OB/GYN	503	265	100.0%	3.1	100.0%	12.9
Behavioral Health			30 MILES / 60	O MINUTES	OU IVIILES / 5	U IVIIIVU I ES
Adult Behavioral Health	3433	1067	100.0%	1.4	100.0%	5.7
Pediatric Behavioral Health	4067	1082	100.0%	1.5	100.0%	5.7
Specialist ADULT SPECIALIST			30 MILES / 60	O MINUTES	90 MILES / 13	35 MINUTES
Allergy	39	50	97.2%	8.1	100.0%	41.2
Cardiology	503	297	100.0%	3.0	100.0%	15.7
Dermatology	59	123	100.0%	4.7	100.0%	20.4
Gastroenterology	145	115	100.0%	7.5	99.7%	40.4
General Surgery	470	363	100.0%	3.0	100.0%	7.8
Hematology/Oncology	243	180	100.0%	4.5	100.0%	23.6
Nephrology	131	131	100.0%	5.2	100.0%	25.8
Neurology	359	232	100.0%	3.9	100.0%	16.3
Ophthalmology	118	102	100.0%	6.3	100.0%	24.9
Orthopedics	305	256	100.0%	3.2	100.0%	10.9
Otolaryngology	130	103	100.0%	5.3	100.0%	27.1
Physical Medicine/Rehab	86	94	100.0%	6.4	90.6%	50.3
Plastic and Reconstructive Surgery	57	90	96.7%	9.5	92.3%	56.3
Podiatry	66	100	100.0%	6.2	100.0%	21.0
Psychiatrist	522	408	100.0%	2.2	100.0%	8.1
NOTE: The standard for this specialty differs from	other specialties in	n this group.	15 MILES / 30 I	MINUTES 1	60 MILES / 90	MINUTES 1
Pulmonary Disease	212	155	100.0%	5.5	100.0%	27.2
Urology	116	84	100.0%	6.2	99.9%	25.0



KanCare Manage Care Organization Mapped Provider Count Report Aetna Better Health

			URBAN & SE	MI-URBAN	RURAL & I	FRONTIER
Provider Specialty Type	# Unique	# Unique Locations	Percent of Members	Mean Distance from	Percent of Members	Mean Distance from
	Providers		within Access Standard	Member to Provider	within Access Standard	Member to Provider
PEDIATRIC SPECIALIST			Type 30 MILES / 60 MINUTES		Type 90 MILES / 135 MINUTES	
	20	F.4				
Allergy	39	51	97.7%	7.9	100.0%	45.2
Cardiology	503	297	100.0%	3.2	100.0%	15.4
Dermatology	59	123	100.0%	4.9	100.0%	19.8
Gastroenterology	145	115	100.0%	7.2	99.7%	43.8
General Surgery	468	362	100.0%	3.2	100.0%	7.7
Hematology/Oncology	243	180	100.0%	4.7	100.0%	22.1
Neonatology	57	25	97.3%	12.3	66.8%	96.1
Nephrology	131	131	100.0%	5.3	100.0%	28.3
Neurology	359	232	100.0%	4.1	100.0%	17.2
Ophthalmology	118	102	100.0%	5.9	100.0%	27.1
Orthopedics	305	256	100.0%	3.4	100.0%	10.8
Otolaryngology	130	103	100.0%	5.4	100.0%	30.4
Physical Medicine/Rehab	86	94	100.0%	6.2	84.9%	61.0
Plastic and Reconstructive Surgery	57	90	97.3%	8.8	86.8%	66.1
Podiatry	66	100	100.0%	6.1	100.0%	22.5
Psychiatrist	520	406	100.0%	2.4	100.0%	8.1
NOTE: The standard for this specialty differs from	other specialties in	n this group.	15 MILES / 30 I	MINUTES 🛧	60 MILES / 90	MINUTES 春
Pulmonary Disease	212	155	100.0%	5.4	100.0%	29.9
Urology	116	84	100.0%	6.4	99.7%	24.3
Hospital			30 MILES / 60	O MINUTES	60 MILES / 90 MINUTES	
Hospital	143	147	100.0%	4.6	100.0%	7.1
Pharmacy			10 MILES / 20	O MINUTES	30 MILES / 4	5 MINUTES
Pharmacy	686	682	99.9%	1.6	100.0%	4.1
Vision			30 MILES / 60	O MINUTES	60 MILES / 9	0 MINUTES
Optometry	404	301	100.0%	2.0	100.0%	8.5
Dental			20 MILES / 40	O MINUTES	30 MILES /4	5 MINUTES
Adult Dental Primary Care	320	225	100.0%	2.6	97.8%	9.3
Pediatric Dental Primary Care	376	253	100.0%	2.5	97.6%	8.9



KanCare Manage Care Organization Mapped Provider Count Report Aetna Better Health

			URBAN & SEI	MI-URBAN	RURAL &	FRONTIER
Provider Specialty Type	# Unique	# Unique Locations	Percent of Members	Mean Distance from	Percent of Members	Mean Distance from
	Providers		within Access Standard	Member to Provider	within Access Standard	Member to Provider
				Type		Type
Ancillary Services			30 MILES / 60	MINUTES	60 MILES / 9	00 MINUTES
Physical Therapy	659	232	100.0%	3.2	100.0%	14.2
Occupational Therapy	221	122	100.0%	4.2	92.7%	31.1
Speech Therapy	230	116	97.5%	6.7	92.6%	36.8
X-Ray	161	166	100.0%	4.2	100.0%	6.9
Lab	189	197	100.0%	4.4	100.0%	6.6
NOTE: The standard for this specialty dif	fers from other specialties i	n this group.			30 MILES / 60	MINUTES 春

			URBAN & SEMI-URBAN 30 MILES / 60 MINUTES		RURAL & FRONTIER 60 MILES / 100 MINUTES	
Provider Specialty Type	# Unique Providers	# Unique Locations	Percent of Members within Access Standard	Mean Distance from Member to Specialist	Percent of Members within Access Standard	Mean Distance from Member to Specialist
Adult Day Care PT 55/PS 410/PC S51	.01 & S51	02				
FE Waiver Providers	132	139	100.0%	4.3	100.0%	12.9
Day Supports PT 55/PS 520/PC T202	1					
IDD Waiver Providers	125	140	100.0%	3.5	100.0%	17.0



KanCare Manage Care Organization Mapped Provider Count Report Sunflower State Health Plan

			URBAN & SEI	MI-URBAN	RURAL &	FRONTIER
Provider Specialty Type	# Unique Providers	# Unique Locations	Percent of Members within Access Standard	Mean Distance from Member to Provider Type	Percent of Members within Access Standard	Mean Distance from Member to Provider Type
Primary Care Physicians			20 MILES / 40	O MINUTES	30 MILES / 4	15 MINUTES
Adult Primary Care Providers	3,443	1,114	100.0%	1.4	100.0%	3.1
Pediatric Primary Care Providers	4,243	1,157	100.0%	1.4	100.0%	3.3
OB/GYN			15 MILES / 30	O MINUTES	60 MILES / 9	00 MINUTES
OB/GYN	489	218	99.9%	3.1	98.9%	15.9
Behavioral Health			30 MILES / 60	O MINUTES	60 MILES / 9	00 MINUTES
Adult Behavioral Health	3,942	1,275	100.0%	1.2	100.0%	5.2
Pediatric Behavioral Health	4,811	1,313	100.0%	1.2	100.0%	5.2
Specialist						
ADULT SPECIALIST			30 MILES / 60	O MINUTES	90 MILES / 1	35 MINUTES
Allergy	49	37	100.0%	6.8	100.0%	36.8
Cardiology	487	176	100.0%	4.2	100.0%	19.4
Dermatology	87	72	100.0%	6.4	96.9%	38.8
Gastroenterology	151	72	100.0%	6.6	99.8%	37.4
General Surgery	480	278	100.0%	3.5	100.0%	9.0
Hematology/Oncology	254	86	100.0%	5.5	99.8%	26.0
Nephrology	144	79	100.0%	5.9	100.0%	27.7
Neurology	387	156	100.0%	4.8	100.0%	25.5
Ophthalmology	161	184	100.0%	3.2	100.0%	17.6
Orthopedics	303	171	100.0%	3.9	100.0%	12.4
Otolaryngology	139	67	100.0%	5.6	94.6%	45.2
Physical Medicine/Rehab	86	67	100.0%	6.0	99.1%	35.3
Plastic and Reconstructive Surgery	57	41	92.3%	11.3	92.6%	59.2
Podiatry	60	59	100.0%	7.0	100.0%	28.6
Psychiatrist*	647	377	99.9%	2.2	99.9%	10.3
*NOTE: The standard for this specialty differs fron	n other specialties i	n this group.	15 MILES / 30	MINUTES	60 MILES / S	00 MINUTES
Pulmonary Disease	238	98	100.0%	5.4	100.0%	28.1
Urology	108	66	100.0%	6.5	99.8%	27.7



KanCare Manage Care Organization Mapped Provider Count Report Sunflower State Health Plan

			URBAN & SEMI-URBAN		RURAL & FRONTIER	
Provider Specialty Type	# Unique Providers	# Unique Locations	Percent of Members within Access Standard	Mean Distance from Member to Provider Type	Percent of Members within Access Standard	Mean Distance from Member to Provider Type
PEDIATRIC SPECIALIST			30 MILES / 60 MINUTES 90 MILES / 135 MINUTES			
Allergy	51	39	100.0%	6.8	100.0%	37.6
Cardiology	488	178	100.0%	4.3	100.0%	20.1
Dermatology	90	72	100.0%	6.3	97.0%	38.7
Gastroenterology	153	73	100.0%	6.6	99.8%	38.5
General Surgery	486	280	100.0%	3.6	100.0%	9.3
Hematology/Oncology	256	87	100.0%	5.5	99.8%	26.3
Neonatology	102	28	91.7%	14.3	68.6%	91.0
Nephrology	145	79	100.0%	5.8	100.0%	27.4
Neurology	389	156	100.0%	4.8	100.0%	25.9
Ophthalmology	161	184	100.0%	3.3	100.0%	18.9
Orthopedics	304	171	100.0%	4.0	100.0%	12.7
Otolaryngology	140	68	100.0%	5.7	100.0%	36.0
Physical Medicine/Rehab	86	67	100.0%	5.9	99.1%	35.6
Plastic and Reconstructive Surgery	58	41	91.8%	11.4	90.5%	62.3
Podiatry	63	60	99.9%	6.8	100.0%	28.8
Psychiatrist*	352	379	99.9%	2.3	99.9%	10.5
*NOTE: The standard for this specialty differs from	n other specialties i	n this group.	15 MILES / 30 MINUTES		60 MILES / 90 MINUTES	
Pulmonary Disease	241	99	100.0%	5.4	100.0%	29.0
Urology	108	66	100.0%	6.6	99.8%	27.9
Hospital			30 MILES / 60	MINUTES	60 MILES / 9	0 MINUTES
Hospital	278	334	100.0%	3.2	100.0%	5.3
Pharmacy			10 MILES / 20	MINUTES	30 MILES / 4	5 MINUTES
Pharmacy	629	619	99.8%	1.5	100.0%	3.8
Vision			30 MILES / 60	MINUTES	60 MILES / 9	00 MINUTES
Optometry	467	417	100.0%	1.8	100.0%	6.6
Dental			20 MILES / 40	MINUTES	30 MILES /4	5 MINUTES
Adult Dental Primary Care	299	250	100.0%	3.1	99.8%	8.0
Pediatric Dental Primary Care	230	154	100.0%	2.9	88.9%	19.7



KanCare Manage Care Organization Mapped Provider Count Report Sunflower State Health Plan

Provider Specialty Type	# Unique Providers	# Unique Locations	Percent of Members within Access Standard	Mean Distance from Member to Provider	Percent of Members within Access Standard	Mean Distance from Member to Provider
				Type		Type
Ancillary Services						90 MINUTES
Physical Therapy	870	402	100.0%	2.6	100.0%	5.0
Occupational Therapy	379	275	100.0%	2.7	100.0%	8.2
Speech Therapy	312	167	100.0%	3.5	100.0%	21.1
X-Ray	205	212	100.0%	3.9	100.0%	8.2
Lab*	206	220	100.0%	4.2	100.0%	8.8
*NOTE: The standard for this specialty dif	ffers from other specialties	in this group.			30 MILES / C	60 MINUTES

			URBAN & SEI 30 MILES / 60		DIIDAI &	FRONTIER		
Provider Specialty Type	# Unique Providers	# Unique Locations	Percent of Members within Access Standard	Mean Distance from Member to Specialist	Percent of Members within Access Standard	Mean Distance from Member to Specialist		
Adult Day Care PT 55/PS 410/PC S5	101 & S51	02						
FE Waiver Providers	176	187	100.0%	2.0	100.0%	10.0		
Day Supports PT 55/PS 520/PC T2021								
IDD Waiver Providers	172	266	100.0%	2.3	100.0%	9.5		



KanCare Managed Care Organization Mapped Provider Count Report *United HealthCare*

Kancare		URBAN & SEMI-URBAN		RURAL & FRONTIER		
Provider Specialty Type	# Unique Providers	# Unique Locations	Percent of Members within Access Standard	Mean Distance from Member to Provider Type	Percent of Members within Access Standard	Mean Distance from Member to Provider Type
Primary Care Physicians			20 MILES / 40 MINUTES		30 MILES / 45 MINUTES	
Adult Primary Care Providers	3631	1153	100.0%	0.9	100.0%	2.1
Pediatric Primary Care Providers	3864	1162	100.0%	1.0	100.0%	2.3
OB/GYN			15 MILES / 30	O MINUTES	60 MILES / 9	0 MINUTES
OB/GYN	332	193	99.9%	2.6	99.9%	12.0
Behavioral Health			30 MILES / 60	O MINUTES	60 MILES / 9	0 MINUTES
Adult Behavioral Health	3363	1379	100.0%	0.8	100.0%	4.0
Pediatric Behavioral Health	3888	1431	100.0%	0.9	100.0%	4.1
Specialist						
ADULT SPECIALIST			30 MILES / 60	O MINUTES	90 MILES / 1.	35 MINUTES
Allergy	43	36	97.6%	6.7	100.0%	39.4
Cardiology	362	206	100.0%	3.1	100.0%	10.4
Dermatology	53	63	99.8%	5.9	99.7%	23.6
Gastroenterology	120	92	100.0%	4.9	99.8%	32.4
General Surgery	335	246	100.0%	2.6	100.0%	6.9
Hematology/Oncology	204	101	100.0%	3.5	100.0%	18.1
Nephrology	75	55	98.3%	6.4	99.7%	29.2
Neurology	235	117	100.0%	3.4	100.0%	17.4
Ophthalmology	72	114	100.0%	3.0	100.0%	17.3
Orthopedics	233	167	100.0%	3.2	100.0%	9.5
Otolaryngology	112	102	100.0%	3.7	100.0%	19.6
Physical Medicine/Rehab	82	102	100.0%	4.2	99.1%	30.9
Plastic and Reconstructive Surgery	44	51	98.5%	7.8	92.9%	55.9
Podiatry	57	106	100.0%	3.5	100.0%	12.9
Psychiatrist	454	398	100.0%	1.7	100.0%	5.9
NOTE: The standard for this specialty differs from	other specialties in	n this group.	15 MILES / 30 I	MINUTES 1	60 MILES / 90	MINUTES 1
Pulmonary Disease	136	89	100.0%	4.4	100.0%	29.8
Urology	106	93	100.0%	3.9	100.0%	15.6



KanCare Managed Care Organization Mapped Provider Count Report United HealthCare

## within Access Standard Member to Provider Type T				URBAN & SEMI-URBAN		RURAL & FRONTIER	
SEMATICS SPECIALIST 30 MILES / 60 MINUTES 90 MILES / 135 MINUTES	Provider Specialty Type	-	# Unique Locations		Member to Provider		Mean Distance from Member to Provider Type
Cardiology 359 204 100.0% 3.1 100.0% 10.3 Dermatology 53 63 99.8% 5.7 99.7% 22.1 Gastroenterology 120 92 100.0% 4.8 99.7% 34.7 General Surgery 335 246 100.0% 2.7 100.0% 7.0 Hematology/Oncology 204 101 100.0% 3.6 100.0% 17.2 Neonatology 76 29 97.8% 8.0 68.7% 87.2 Neonatology 74 55 98.6% 5.9 99.7% 28.1 Neurology 235 117 100.0% 3.6 100.0% 19.1 Ophthalmology 128 147 100.0% 3.6 100.0% 19.1 Ophthalmology 128 147 100.0% 2.8 100.0% 19.0 Orthopedics 233 167 100.0% 3.2 100.0% 9.2 Otolaryngology 112 102 100.0% 3.9 100.0% 9.2 Otolaryngology 112 102 100.0% 3.9 100.0% 23.2 Physical Medicine/Rehab 82 102 100.0% 4.1 99.3% 32.0 Plastic and Reconstructive Surgery 44 51 98.7% 7.3 90.6% 61.8 Podiatry 57 106 100.0% 3.5 100.0% 6.0 NOTE: the standard for this specialty differs from other specialties in this group. Pullmonary Disease 136 89 100.0% 4.4 100.0% 12.5 Pullmonary Disease 136 89 100.0% 4.0 100.0% 15.9 Urology 166 93 100.0% 4.0 100.0% 3.1 Urology 166 93 100.0% 4.0 100.0% 3.1 Urology 166 93 100.0% 4.0 100.0% 3.1 Urology 167 40 MINUTES 60 MINUTES Optimary 168 654 99.9% 1.2 100.0% 3.1 Urology 169 497 100.0% 1.2 100.0% 3.1 Urology 169 497 100.0% 1.2 100.0% 9.9 Adult Dental Primary Care 291 191 100.0% 2.2 94.6% 9.9	PEDIATRIC SPECIALIST						
Dermatology 53 63 99.8% 5.7 99.7% 22.1	Allergy	43	36	98.1%	6.6	100.0%	41.8
Gastroenterology 120 92 100.0% 4.8 99.7% 34.7 General Surgery 335 246 100.0% 2.7 100.0% 7.0 Hematology/Oncology 204 101 100.0% 3.6 100.0% 17.2 Neonatology 76 29 97.8% 8.0 68.7% 87.2 Nephrology 74 55 98.6% 5.9 99.7% 28.1 Neurology 235 117 100.0% 3.6 100.0% 19.1 Ophthalmology 128 147 100.0% 3.6 100.0% 19.1 Orthopedics 233 167 100.0% 3.2 100.0% 9.2 Otolaryngology 112 102 100.0% 3.2 100.0% 9.2 Otolaryngology 112 102 100.0% 3.9 100.0% 23.2 Physical Medicine/Rehab 82 102 100.0% 4.1 99.3% 32.0 Plastic and Reconstructive Surgery 44 51 98.7% 7.3 90.6% 61.8 Podiatry 57 106 100.0% 3.5 100.0% 12.5 Psychiatrist 454 398 100.0% 1.8 100.0% 6.0 NOTE: The standard for this specialty differs from other specialties in this group. 15 MILES/30 MINUTES ★ 60 MILES/90 MINUTES ★ 100.0% 15.9 Uprilmonary Disease 136 89 100.0% 4.4 100.0% 3.2 Urology 106 93 100.0% 4.0 100.0% 3.2 Urology 106 93 100.0% 4.0 100.0% 32.3 Urology 106 93 100.0% 4.0 100.0% 15.9 Uspital 30 MILES/40 MINUTES ★ 60 MILES/90 MINUTES Hospital 218 201 100.0% 2.8 100.0% 4.8 Harmacy 30 MILES/40 MINUTES ★ 60 MILES/45 MINUTES Pharmacy 479 497 100.0% 1.2 100.0% 4.8 Harmacy 30 MILES/40 MINUTES Pharmacy 479 497 100.0% 1.2 100.0% 4.8 Harmacy 30 MILES/45 MINUTES Pharmacy 479 497 100.0% 1.2 99.6% 9.9	Cardiology	359	204	100.0%	3.1	100.0%	10.3
General Surgery 335 246 100.0% 2.7 100.0% 7.0 Hematology/Oncology 204 101 100.0% 3.6 100.0% 17.2 Neonatology 76 29 97.8% 8.0 68.7% 87.2 Nephrology 74 55 98.6% 5.9 99.7% 28.1 Neurology 235 117 100.0% 3.6 100.0% 19.1 Ophthalmology 128 147 100.0% 2.8 100.0% 19.0 Orthopedics 233 167 100.0% 3.2 100.0% 9.2 Ortolaryngology 112 102 100.0% 3.9 100.0% 9.2 Physical Medicine/Rehab 82 102 100.0% 3.9 100.0% 23.2 Physical Medicine/Rehab 82 102 100.0% 3.5 100.0% 23.2 Plastic and Reconstructive Surgery 44 51 98.7% 7.3 90.6% 61.8 Podiatry 57 106 100.0% 3.5 100.0% 12.5 Psychiatrist 454 398 100.0% 1.8 100.0% 6.0 NOTE: The standard for this specialty differs from	Dermatology	53	63	99.8%	5.7	99.7%	22.1
Hematology/Oncology 204 101 100.0% 3.6 100.0% 17.2 Neonatology 76 29 97.8% 8.0 68.7% 87.2 Nephrology 74 55 98.6% 5.9 99.7% 28.1 Ophthalmology 235 117 100.0% 3.6 100.0% 19.1 Ophthalmology 128 147 100.0% 2.8 100.0% 19.0 Orthopedics 233 167 100.0% 3.2 100.0% 9.2 Otolaryngology 112 102 102 100.0% 3.9 100.0% 23.2 Physical Medicine/Rehab 82 102 100.0% 4.1 99.3% 32.0 Plastic and Reconstructive Surgery 44 51 98.7% 7.3 90.6% 61.8 Podiatry 57 106 100.0% 3.5 100.0% 12.5 Psychiatrist 454 398 100.0% 1.8 100.0% 6.0 NOTE The standard for this specialty differs from other specialties in this group. 15 MILES / 30 MINUTES ↑ Pulmonary Disease 136 89 100.0% 4.4 100.0% 32.3 Urology 106 93 100.0% 4.4 100.0% 32.3 Urology 106 93 100.0% 4.0 100.0% 32.3 Urology 106 93 100.0% 4.0 100.0% 15.9 lospital 30 MILES / 60 MINUTES 60 MINUTES 60 MILES / 90 MINUTES 150 MINUTES 1	Gastroenterology	120	92	100.0%	4.8	99.7%	34.7
Neonatology 76 29 97.8% 8.0 68.7% 87.2 Nephrology 74 55 98.6% 5.9 99.7% 28.1 Neurology 235 117 100.0% 3.6 100.0% 19.1 Ophthalmology 128 147 100.0% 3.6 100.0% 19.0 Orthopedics 233 167 100.0% 3.2 100.0% 9.2 Otolaryngology 112 102 100.0% 3.9 100.0% 23.2 Physical Medicine/Rehab 82 102 100.0% 4.1 99.3% 32.0 Plastic and Reconstructive Surgery 44 51 98.7% 7.3 90.6% 61.8 Podiatry 57 106 100.0% 3.5 100.0% 12.5 Psychiatrist 454 398 100.0% 1.8 100.0% 6.0 NOTE: The standard for this specialty differs from other specialties in this group. 15 MILES / 30 MINUTES ↑ 60 MILES / 90 MINUTES ↑ Pulmonary Disease 136 89 100.0% 4.4 100.0% <	General Surgery	335	246	100.0%	2.7	100.0%	7.0
Nephrology 74 55 98.6% 5.9 99.7% 28.1 Neurology 235 117 100.0% 3.6 100.0% 19.1 Ophthalmology 128 147 100.0% 2.8 100.0% 19.0 Orthopedics 233 167 100.0% 3.2 100.0% 9.2 Otolaryngology 112 102 100.0% 3.9 100.0% 23.2 Physical Medicine/Rehab 82 102 100.0% 4.1 99.3% 32.0 Plastic and Reconstructive Surgery 44 51 98.7% 7.3 90.6% 61.8 Podiatry 57 106 100.0% 1.8 100.0% <td>Hematology/Oncology</td> <td>204</td> <td>101</td> <td>100.0%</td> <td>3.6</td> <td>100.0%</td> <td>17.2</td>	Hematology/Oncology	204	101	100.0%	3.6	100.0%	17.2
Neurology 235 117 100.0% 3.6 100.0% 19.1 Ophthalmology 128 147 100.0% 2.8 100.0% 19.0 Orthopedics 233 167 100.0% 3.2 100.0% 9.2 Otolaryngology 112 102 100.0% 3.9 100.0% 23.2 Physical Medicine/Rehab 82 102 100.0% 4.1 99.3% 32.0 Plastic and Reconstructive Surgery 44 51 98.7% 7.3 90.6% 61.8 Podiatry 57 106 100.0% 3.5 100.0% 12.5 Psychiatrist 454 398 100.0% 1.8 100.0% 6.0 NOTE: The standard for this specialty differs from other specialties in this group. 15 MILES/30 MINUTES ↑ 60 MILES/90 MINUTES ↑ Pulmonary Disease 136 89 100.0% 4.4 100.0% 32.3 Urology 106 93 100.0% 4.4 100.0% 15.9 Iospital 218 201 100.0% 2.8 100.0% 4.8 harmacy 10 MILES/20 MINUTES 30 MINUTES 60 MILES/90 MINUTES Pharmacy 10 MILES/20 MINUTES 30 MILES/45 MINUTES Optometry 479 497 100.0% 1.2 100.0% 3.1 ision 30 MILES/40 MINUTES 60 MINUTES Optometry 479 497 100.0% 1.2 100.0% 4.8 eental 20 MILES/45 MINUTES Adult Dental Primary Care 291 191 100.0% 2.2 94.6% 9.9	Neonatology	76	29	97.8%	8.0	68.7%	87.2
Ophthalmology 128 147 100.0% 2.8 100.0% 19.0 Orthopedics 233 167 100.0% 3.2 100.0% 9.2 Otolaryngology 112 102 100.0% 3.9 100.0% 23.2 Physical Medicine/Rehab 82 102 100.0% 4.1 99.3% 32.0 Plastic and Reconstructive Surgery 44 51 98.7% 7.3 90.6% 61.8 Podiatry 57 106 100.0% 3.5 100.0% 12.5 Psychiatrist 454 398 100.0% 1.8 100.0% 6.0 NOTE: The standard for this specialty differs from other specialties in this group. 15 MILES / 30 MINUTES ↑ 60 MILES / 90 MINUTES ↑ Pulmonary Disease 136 89 100.0% 4.4 100.0% 32.3 Urology 106 93 100.0% 4.4 100.0% 15.9 ospital 31 21 21 00.0% 4.8 Hospital	Nephrology	74	55	98.6%	5.9	99.7%	28.1
Orthopedics 233 167 100.0% 3.2 100.0% 9.2 Otolaryngology 112 102 100.0% 3.9 100.0% 23.2 Physical Medicine/Rehab 82 102 100.0% 4.1 99.3% 32.0 Plastic and Reconstructive Surgery 44 51 98.7% 7.3 90.6% 61.8 Podiatry 57 106 100.0% 3.5 100.0% 12.5 Psychiatrist 454 398 100.0% 1.8 100.0% 6.0 NOTE: The standard for this specialty differs from other specialties in this group. 15 MILES/30 MINUTES 60 MILES/90 MINUTES €0 MILES/90 MINUTES €0 MILES/90 MINUTES ↑ Pulmonary Disease 136 89 100.0% 4.4 100.0% 32.3 Urology 1.0 93 100.0% 4.0 100.0% 32.3 Urology 1.0 15.9 MILES/90 MINUTES 60 MILES/90 MINUTES 60 MILES/90 MINUTES 60 MILES/90 MINUTES 100.0% 4.8 100.0% 2.8 100.0% 3.1 100.0% 4.8 100.0% 3.1 100.0% <td>Neurology</td> <td>235</td> <td>117</td> <td>100.0%</td> <td>3.6</td> <td>100.0%</td> <td>19.1</td>	Neurology	235	117	100.0%	3.6	100.0%	19.1
Otolaryngology 112 102 100.0% 3.9 100.0% 23.2 Physical Medicine/Rehab 82 102 100.0% 4.1 99.3% 32.0 Plastic and Reconstructive Surgery 44 51 98.7% 7.3 90.6% 61.8 Podiatry 57 106 100.0% 3.5 100.0% 12.5 Psychiatrist 454 398 100.0% 1.8 100.0% 6.0 NOTE: The standard for this specialty differs from other specialties in this group. 15 MILES/30 MINUTES 60 MILES/90 MINUTES 60 MILES/90 MINUTES 60 MILES/90 MINUTES 60 MILES/90 MINUTES 100.0% 32.3	Ophthalmology	128	147	100.0%	2.8	100.0%	19.0
Physical Medicine/Rehab 82 102 100.0% 4.1 99.3% 32.0 Plastic and Reconstructive Surgery 44 51 98.7% 7.3 90.6% 61.8 Podiatry 57 106 100.0% 3.5 100.0% 12.5 Psychiatrist 454 398 100.0% 1.8 100.0% 6.0 NOTE: The standard for this specialty differs from other specialties in this group. 15 MILES / 30 MINUTES ↑ 60 MILES / 90 MINUTES ↑ 60 MILES / 90 MINUTES ↑ Pulmonary Disease 136 89 100.0% 4.4 100.0% 32.3 Urology 106 93 100.0% 4.0 100.0% 15.9 Iospital 30 MILES / 60 MINUTES 60 MILES / 90 MINUTES 60 MILES / 90 MINUTES 60 MILES / 90 MINUTES Pharmacy 681 654 99.9% 1.2 100.0% 3.1 ision 30 MILES / 60 MINUTES 60 MILES / 90 MINUTES 60 MILES / 90 MINUTES 60 MILES / 90 MINUTES Optometry 479 497 100.0%	Orthopedics	233	167	100.0%	3.2	100.0%	9.2
Plastic and Reconstructive Surgery 44 51 98.7% 7.3 90.6% 61.8 Podiatry 57 106 100.0% 3.5 100.0% 12.5 Psychiatrist 454 398 100.0% 1.8 100.0% 6.0 NOTE: The standard for this specialty differs from other specialties in this group. Pulmonary Disease 136 89 100.0% 4.4 100.0% 32.3 Urology 106 93 100.0% 4.0 100.0% 15.9 Iospital 30 MILES / 60 MINUTES 60 MINUTES 60 MILES / 90 MINUTES 100.0% 4.8 harmacy 10 MILES / 20 MINUTES 30 MILES / 45 MINUTES 100.0% 4.8 harmacy 10 MILES / 20 MINUTES 30 MILES / 45 MINUTES 100.0% 3.1 ision 30 MILES / 60 MINUTES 60 MINUTES 60 MINUTES 30 MILES / 90 MINUTES 100.0% 3.1 ision 30 MILES / 60 MINUTES 60 MINUTES 60 MINUTES 30 MILES / 90 MINUTES 100.0% 3.1 ision 30 MILES / 60 MINUTES 60 MINUTES 60 MINUTES 60 MINUTES 100.0% 4.8 Pental 20 MILES / 40 MINUTES 30 MILES / 45 MINUTES 100.0% 4.8 Adult Dental Primary Care 291 191 100.0% 2.2 94.6% 9.9	Otolaryngology	112	102	100.0%	3.9	100.0%	23.2
Podiatry 57 106 100.0% 3.5 100.0% 12.5 Psychiatrist 454 398 100.0% 1.8 100.0% 6.0 NOTE: The standard for this specialty differs from other specialties in this group. 15 MILES / 30 MINUTES ↑ 60 MILES / 90 MINUTES ↑ Pulmonary Disease 136 89 100.0% 4.4 100.0% 32.3 Urology 106 93 100.0% 4.0 100.0% 15.9 IOSPITAL 30 MILES / 60 MINUTES 60 MINUTES 60 MINUTES 60 MILES / 90 MINUTES Hospital 218 201 100.0% 2.8 100.0% 4.8 harmacy 10 MILES / 20 MINUTES 30 MILES / 45 MINUTES Pharmacy 681 654 99.9% 1.2 100.0% 3.1 ISIGIN 30 MILES / 60 MINUTES 60 MINUTES 60 MINUTES Optometry 479 497 100.0% 1.2 100.0% 4.8 Lental 20 MILES / 40 MINUTES 30 MILES / 45 MINUTES Adult Dental Primary Care 291 191 100.0% 2.2 94.6% 9.9	Physical Medicine/Rehab	82	102	100.0%	4.1	99.3%	32.0
Psychiatrist 454 398 100.0% 1.8 100.0% 6.0 NOTE: The standard for this specialty differs from other specialties in this group. 15 MILES / 30 MINUTES ↑ 60 MILES / 90 MINUTES ↑ Pulmonary Disease 136 89 100.0% 4.4 100.0% 32.3 Urology 106 93 100.0% 4.0 100.0% 15.9 Iospital 30 MILES / 60 MINUTES 60 MINUTES 60 MINUTES 60 MINUTES 100.0% 4.8 harmacy 10 MILES / 20 MINUTES 30 MILES / 45 MINUTES 100.0% 3.1 Ision 30 MILES / 60 MINUTES 60 MINUTES 30 MILES / 90 MINUTES 100.0% 3.1 Ision 30 MILES / 60 MINUTES 60 MINUTES 30 MILES / 90 MINUTES 100.0% 3.1 Ision 30 MILES / 60 MINUTES 60	Plastic and Reconstructive Surgery	44	51	98.7%	7.3	90.6%	61.8
NOTE: The standard for this specialty differs from other specialties in this group. 15 MILES / 30 MINUTES ↑ 60 MILES / 90 MINUTES ↑ Pulmonary Disease 136 89 100.0% 4.4 100.0% 32.3 Urology 106 93 100.0% 4.0 100.0% 15.9 Iospital 30 MILES / 60 MINUTES 60 MILES / 90 MINUTES Hospital 218 201 100.0% 2.8 100.0% 4.8 harmacy 10 MILES / 20 MINUTES 30 MILES / 45 MINUTES Pharmacy 681 654 99.9% 1.2 100.0% 3.1 ision 30 MILES / 60 MINUTES 60 MILES / 90 MINUTES 60 MILES / 90 MINUTES Optometry 479 497 100.0% 1.2 100.0% 4.8 ental 20 MILES / 40 MINUTES 30 MILES / 45 MINUTES Adult Dental Primary Care 291 191 100.0% 2.2 94.6% 9.9	Podiatry	57	106	100.0%	3.5	100.0%	12.5
Pulmonary Disease 136	Psychiatrist	454	398	100.0%	1.8	100.0%	6.0
Urology 106 93 100.0% 4.0 100.0% 15.9 Jospital 30 MILES / 60 MINUTES 60 MILES / 90 MINUTES Hospital 218 201 100.0% 2.8 100.0% 4.8 harmacy 10 MILES / 20 MINUTES 30 MILES / 45 MINUTES Pharmacy 681 654 99.9% 1.2 100.0% 3.1 ision 30 MILES / 60 MINUTES 60 MINUTES Optometry 479 497 100.0% 1.2 100.0% 4.8 vental 20 MILES / 40 MINUTES 30 MILES / 45 MINUTES Adult Dental Primary Care 291 191 100.0% 2.2 94.6% 9.9	NOTE: The standard for this specialty differs from	other specialties in	n this group.	15 MILES / 30 N	MINUTES 1	60 MILES / 90	MINUTES 1
Sospital 30 MILES 60 MINUTES 60 MILES 90 MINUTES Hospital 218 201 100.0% 2.8 100.0% 4.8 Hospital 10 MILES 20 MINUTES 30 MILES 45 MINUTES Pharmacy 681 654 99.9% 1.2 100.0% 3.1 Isision 30 MILES 60 MINUTES 60 MILES 90 MINUTES Optometry 479 497 100.0% 1.2 100.0% 4.8 Pharmacy 479 497 100.0% 1.2 100.0% 4.8 Pharmacy 479 497 100.0% 1.2 100.0% 4.8 Pharmacy 479 497 100.0% 1.2 20 MILES 45 MINUTES Pharmacy 479 497 100.0% 2.2 94.6% 9.9	Pulmonary Disease	136	89	100.0%	4.4	100.0%	32.3
Hospital 218 201 100.0% 2.8 100.0% 4.8 harmacy 10 MILES / 20 MINUTES 30 MILES / 45 MINUTES Pharmacy 681 654 99.9% 1.2 100.0% 3.1 ision 30 MILES / 60 MINUTES 60 MILES / 90 MINUTES Optometry 479 497 100.0% 1.2 100.0% 4.8 vental 20 MILES / 40 MINUTES 30 MILES / 45 MINUTES Adult Dental Primary Care 291 191 100.0% 2.2 94.6% 9.9	Urology	106	93	100.0%	4.0	100.0%	15.9
harmacy 10 MILES / 20 MINUTES 30 MILES / 45 MINUTES Pharmacy 681 654 99.9% 1.2 100.0% 3.1 ision 30 MILES / 60 MINUTES 60 MINUTES Optometry 479 497 100.0% 1.2 100.0% 4.8 vental 20 MILES / 40 MINUTES 30 MILES / 45 MINUTES Adult Dental Primary Care 291 191 100.0% 2.2 94.6% 9.9	Hospital			30 MILES / 60	MINUTES	60 MILES / 9	0 MINUTES
Pharmacy 681 654 99.9% 1.2 100.0% 3.1 Ision 30 MILES / 60 MINUTES 60 MILES / 90 MINUTES Optometry 479 497 100.0% 1.2 100.0% 4.8 Vental 20 MILES / 40 MINUTES 30 MILES / 45 MINUTES Adult Dental Primary Care 291 191 100.0% 2.2 94.6% 9.9	Hospital	218	201	100.0%	2.8	100.0%	4.8
30 MILES / 60 MINUTES 60 MILES / 90 MINUTES Optometry 479 497 100.0% 1.2 100.0% 4.8 Vental 20 MILES / 40 MINUTES 30 MILES / 45 MINUTES Adult Dental Primary Care 291 191 100.0% 2.2 94.6% 9.9	Pharmacy			10 MILES / 20	MINUTES	30 MILES / 4	5 MINUTES
Optometry 479 497 100.0% 1.2 100.0% 4.8 Pental 20 MILES / 40 MINUTES 30 MILES / 45 MINUTES Adult Dental Primary Care 291 191 100.0% 2.2 94.6% 9.9	Pharmacy	681	654	99.9%	1.2	100.0%	3.1
ZO MILES / 40 MINUTES 30 MILES / 45 MINUTES Adult Dental Primary Care 291 191 100.0% 2.2 94.6% 9.9	Vision			30 MILES / 60	O MINUTES	60 MILES / 9	00 MINUTES
Adult Dental Primary Care 291 191 100.0% 2.2 94.6% 9.9	Optometry	479	497	100.0%	1.2	100.0%	4.8
·	Dental			20 MILES / 40	O MINUTES	30 MILES /4	5 MINUTES
Pediatric Dental Primary Care 350 235 100.0% 2.1 98.1% 7.9	Adult Dental Primary Care	291	191	100.0%	2.2	94.6%	9.9
	Pediatric Dental Primary Care	350	235	100.0%	2.1	98.1%	7.9



KanCare Managed Care Organization Mapped Provider Count Report *United HealthCare*

			URBAN & SE	MI-URBAN	RURAL &	FRONTIER
Provider Specialty Type	# Unique	# Unique Locations	Percent of Members	Mean Distance from	Percent of Members	Mean Distance from
	Providers		within Access Standard	Member to Specialist	within Access Standard	Member to Specialist
Ancillary Services			30 MILES / 60	O MINUTES	60 MILES / S	90 MINUTES
Physical Therapy	795	459	100.0%	1.7	100.0%	4.0
Occupational Therapy	341	331	100.0%	1.9	100.0%	4.6
Speech Therapy	343	300	100.0%	2.2	100.0%	4.7
X-Ray	291	253	100.0%	2.6	100.0%	4.7
Lab	266	236	100.0%	2.7	100.0%	4.8
NOTE: The standard for this specialty diff	fers from other specialties i	n this group.			30 MILES / 60	MINUTES 1
			LIDDANI 9. CE	MITIDRANI	DIIDAI 9.	EDONTIED

NOTE: The standard for this specialty differs from	m other specialties	in this group.			30 MILES / 60	MINUTES 7
			URBAN & SE	MI-URBAN	RURAL &	FRONTIER
			30 MILES / 60	30 MILES / 60 MINUTES		00 MINUTES
Provider Specialty Type	rovider Specialty Type # Unique # Uniqu		Percent of Members	Mean Distance from	Percent of Members	Mean Distance from
	Providers		within Access Standard	Member to Specialist	within Access Standard	Member to Specialist
Adult Day Care PT 55/PS 410/PC S	S5101 & S51	02				
FE Waiver Providers	141	156	100.0%	2.2	100.0%	10.1
Day Supports PT 55/PS 520/PC T2	2021					
IDD Waiver Providers	162	279	100.0%	1.7	100.0%	5.6

KanCare Managed Care Organization

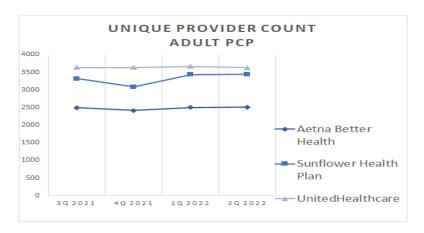
Network Access As of July 1, 2022

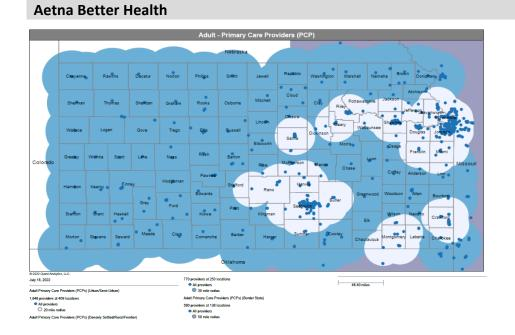
PHYSICIANS

Primary Care Providers (PCP)

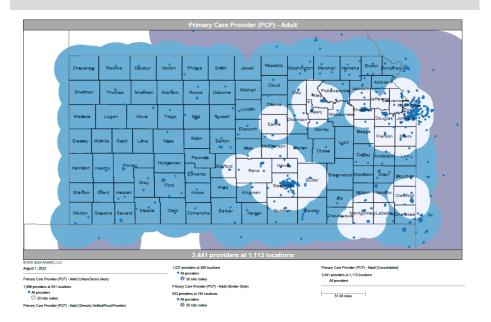
Quarterly Unique Provider Count

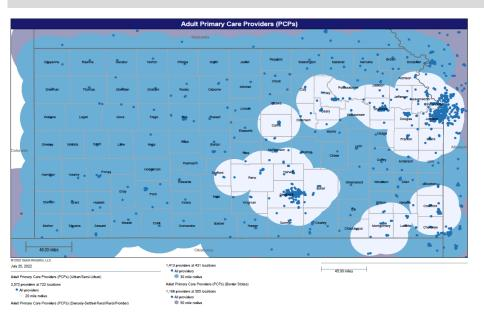
	3Q 2021	4Q 2021	1Q 2022	2Q 202
Aetna Better Health	2495	2421	2500	2509
Sunflower Health Plan	3319	3087	3435	3443
UnitedHealthcare	3635	3638	3667	3631





Sunflower Health Plan



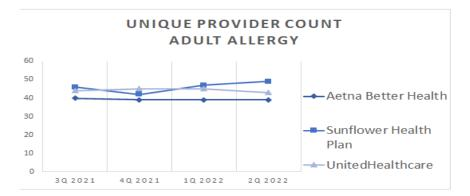


Allergy

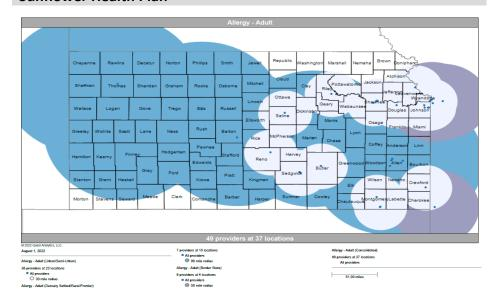
Quarterly Unique Provider Count

3Q 2021 4Q 2021 1Q 2022 2Q 2022

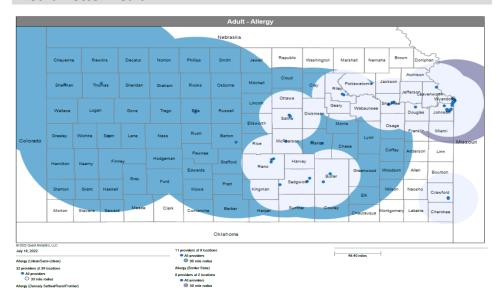
Aetna Better Health	40	39	39	39
Sunflower Health Plan	46	42	47	49
UnitedHealthcare	44	45	45	43

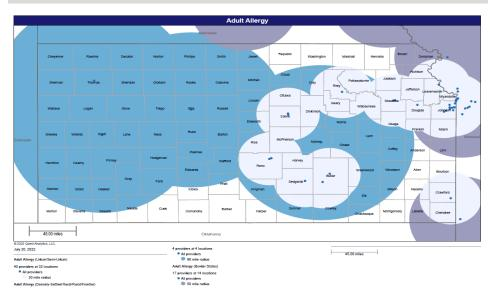


Sunflower Health Plan



Aetna Better Health





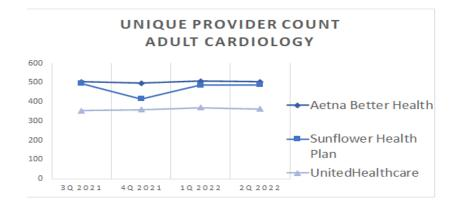


Cardiology

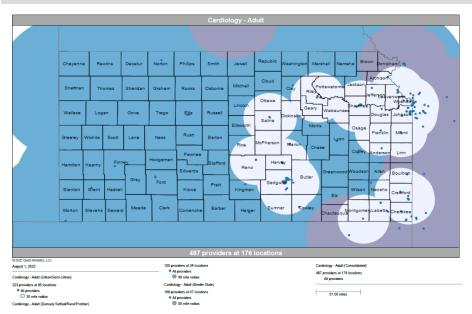
Quarterly Unique Provider Count

3Q 2021 4Q 2021Q 2022 2Q 2022

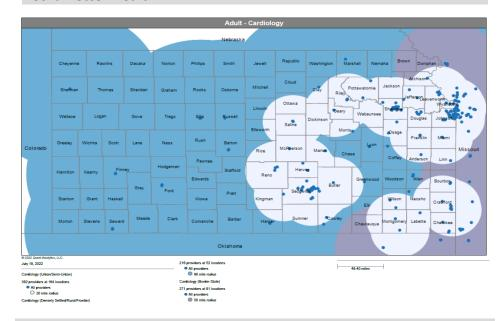
Aetna Better Health	503	496	507	503	
Sunflower Health Plan	494	415	486	487	
UnitedHealthcare	354	359	370	362	

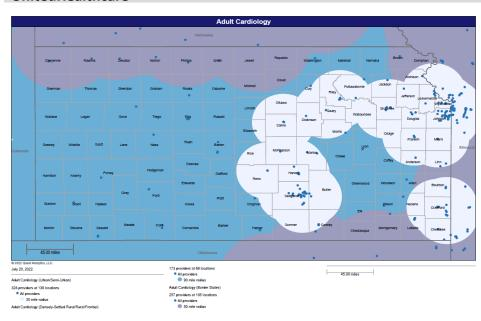


Sunflower Health Plan



Aetna Better Health





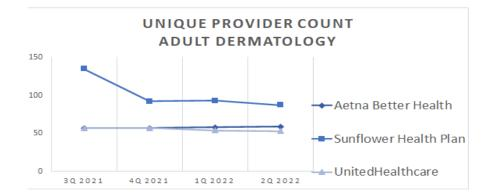


Dermatology

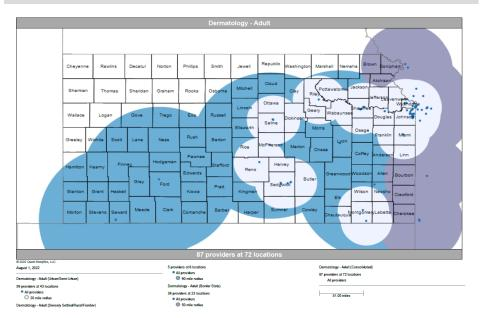
Quarterly Unique Provider Count

3Q 2021 4Q 2021 1Q 2022	. ZQ ZUZZ	4
-------------------------	-----------	---

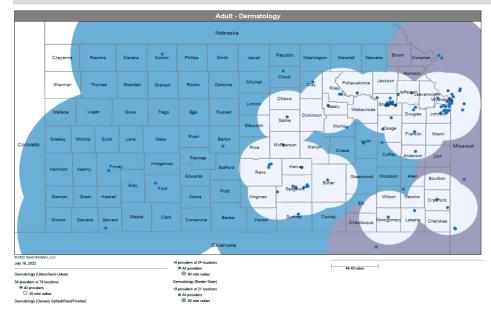
Aetna Better Health	57	57	58	59
Sunflower Health Plan	135	92	93	87
UnitedHealthcare	57	57	54	53

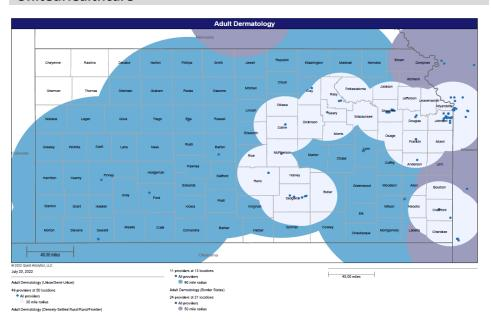


Sunflower Health Plan



Aetna Better Health





Gastroenterology

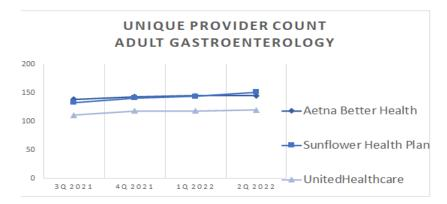
Quarterly Unique Provider Count

3Q 2021 4Q 2021 1Q 2022 2Q 2022

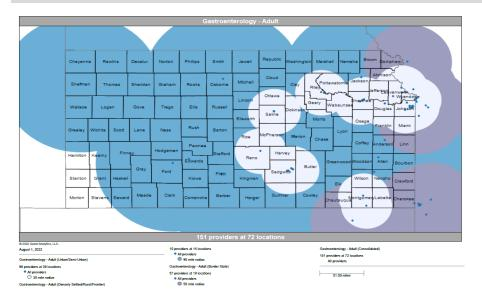
 Aetna Better Health
 139
 143
 145
 145

 Sunflower Health Plan
 133
 141
 144
 151

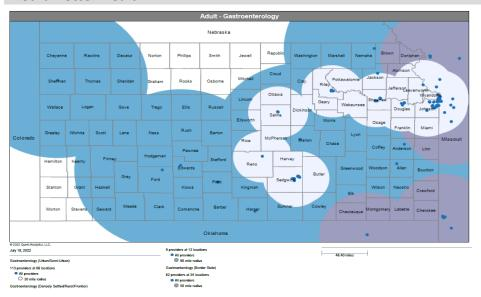
 UnitedHealthcare
 111
 118
 118
 120

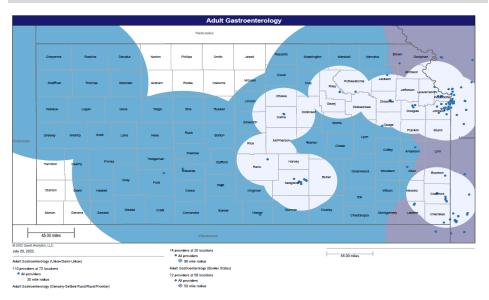


Sunflower Health Plan



Aetna Better Health





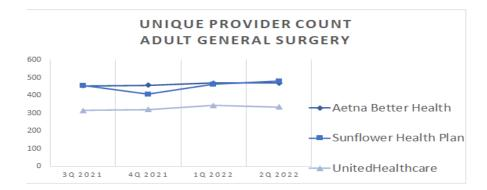


General Surgery

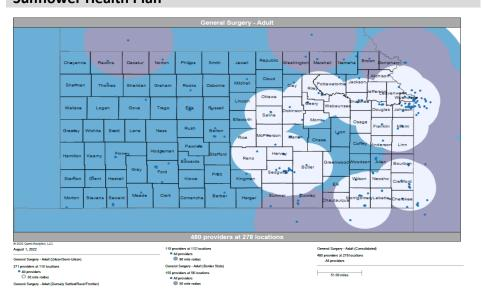
Quarterly Unique Provider Count

3Q 2021 4Q 2021 1Q 2022 2Q 2022

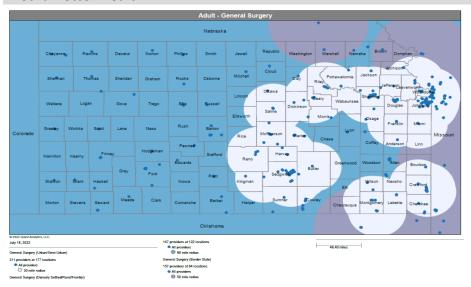
Aetna Better Health	453	457	469	470
Sunflower Health Plan	455	407	463	480
UnitedHealthcare	316	321	344	335

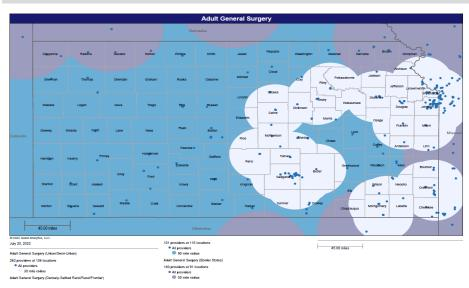


Sunflower Health Plan



Aetna Better Health





Hematology/Oncology

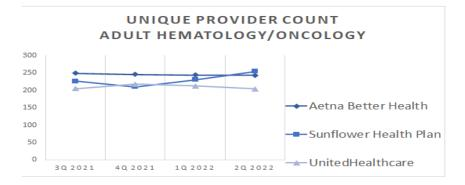
Quarterly Unique Provider Count

3Q 2021 4Q 2021 1Q 2022 2Q 2022

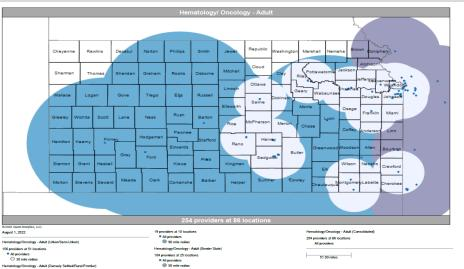
 Aetna Better Health
 249
 245
 244
 243

 Sunflower Health Plan
 226
 210
 230
 254

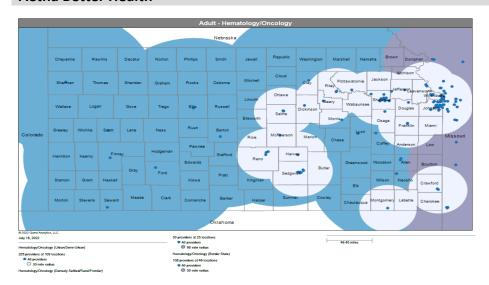
 UnitedHealthcare
 205
 217
 212
 204

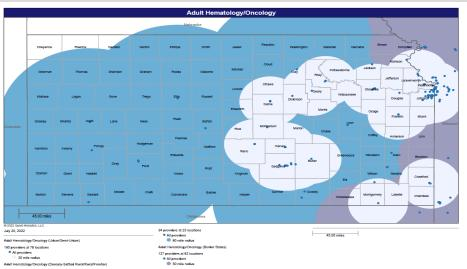


Sunflower Health Plan



Aetna Better Health





Nephrology

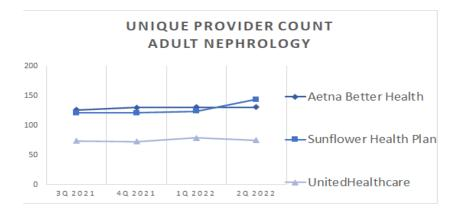
Quarterly Unique Provider Count

3Q 2021 4Q 2021 1Q 2022 2Q 2022

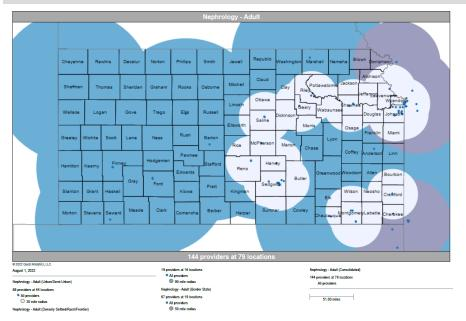
 Aetna Better Health
 126
 130
 131
 131

 Sunflower Health Plan
 121
 121
 124
 144

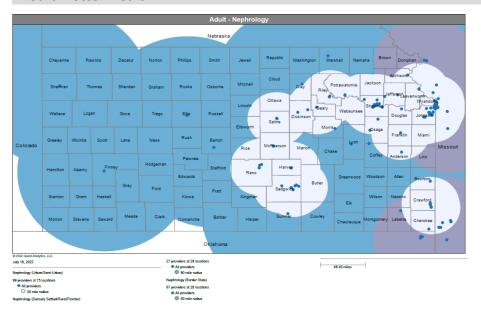
 UnitedHealthcare
 74
 73
 79
 75

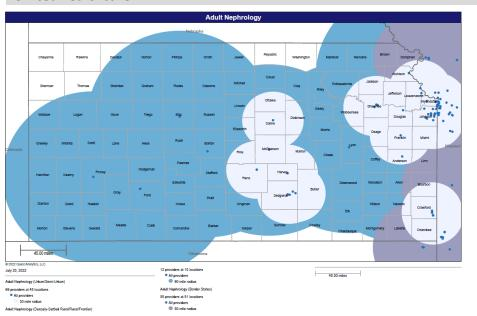


Sunflower Health Plan



Aetna Better Health





Neurology

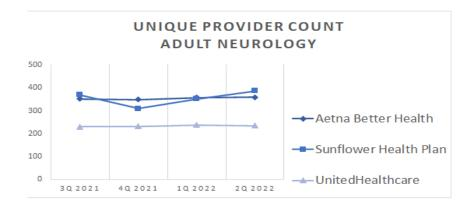
Quarterly Unique Provider Count

3Q 2021 4Q 2021 1Q 2022 2Q 2022

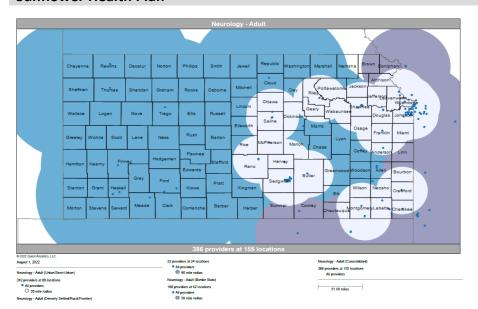
 Aetna Better Health
 352
 349
 358
 359

 Sunflower Health Plan
 369
 310
 352
 387

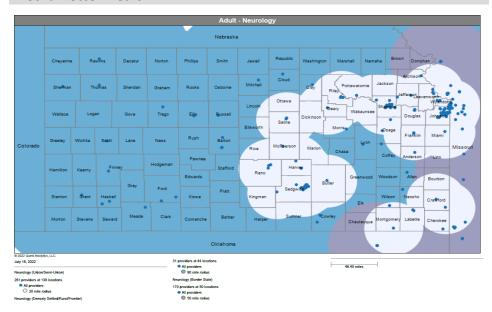
 UnitedHealthcare
 230
 232
 238
 235

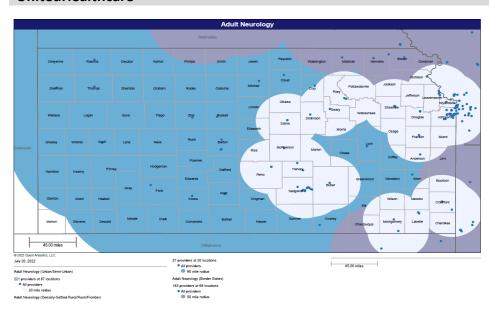


Sunflower Health Plan



Aetna Better Health



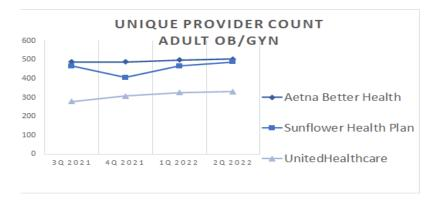


Obstetrics/Gynecology (OB/GYN)

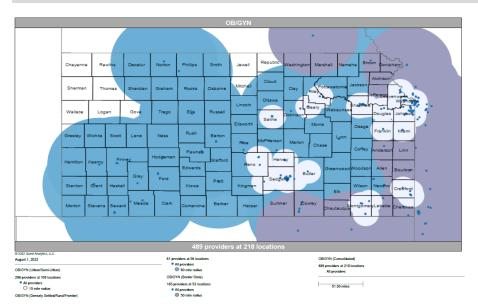
Quarterly Unique Provider Count

3Q 2021 4Q 2021 1Q 2022 2Q 2022

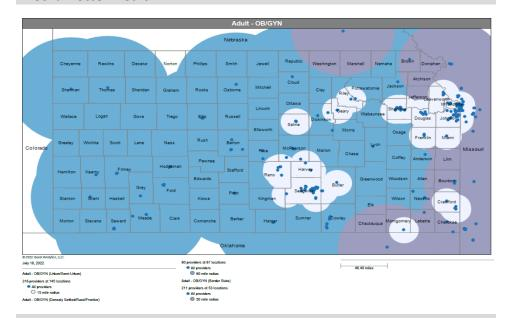
Aetna Better Health	488	489	499	503
Sunflower Health Plan	467	405	467	489
UnitedHealthcare	279	307	326	332

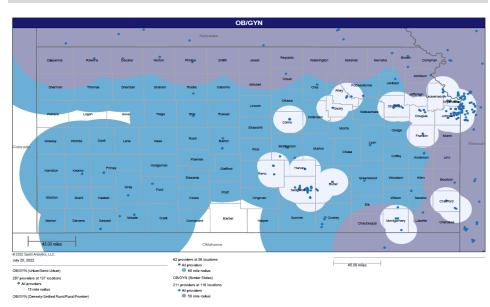


Sunflower Health Plan



Aetna Better Health





Ophthalmology

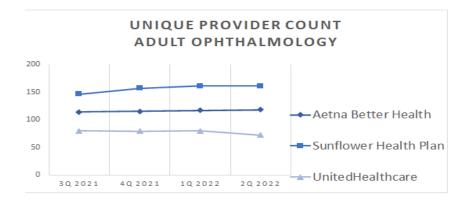
Quarterly Unique Provider Count

3Q 2021 4Q 2021 1Q 2022 2Q 2022

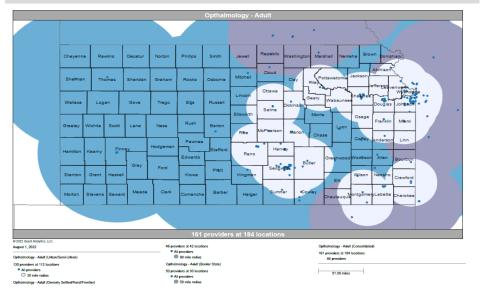
 Aetna Better Health
 114
 115
 117
 118

 Sunflower Health Plan
 146
 157
 161
 161

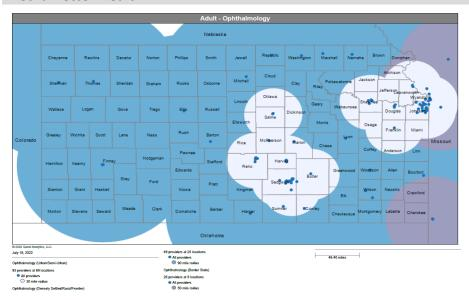
 UnitedHealthcare
 80
 79
 80
 72

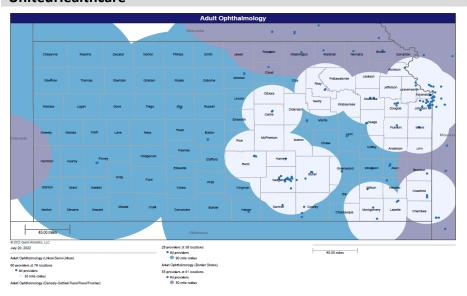


Sunflower Health Plan



Aetna Better Health



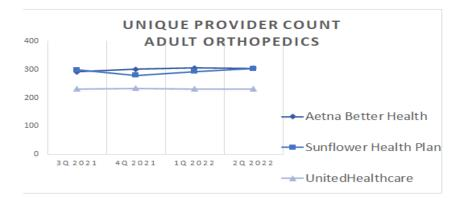


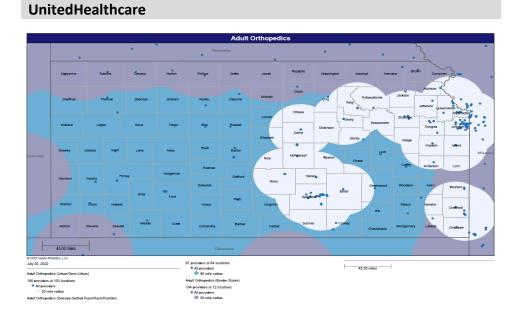
Orthopedics

Quarterly Unique Provider Count

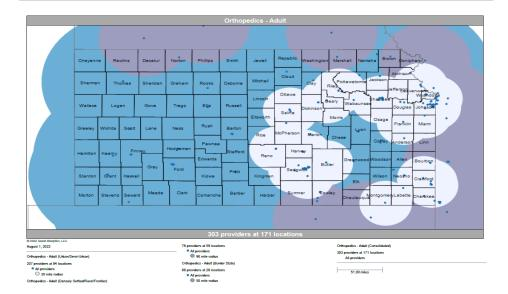
3Q 2021 4Q 2021 1Q 2022 2Q 2022

292 **Aetna Better Health** 301 306 305 Sunflower Health Plan 299 280 293 303 UnitedHealthcare 233 234 233 233

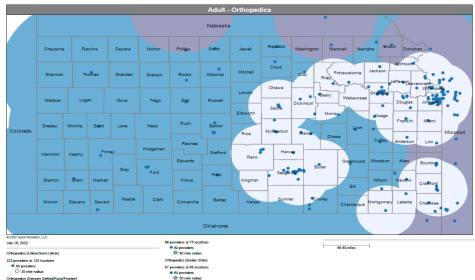




Sunflower Health Plan



Aetna Better Health



Otolaryngology

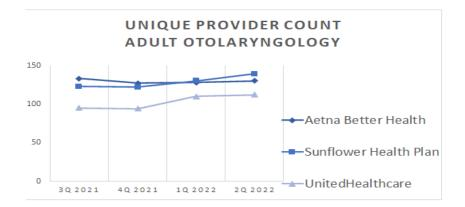
Quarterly Unique Provider Count

3Q 2021 4Q 2021 1Q 2022 2Q 2022

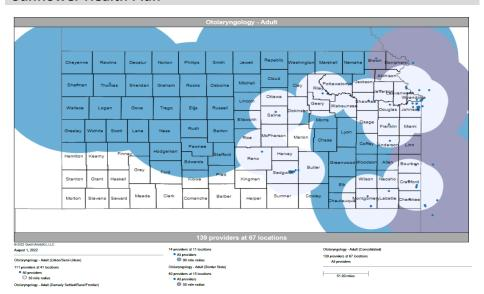
 Aetna Better Health
 133
 127
 128
 130

 Sunflower Health Plan
 123
 122
 130
 139

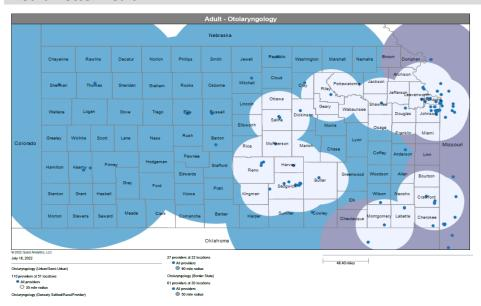
 UnitedHealthcare
 95
 94
 110
 112

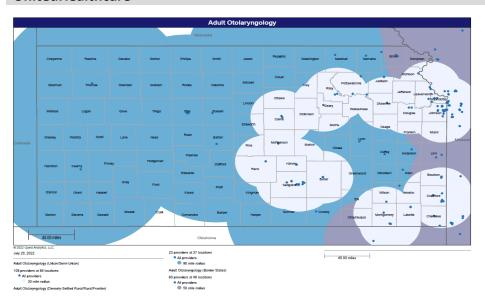


Sunflower Health Plan



Aetna Better Health



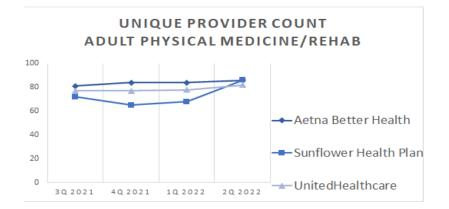


Physical Medicine/Rehab

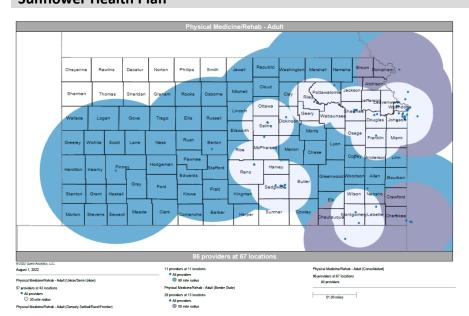
Quarterly Unique Provider Count

3Q 2021 4Q 2021 1Q 2022 2Q 2022

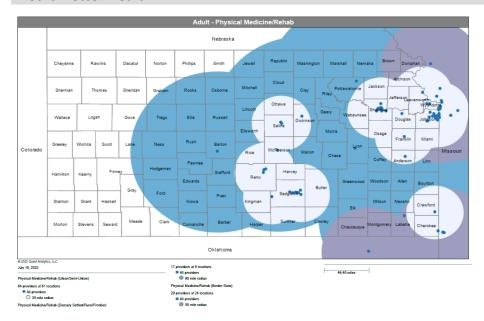
Aetna Better Health	81	84	84	86	
Sunflower Health Plan	72	65	68	86	
UnitedHealthcare	77	77	78	82	

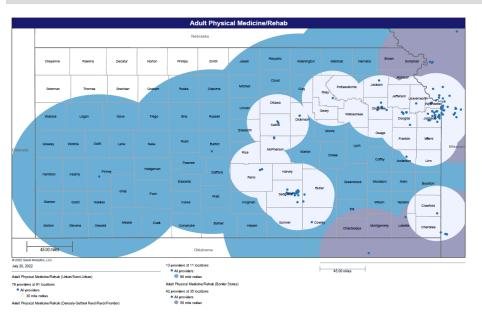


Sunflower Health Plan



Aetna Better Health





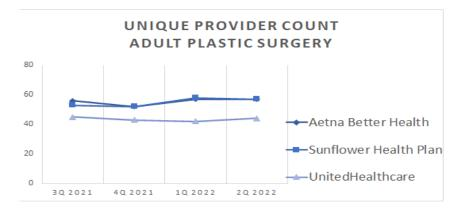


Plastic & Reconstructive Surgery

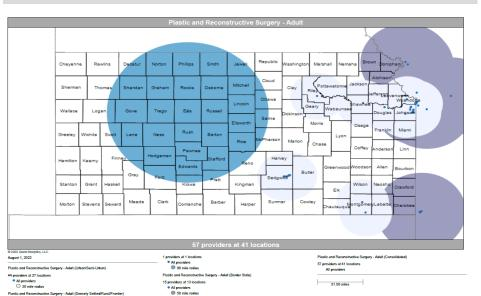
Quarterly Unique Provider Count

3Q 2021	4Q 2	021 10	2022 20	2022
---------	------	--------	---------	------

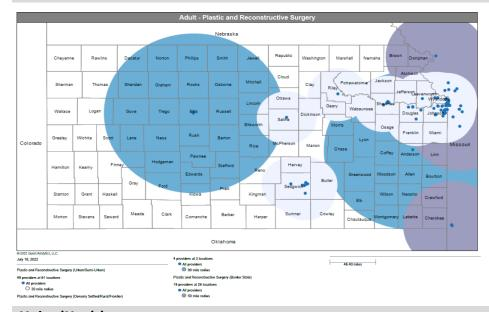
Aetna Better Health	56	52	57	57	
Sunflower Health Plan	53	52	58	57	
UnitedHealthcare	45	43	42	44	



Sunflower Health Plan

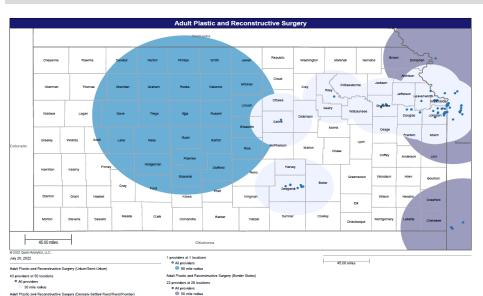


Aetna Better Health



UnitedHealthcare

Adult Plastic and Reconstructive Surgery (Densely-Settled Rural/Rural/



Podiatry

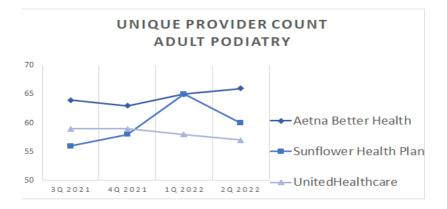
Quarterly Unique Provider Count

3Q 2021 4Q 2021 1Q 2022 2Q 2022

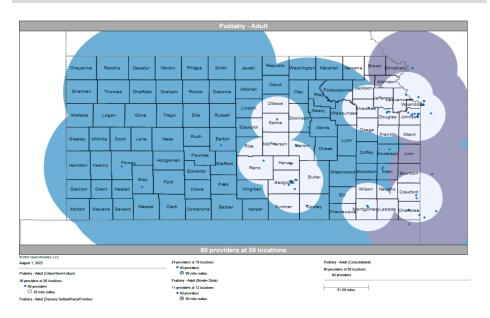
 Aetna Better Health
 64
 63
 65
 66

 Sunflower Health Plan
 56
 58
 65
 60

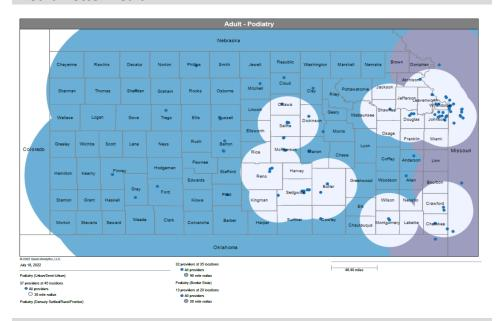
 UnitedHealthcare
 59
 59
 58
 57

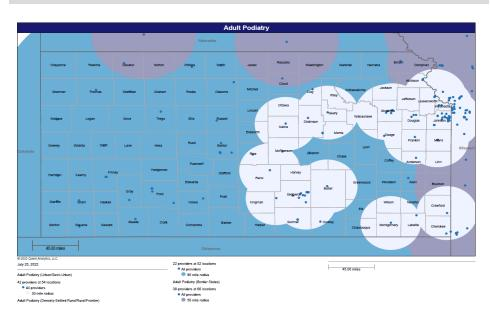


Sunflower Health Plan



Aetna Better Health



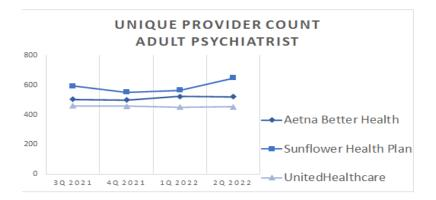


Psychiatrist

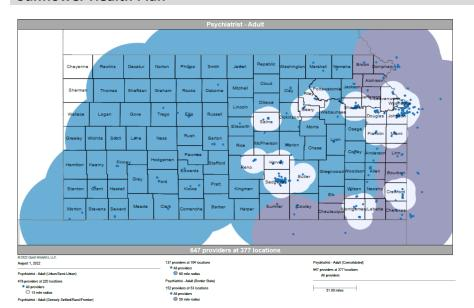
Quarterly Unique Provider Count

3Q 2021 4Q 2021 1Q 2022 2Q 2022

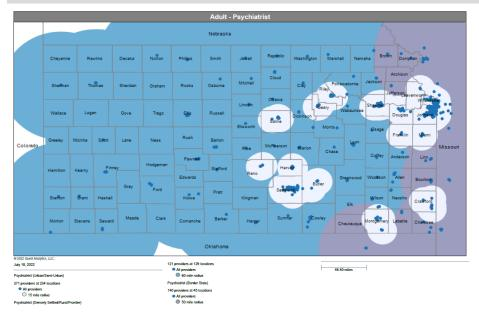
Aetna Better Health	504	499	524	522	
Sunflower Health Plan	594	551	564	647	
UnitedHealthcare	460	458	452	454	

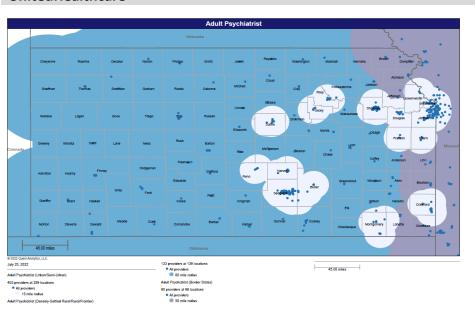


Sunflower Health Plan



Aetna Better Health







Pulmonary Disease

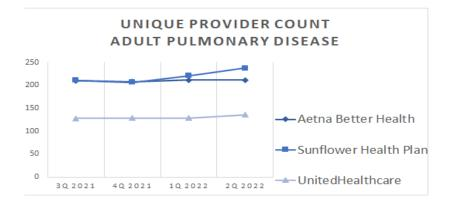
Quarterly Unique Provider Count

3Q 2021 4Q 2021 1Q 2022 2Q 2022

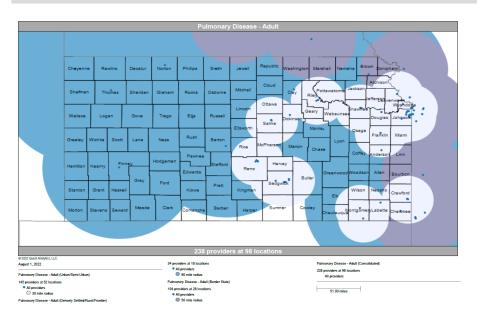
 Aetna Better Health
 210
 208
 212
 212

 Sunflower Health Plan
 211
 207
 221
 238

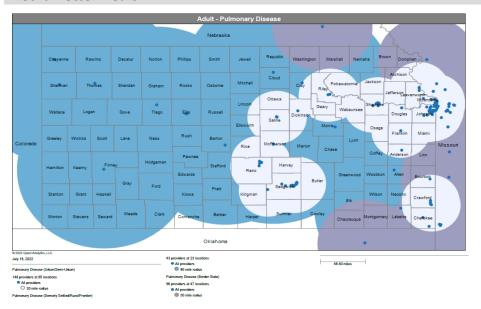
 UnitedHealthcare
 128
 129
 136

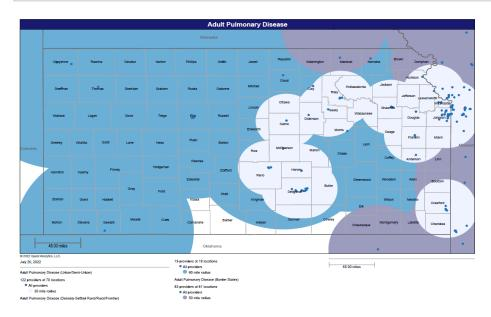


Sunflower Health Plan



Aetna Better Health





Urology

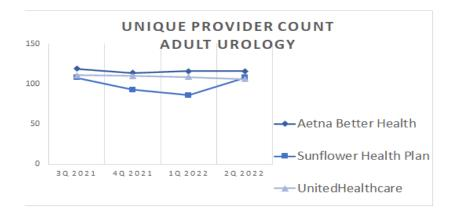
Quarterly Unique Provider Count

3Q 2021 4Q 2021 1Q 2022 2Q 2022

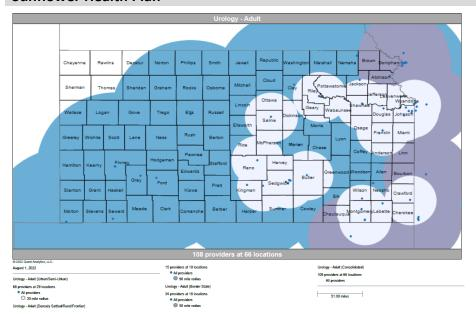
 Aetna Better Health
 119
 114
 116
 116

 Sunflower Health Plan
 108
 93
 86
 108

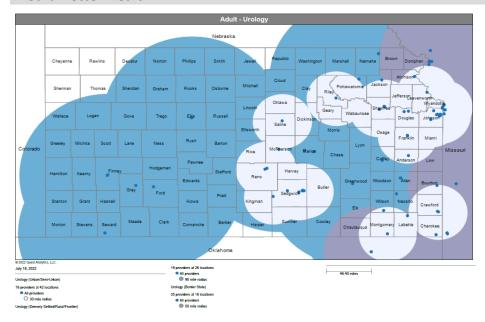
 UnitedHealthcare
 111
 110
 109
 106

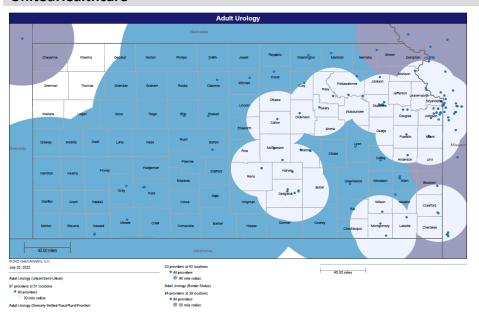


Sunflower Health Plan



Aetna Better Health





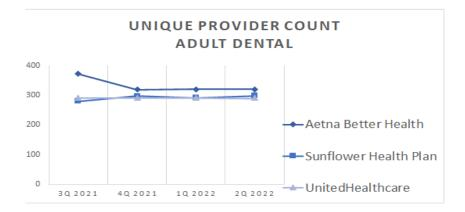


Dental Primary Care

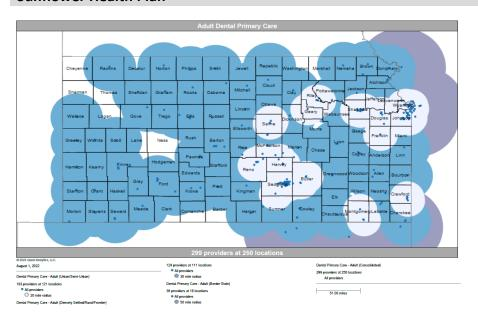
Quarterly Unique Provider Count

3Q 2021 4Q 2021 1Q 2022 2Q 2022

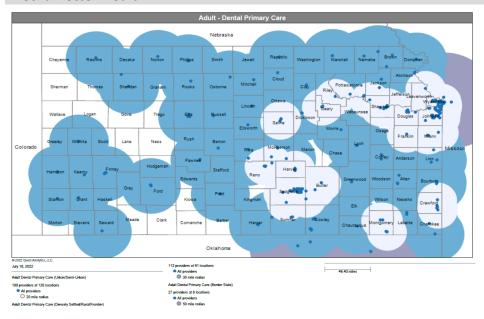
Aetna Better Health	372	319	320	320
Sunflower Health Plan	280	297	291	299
UnitedHealthcare	292	292	292	291




Sunflower Health Plan



Aetna Better Health







Behavioral Health

Behavioral Health

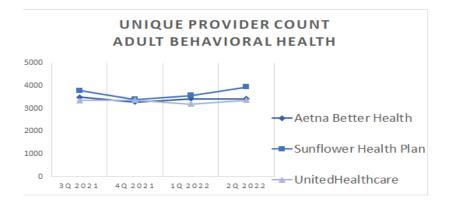
Quarterly Unique Provider Count

3Q 2021 4Q 2021 1Q 2022 2Q 2022

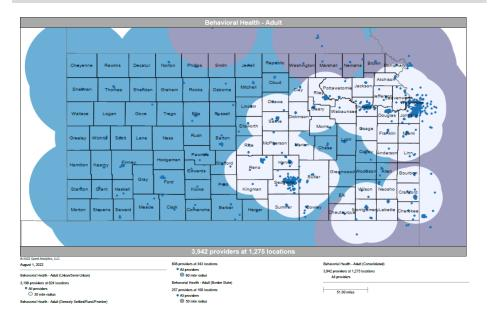
 Aetna Better Health
 3501
 3283
 3427
 3433

 Sunflower Health Plan
 3786
 3398
 3573
 3942

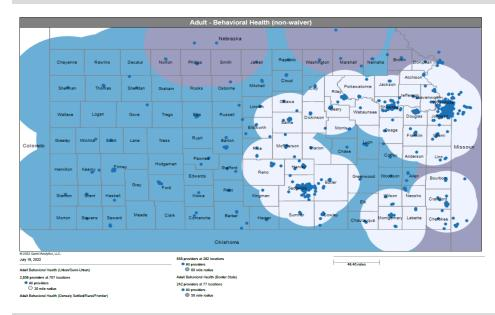
 UnitedHealthcare
 3360
 3368
 3201
 3363

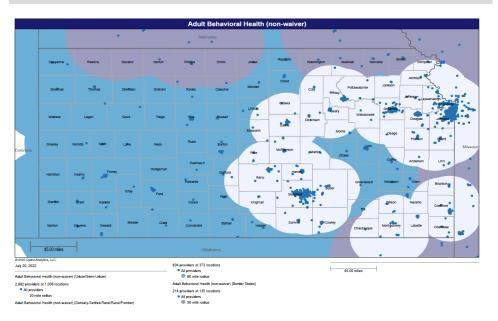


Sunflower Health Plan



Aetna Better Health







Network Access As of July 1, 2022

Description of Provider Types and Specialties

Provider Type/Specialty	Description
Primary Care Provider (PCP)	All KanCare members will select or be assigned to a PCP. The KanCare MCOs contract with PCPs to provide, to their members, primary care services including: • Basic diagnosis and treatment of common illnesses and medical conditions • Counseling and education on safe health behaviors, self-care skills, treatment options, and preventive services • Referrals to specialists for treatment and management of more complex conditions Family practitioners, general practitioners, internists, pediatricians, OB/GYNs, and other types of providers contracted to fulfill this purpose, may function as PCPs. In addition, physician assistants and nurse practitioners supporting the types of physicians listed above may function as PCPs. The access standard for urban and semi-urban counties is that a PCP be available within 20 miles of the member's residence. For rural and frontier counties, a PCP should be available within 30 miles of the member's residence.
Allergy	Allergists are doctors who specialize in diagnosis, treatment and management of allergies, asthma and immunologic disorders. The KanCare MCOs contract with allergists to provide these services to their members. The access standard for urban and semi-urban counties is that an allergist be available within 25 miles of the member's residence. For rural and frontier counties, an allergist should be available within 100 miles of the member's residence.
Cardiology	Cardiologists are doctors who specialize in diagnosing and treating diseases or conditions of the heart and blood vessels—the cardiovascular system. The KanCare MCOs contract with cardiologists and cardiovascular surgeons to provide these services to their members. The access standard for urban and semi-urban counties is that a cardiologist be available within 25 miles of the member's residence. For rural and frontier counties, a cardiologist should be available within 100 miles of the member's residence.
Dermatology	Dermatologists are doctors who specialize in diagnosis, treatment, and prevention of skin diseases or skin cancers. The KanCare MCOs contract with dermatologists to provide these services to their members. The access standard for urban and semi-urban counties is that a dermatologist be available within 25 miles of the member's residence. For rural and frontier counties, a dermatologist should be available within 100 miles of the member's residence.
Internal Medicine	Physicians specializing in internal medicine, internists, deal with the prevention, diagnosis, and treatment of adult diseases. The access standard for urban and semi-urban counties is that an internist be available within 25 miles of the member's residence. For rural and frontier counties, an internist should be available within 100 miles of the member's residence.
Gastroenterology	Gastroenterologists are doctors who specialize in diseases of the digestive tract. The KanCare MCOs contract with gastroenterologists to provide these services to their members. The access standard for urban and semi-urban counties is that a gastroenterologist be available within 25 miles of the member's residence. For rural and frontier counties, a gastroenterologist should be available within 100 miles of the member's residence.
General Surgery	A general surgeon is a physician who has been educated and trained in the diagnosis and preoperative, operative, and postoperative management of patient care. The KanCare MCOs contract with general surgeons to provide these services to their members. The access standard for urban and semi-urban counties is that a general surgeon be available within 25 miles of the member's residence. For rural and frontier counties, a general surgeon should be available within 100 miles of the member's residence.
Hematology/Oncology	Hematologists are doctors who specialize in diagnosis, treatment, and management of blood disorders. The KanCare MCOs contract with hematologists to provide these services to their members. The access standard for urban and semi-urban counties is that a hematologist be available within 25 miles of the member's residence. For rural and frontier counties, a hematologist should be available within 100 miles of the member's residence.

KanCare

KanCare Managed Care Organization Network Access As of July 1, 2022

ancarc	
Neonatology	Neonatologists are doctors who specialize in the treatment of newborn infants—especially premature and ill infants. The KanCare MCOs contract with neonatologists to provide these services to their members. The access standard for urban and semi-urban counties is that a neonatologist be available within 25 miles of the member's residence. For rural and frontier counties, a neonatologist should be available within 100 miles of the member's residence.
Nephrology	Nephrologists are doctors who specialize in diagnosis and management of kidney diseases. The KanCare MCOs contract with nephrologists to provide these services to their members. The access standard for urban and semi-urban counties is that a nephrologist be available within 25 miles of the member's residence. For rural and frontier counties, a nephrologist should be available within 100 miles of the member's residence.
Neurology	Neurologists are doctors who specialize in diagnosis and treatment of disorders of the nervous system. The KanCare MCOs contract with neurologists to provide these services to their members. The access standard for urban and semi-urban counties is that a neurologist be available within 25 miles of the member's residence. For rural and frontier counties, a neurologist should be available within 100 miles of the member's residence.
Neurosurgery	Neurosurgeons are doctors who specialize in brain and spinal surgery. The KanCare MCOs contract with neurosurgeons to provide these services to their members. The access standard for urban and semi-urban counties is that a neurosurgeon be available within 25 miles of the member's residence. For rural and frontier counties, a neurosurgeon should be available within 100 miles of the member's residence.
OB/GYN	An obstetrician/gynecologist (OB/GYN) is a physician who both delivers babies and treats diseases of the female reproductive organs. The KanCare MCOs contract with OB/GYNs, including specialists in maternal fetal medicine and certified nurse midwives, to provide these services to their members. The access standard for urban and semi-urban counties is that an OB/GYN be available within 15 miles of the member's residence. For rural and frontier counties, an OB/GYN should be available within 60 miles of the member's residence.
Ophthalmology	An ophthalmologist is a physician specializing in medical and surgical eye problems. Since ophthalmologists perform operations on eyes, they are both surgical and medical specialists. The KanCare MCOs contract with ophthalmologists to provide these services to their members. The access standard for urban and semi-urban counties is that an ophthalmologist be available within 25 miles of the member's residence. For rural and frontier counties, an ophthalmologist should be available within 100 miles of the member's residence.
Orthopedics	Orthopedists are doctors who specialize in disorders of the bones, ligaments, tendons and joints. The KanCare MCOs contract with orthopedists to provide these services to their members. The access standard for urban and semi-urban counties is that an orthopedist be available within 25 miles of the member's residence. For rural and frontier counties, an orthopedist should be available within 100 miles of the member's residence.
Otolaryngology	An otolaryngologist is a physician who specializes in the diagnosis and treatment of disorders of the head and neck. This specialty is more commonly known as ENT (ear, nose, and throat). The access standard for urban and semi-urban counties is that an otolaryngologist be available within 25 miles of the member's residence. For rural and frontier counties, an otolaryngologist should be available within 100 miles of the member's residence.
Physical Medicine/Rehab	Physical medicine and rehabilitation is an area of medicine that strives to restore and enhance function and quality of life to those with physical impairments or disabilities. A physician in this field, a physiatrist, specializes in restoring function to people with injuries to the muscles, bones, tissues, and nervous system (such as stroke patients). The access standard for urban and semi-urban counties is that a physiatrist be available within 25 miles of the member's residence. For rural and frontier counties, a physiatrist should be available within 100 miles of the member's residence.
Plastic & Reconstructive Surgery	A plastic surgeon specializes in the correction or restoration of form and function. Although cosmetic surgery is the most well-known type of plastic surgery, most plastic surgery is not cosmetic. Plastic surgeons deal with reconstructive surgery as well as the treatment of burns. The access standard for urban and semi-urban counties is that a plastic surgeon be available within 25 miles of the member's residence. For rural and frontier counties, a plastic surgeon should be available within 100 miles of the member's residence.



ancarc	
Podiatry	A podiatrist is a physician who specializes in the diagnosis and treatment of disorders of the foot, ankle, and lower extremities. The access standard for urban and semi-urban counties is that a podiatrist be available within 25 miles of the member's residence. For rural and frontier counties, a podiatrist should be available within 100 miles of the member's residence.
Psychiatrist	A psychiatrist is a physician who specializes in the prevention, diagnosis, and treatment of mental, addictive, and emotional disorders. The KanCare MCOs contract with psychiatrists to provide these services to their members. The access standard for urban and semi-urban counties is that a psychiatrist be available within 15 miles of the member's residence. For rural and frontier counties, a psychiatrist should be available within 60 miles of the member's residence.
Pulmonary Disease	A pulmonologist is a physician who diagnoses and treats diseases and conditions of the lungs and chest. Pulmonology often involves managing patients who need life support and mechanical ventilation. The access standard for urban and semi-urban counties is that a pulmonologist be available within 25 miles of the member's residence. For rural and frontier counties, a pulmonologist should be available within 100 miles of the member's residence.
Urology	Urology focuses on the urinary tract in males and females, and on the reproductive system in males. Urologists diagnose, treat, and manage patients with urological disorders. The organs covered by urology include the kidneys, ureters, urethra, urinary bladder, adrenal gland and the male reproductive organs. The access standard for urban and semi-urban counties is that a urologist be available within 25 miles of the member's residence. For rural and frontier counties, a urologist should be available within 100 miles of the member's residence.
Hospital	Hospitals are healthcare institutions that provide patient treatment by specialized staff and equipment. Hospitals most commonly provide overnight stays for people with serious or life threatening health problems, emergency care, and surgical care. The KanCare MCOs contract with hospitals to provide these services to their members. The access standard for both urban and rural counties is that a hospital be available within 30 miles of the member's residence.
Optometry	An optometrist is a health care professional who is licensed to provide primary eye care services. The KanCare MCOs contract with optometrists to provide these services to their members. The access standard for both urban and rural counties is that an optometrist be available within 30 minutes transport time of the member's residence. The plans have used 30 miles as a proxy for 30 minutes transport time.
Dental Primary Care	Dental primary care includes dental procedures or protocols that attempt to preserve oral hard tissues (teeth) and soft tissues (gums) in good health. Common examples of services include checkups, cleanings, fluoride treatment and sealants. The KanCare MCOs contract with dental providers, including general dentistry practitioners and pediatric dentists, to provide primary dental care services to their members. The access standard for urban and semi-urban counties is that dental primary care be available within 20 miles of the member's residence. For rural and frontier counties, dental primary care should be available within 30 miles of the member's residence.
Retail Pharmacy	Retail pharmacists are medical professionals who prepare and sell prescription drugs as directed by physicians. Pharmacists use their knowledge and training to counsel customers on the appropriate dosages as well as provide instructions concerning the safety of combining certain medications. The KanCare MCOs contract with retail pharmacies to provide these services to their members. The access standard for urban and semi-urban counties is that a retail pharmacy be available within 10 miles of the member's residence. For rural and frontier counties, a retail pharmacy should be available within 30 miles of the member's residence.
Behavioral Health	Behavioral healthcare refers to a continuum of services for individuals at risk of, or suffering from, mental, behavioral, or addictive disorders. The KanCare MCOs contract with behavioral health providers, including mental health and substance use disorder providers, to offer these services to their members. The access standard for urban and semi-urban counties is that behavioral health services be available within 30 miles of the member's residence. For densely-settled rural counties, behavioral health services should be available within 45 miles of the member's residence. For rural and frontier counties, behavioral health services should be available within 60 miles of the member's residence. The KanCare MCOs were instructed to exclude Community Mental Health Centers (CMHCs), Psychiatric Residential Treatment Facilities (PRTFs), and Regional Alcohol and Drug Assessment Centers (RADACs) when creating these maps, as all of these providers must be in network for all plans due to the nature of service they provide.