

GEO-ACCESS MAPS

For 3rd Quarter, 2022

The following Geo-Access maps are generated by the KanCare Managed Care Organizations (MCOs) each quarter and illustrate the geographical coverage of providers throughout the state for specific provider types. The format for the maps has been updated to reflect changes with KanCare 2.0 and in accordance with the Medicaid and CHIP Managed Care Final Rule.

The Geographic Mapping Reports allow KDHE to evaluate the growth of the network, identify gaps in coverage, monitor MCO compliance with the KanCare Network Adequacy Standards, and provide constructive feedback to the MCOs.

The provider categories included in the maps are listed below:

- Adult Primary Care Providers (PCPs)
- Pediatric Primary Care Providers (PCPs)
- OB/GYN
- Adult Behavioral Health (non-waiver)

- Pediatric Behavioral Health (non-waiver)
- Adult Specialists
- Pediatric Specialists
- Hospital

- Pharmacy
- Dental and Vision
- Ancillary Services
- HCBS (fixed-site)

Each map identifies the specialty and—where applicable—population for the service identified. Only providers contracted for the specified service are shown, including providers in border states. Provider service locations are identified on each map as a small dot and colored circles are used to represent the radius in miles from each provider service location (for the identified urban-rural classification). The size of each circle corresponds to distance requirements identified in the network standards.

For each map, a count will display the number of unique providers and locations. In some instances, many providers practice in a single location. Providers may also have multiple practice locations.

The index below identifies the classification indicators used in the maps. For all maps, the following scale is used.







KanCare Managed Care Organization Mapped Provider Count Report Aetna Better Health

		URBAN & SEMI-URBAN		RURAL & FRONTIER		
Provider Specialty Type	# Unique Providers	# Unique Locations	Percent of Members within Access Standard	Mean Distance from Member to Provider Type	Percent of Members within Access Standard	Mean Distance from Member to Provider Type
Primary Care Physicians			20 MILES / 40	O MINUTES	30 MILES / 4	5 MINUTES
Adult Primary Care Providers	2503	823	100.0%	1.5	100.0%	3.9
Pediatric Primary Care Providers	3119	860	100.0%	1.6	100.0%	3.9
OB/GYN			15 MILES / 30) MINUTES	60 MILES / 9	0 MINUTES
OB/GYN	503	268	99.9%	3.1	100.0%	13.1
Behavioral Health			30 MILES / 60	MINUTES	60 MILES / 9	0 MINUTES
Adult Behavioral Health	3426	1100	100.0%	1.3	100.0%	5.6
Pediatric Behavioral Health	4034	1118	100.0%	1.4	100.0%	5.6
Specialist ADULT SPECIALIST			30 MILES / 60) MINUTES	90 MILES / 1.	35 MINUTES
Allergy	40	55	97.6%	8.0	100.0%	37.3
Cardiology	509	302	100.0%	2.9	100.0%	15.5
Dermatology	59	123	100.0%	4.7	100.0%	20.3
Gastroenterology	144	115	100.0%	7.5	99.7%	40.4
General Surgery	468	368	100.0%	3.0	100.0%	7.7
Hematology/Oncology	244	192	100.0%	4.1	100.0%	18.2
Nephrology	136	165	100.0%	4.7	100.0%	24.8
Neurology	358	241	100.0%	3.9	100.0%	14.6
Ophthalmology	118	104	100.0%	6.3	100.0%	24.8
Orthopedics	301	256	100.0%	3.2	100.0%	10.3
Otolaryngology	130	106	100.0%	5.3	100.0%	26.6
Physical Medicine/Rehab	87	99	100.0%	6.4	90.6%	50.4
Plastic and Reconstructive Surgery	57	95	96.8%	9.2	92.3%	55.8
Podiatry	63	100	100.0%	6.2	100.0%	21.0
Psychiatrist	528	427	100.0%	2.2	100.0%	7.7
NOTE: The standard for this specialty differs from	m other specialtie	s in this group.	15 MILES / 30 I	MINUTES 1	60 MILES / 90	MINUTES 1
Pulmonary Disease	212	158	100.0%	5.5	100.0%	27.1
Urology	115	87	100.0%	6.2	99.8%	24.4



KanCare Managed Care Organization Mapped Provider Count Report Aetna Better Health

		URBAN & SEI	URBAN & SEMI-URBAN		RURAL & FRONTIER	
Provider Specialty Type	# Unique Providers	# Unique Locations	Percent of Members within Access Standard	Mean Distance from Member to Provider Type	Percent of Members within Access Standard	Mean Distance from Member to Provider Type
PEDIATRIC SPECIALIST			30 MILES / 60	30 MILES / 60 MINUTES 90 MILES / 135 MINUTES		
Allergy	40	56	98.1%	7.9	100.0%	41.7
Cardiology	509	302	100.0%	3.2	100.0%	15.3
Dermatology	59	123	100.0%	4.9	100.0%	19.8
Gastroenterology	144	115	100.0%	7.3	99.7%	43.6
General Surgery	466	367	100.0%	3.3	100.0%	7.6
Hematology/Oncology	244	192	100.0%	4.3	100.0%	17.3
Neonatology	57	26	97.3%	12.3	66.8%	96.1
Nephrology	136	165	100.0%	4.7	100.0%	27.0
Neurology	358	241	100.0%	4.1	100.0%	15.1
Ophthalmology	118	104	100.0%	5.9	100.0%	27.1
Orthopedics	302	257	100.0%	3.4	100.0%	10.4
Otolaryngology	130	106	100.0%	5.5	100.0%	29.7
Physical Medicine/Rehab	87	99	100.0%	6.3	84.9%	61.1
Plastic and Reconstructive Surgery	57	95	97.3%	8.6	86.9%	65.6
Podiatry	63	100	100.0%	6.2	100.0%	22.3
Psychiatrist	526	427	100.0%	2.4	100.0%	7.8
NOTE: The standard for this specialty differs from	m other specialtie	s in this group.	15 MILES / 30 MINUTES 夰		60 MILES / 90 MINUTES 🅂	
Pulmonary Disease	212	158	100.0%	5.5	100.0%	29.7
Urology	115	87	100.0%	6.4	99.6%	23.8
Hospital			30 MILES / 60	O MINUTES	60 MILES / 90 MINUTES	
Hospital	145	149	100.0%	4.6	100.0%	7.0
Pharmacy			10 MILES / 20	MINUTES	30 MILES / 4	5 MINUTES
Pharmacy	686	682	99.9%	1.6	100.0%	4.2
Vision			30 MILES / 60	MINUTES	60 MILES / 9	0 MINUTES
Optometry	405	302	100.0%	2.0	100.0%	8.5
Dental			20 MILES / 40	MINUTES	30 MILES /45 MINUTES	
Adult Dental Primary Care	321	225	100.0%	2.6	97.9%	9.2
Pediatric Dental Primary Care	377	253	100.0%	2.5	97.5%	9.0



IDD Waiver Providers

126

141

KanCare Managed Care Organization Mapped Provider Count Report Aetna Better Health

			URBAN & SEI	MI-URBAN	RURAL & F	RONTIER
Provider Specialty Type	# Unique Providers	# Unique Locations	Percent of Members within Access Standard	Mean Distance from Member to Provider	Percent of Members within Access Standard	Mean Distance from Member to Provider
			22.54	Tvpe		Tvpe
Ancillary Services			30 MILES / 60	MINUTES	60 MILES / 9	O MINUTES
Physical Therapy	660	238	100.0%	3.1	98.8%	15.5
Occupational Therapy	221	125	100.0%	4.2	92.7%	31.1
Speech Therapy	235	118	97.6%	6.7	92.7%	36.8
X-Ray	161	166	100.0%	4.2	100.0%	7.0
Lab	188	197	100.0%	4.4	100.0%	6.5
NOTE: The standard for this specialty differs	from other specialties	s in this group.	•		30 MILES / 60	MINUTES 🛧
			URBAN & SEI	MI-URBAN	RURAL &	FRONTIER
			30 MILES / 60	MINUTES	60 MILES / 10	00 MINUTES
Provider Specialty Type	# Unique Providers	# Unique Locations	Percent of Members within Access Standard	Mean Distance from Member to Specialist	Percent of Members within Access Standard	Mean Distance from Member to Specialist
Adult Day Care PT 55/PS 410/PG	C S5101 & S510)2				
FE Waiver Providers	143	150	100.0%	4.1	100.0%	12.7
Day Supports PT 55/PS 520/PC	T2021					

100.0%

3.5

100.0%

17.1



KanCare Managed Care Organization Mapped Provider Count Report Sunflower State Health Plan

			URBAN & SEI	MI-URBAN	RURAL & I	RONTIER
Provider Specialty Type	# Unique Providers	# Unique Locations	Percent of Members within Access Standard	Mean Distance from Member to Provider Type	Percent of Members within Access Standard	Mean Distance from Member to Provider Type
Primary Care Physicians			20 MILES / 40	O MINUTES	30 MILES / 4	5 MINUTES
Adult Primary Care Providers	3,506	1,141	100.0%	1.3	100.0%	2.9
Pediatric Primary Care Providers	4,277	1,188	100.0%	1.4	100.0%	3.2
OB/GYN			15 MILES / 30	O MINUTES	60 MILES / 9	0 MINUTES
OB/GYN	466	216	99.9%	3.2	98.9%	15.5
Behavioral Health			30 MILES / 60	O MINUTES	60 MILES / 9	0 MINUTES
Adult Behavioral Health	3,059	1,274	100.0%	1.2	100.0%	5.3
Pediatric Behavioral Health	3,992	1,304	100.0%	1.2	100.0%	5.4
Specialist						
ADULT SPECIALIST			30 MILES / 60	O MINUTES	90 MILES / 1	35 MINUTES
Allergy	38	35	100.0%	6.8	100.0%	34.1
Cardiology	469	178	100.0%	4.1	100.0%	18.3
Dermatology	78	69	100.0%	6.6	97.0%	39.2
Gastroenterology	125	74	100.0%	6.4	99.8%	35.9
General Surgery	447	280	100.0%	3.4	100.0%	8.7
Hematology/Oncology	223	93	100.0%	5.0	100.0%	23.5
Nephrology	119	78	100.0%	5.7	100.0%	26.9
Neurology	365	161	100.0%	4.6	100.0%	22.2
Ophthalmology	151	184	100.0%	3.3	100.0%	16.3
Orthopedics	292	182	100.0%	3.7	100.0%	11.2
Otolaryngology	121	72	100.0%	5.6	100.0%	35.3
Physical Medicine/Rehab	70	65	100.0%	6.0	99.2%	34.5
Plastic and Reconstructive Surgery	48	42	92.0%	15.0	94.1%	57.4
Podiatry	62	63	99.9%	6.8	100.0%	28.1
Psychiatrist*	537	328	99.9%	2.2	99.9%	11.9
*NOTE: The standard for this specialty differs fro	om other specialtie	es in this group.	15 MILES / 30	O MINUTES	60 MILES / 9	0 MINUTES
Pulmonary Disease	219	98	100.0%	5.4	100.0%	28.2
Urology	100	65	100.0%	6.5	99.7%	28.5



KanCare Managed Care Organization Mapped Provider Count Report Sunflower State Health Plan

			URBAN & SEMI-URBAN		RURAL & FRONTIER	
Provider Specialty Type	# Unique Providers	# Unique Locations	Percent of Members within Access Standard	Mean Distance from Member to Provider Type	Percent of Members within Access Standard	Mean Distance from Member to Provider Type
PEDIATRIC SPECIALIST			30 MILES / 60	O MINUTES	90 MILES / 1	35 MINUTES
Allergy	40	37	100.0%	6.8	100.0%	37.1
Cardiology	473	181	100.0%	4.2	100.0%	19.0
Dermatology	78	69	100.0%	6.5	97.0%	38.6
Gastroenterology	128	75	100.0%	6.3	99.8%	38.4
General Surgery	452	282	100.0%	3.6	100.0%	8.7
Hematology/Oncology	225	94	100.0%	5.3	100.0%	24.3
Neonatology	83	26	90.9%	14.3	67.6%	93.1
Nephrology	119	78	100.0%	5.7	100.0%	26.0
Neurology	366	162	100.0%	4.8	100.0%	23.0
Ophthalmology	151	184	100.0%	3.4	100.0%	19.0
Orthopedics	293	182	100.0%	3.9	100.0%	11.4
Otolaryngology	122	73	100.0%	5.7	100.0%	33.9
Physical Medicine/Rehab	70	65	100.0%	5.9	99.1%	35.8
Plastic and Reconstructive Surgery	49	42	92.2%	14.2	90.6%	63.7
Podiatry	65	64	99.9%	6.7	100.0%	29.0
Psychiatrist*	541	330	99.9%	2.3	99.8%	11.9
*NOTE: The standard for this specialty differs fr	om other specialti	es in this group.	15 MILES / 30	O MINUTES	60 MILES / 9	00 MINUTES
Pulmonary Disease	220	99	100.0%	5.4	100.0%	29.7
Urology	100	65	100.0%	6.6	99.8%	29.1
Hospital			30 MILES / 60	O MINUTES	60 MILES / 90 MINUTES	
Hospital	278	332	100.0%	3.2	100.0%	5.3
Pharmacy			10 MILES / 20	O MINUTES	30 MILES / 4	5 MINUTES
Pharmacy	637	627	99.8%	1.5	100.0%	3.8
Vision			30 MILES / 60	O MINUTES	60 MILES / 9	00 MINUTES
Optometry	475	423	100.0%	1.8	100.0%	6.6
Dental			20 MILES / 40	O MINUTES	30 MILES /4	5 MINUTES
Adult Dental Primary Care	309	256	100.0%	2.9	99.9%	8.2
Pediatric Dental Primary Care	234	154	100.0%	3.0	89.5%	18.6
· ·			i .	· · · · · · · · · · · · · · · · · · ·		



KanCare Managed Care Organization Mapped Provider Count Report Sunflower State Health Plan

			URBAN & SEI	MI-URBAN	RURAL & I	FRONTIER
Provider Specialty Type	# Unique	# Unique Locations	Percent of Members	Mean Distance from	Percent of Members	Mean Distance from
	Providers		within Access Standard	Member to Provider	within Access Standard	Member to Provider
				Туре		Туре
Ancillary Services			30 MILES / 60	MINUTES	60 MILES / S	90 MINUTES
Physical Therapy	856	403	100.0%	2.5	100.0%	5.0
Occupational Therapy	379	277	100.0%	2.7	100.0%	8.2
Speech Therapy	301	169	100.0%	3.6	100.0%	21.6
X-Ray	201	208	100.0%	4.0	100.0%	8.2
Lab*	206	220	100.0%	4.1	100.0%	8.8
*NOTE: The standard for this specialty differs from other specialties in this group.			•		30 MILES / 6	60 MINUTES

			URBAN & SEI	URBAN & SEMI-URBAN		& FRONTIER
			30 MILES / 60	MINUTES	60 MILES / 100 MINUTES	
Provider Specialty Type	# Unique Providers	# Unique Locations	Percent of Members within Access Standard	Mean Distance from Member to Specialist	Percent of Members within Access Standard	Mean Distance from Member to Specialist
Adult Day Care PT 55/PS 410/PC S5:	101 & S51	.02				
FE Waiver Providers	174	185	100.0%	2.0	100.0%	10.0
Day Supports PT 55/PS 520/PC T2021						
IDD Waiver Providers	174	265	100.0%	2.4	100.0%	9.6



KanCare Managed Care Organization Mapped Provider Count Report United HealthCare

Xancarc		URBAN & SEMI-URBAN		RURAL & FRONTIER		
Provider Specialty Type	# Unique Providers	# Unique Locations	Percent of Members within Access Standard	Mean Distance from Member to Provider Type	Percent of Members within Access Standard	Mean Distance from Member to Provide Type
Primary Care Physicians			20 MILES / 40		30 MILES / 4	
Adult Primary Care Providers	3695	1176	100.0%	0.9	100.0%	2.1
Pediatric Primary Care Providers	3926	1179	100.0%	1.0	100.0%	2.3
OB/GYN			15 MILES / 30	MINUTES	60 MILES / 9	0 MINUTES
OB/GYN	329	194	99.9%	2.6	100.0%	11.5
Behavioral Health			30 MILES / 60	MINUTES	PO IVIILES / S	U IVIINU I ES
Adult Behavioral Health	3462	1398	100.0%	0.9	100.0%	4.0
Pediatric Behavioral Health	4084	1450	100.0%	0.9	100.0%	4.2
Specialist						
ADULT SPECIALIST			30 MILES / 60	MINUTES	90 MILES / 13	35 MINUTES
Allergy	38	34	97.6%	6.8	100.0%	39.4
Cardiology	373	210	100.0%	2.8	100.0%	10.3
Dermatology	55	65	99.8%	5.4	99.7%	22.8
Gastroenterology	121	91	100.0%	4.6	95.4%	41.1
General Surgery	329	239	100.0%	2.6	100.0%	6.9
Hematology/Oncology	209	105	100.0%	3.5	100.0%	16.6
Nephrology	78	56	99.5%	5.9	99.7%	25.2
Neurology	236	120	100.0%	3.3	100.0%	17.2
Ophthalmology	72	117	100.0%	3.0	100.0%	17.2
Orthopedics	233	169	100.0%	2.9	100.0%	8.9
Otolaryngology	111	102	100.0%	3.7	100.0%	18.6
Physical Medicine/Rehab	77	96	100.0%	4.4	99.1%	29.5
Plastic and Reconstructive Surgery	43	50	98.5%	7.8	92.9%	55.9
Podiatry	54	76	100.0%	4.3	100.0%	19.2
Psychiatrist	469	408	99.9%	1.7	100.0%	6.3
NOTE: The standard for this specialty differs fro	m other specialties	in this group.	15 MILES / 30 I	MINUTES 1	60 MILES / 90 MINUTES 夰	
Pulmonary Disease	140	93	100.0%	4.4	100.0%	24.5
Urology	105	102	100.0%	3.7	100.0%	10.9



KanCare Managed Care Organization Mapped Provider Count Report *United HealthCare*

			URBAN & SEI	URBAN & SEMI-URBAN		RURAL & FRONTIER	
Provider Specialty Type	# Unique Providers	# Unique Locations	Percent of Members within Access Standard	Mean Distance from Member to Provider Type	Percent of Members within Access Standard	Mean Distance from Member to Provider Type	
PEDIATRIC SPECIALIST			30 MILES / 60		90 MILES / 13		
Allergy	38	34	98.1%	6.7	100.0%	41.8	
Cardiology	371	208	100.0%	2.9	100.0%	10.3	
Dermatology	55	65	99.8%	5.3	99.7%	21.4	
Gastroenterology	121	91	100.0%	4.5	93.6%	47.9	
General Surgery	329	239	100.0%	2.7	100.0%	7.1	
Hematology/Oncology	209	105	100.0%	3.6	100.0%	15.9	
Neonatology	76	30	97.8%	8.1	68.6%	87.3	
Nephrology	76	55	99.6%	5.6	99.7%	23.6	
Neurology	236	120	100.0%	3.5	100.0%	19.0	
Ophthalmology	128	148	100.0%	2.9	100.0%	19.1	
Orthopedics	233	169	100.0%	3.1	100.0%	8.8	
Otolaryngology	111	102	100.0%	3.9	100.0%	22.4	
Physical Medicine/Rehab	77	96	100.0%	4.4	99.3%	30.5	
Plastic and Reconstructive Surgery	43	50	98.7%	7.3	90.6%	61.9	
Podiatry	54	76	100.0%	4.2	100.0%	18.8	
Psychiatrist	469	408	99.9%	1.8	100.0%	6.3	
NOTE: The standard for this specialty differs from	m other specialtie	s in this group.	15 MILES / 30 MINUTES 夰		60 MILES / 90 MINUTES 夰		
Pulmonary Disease	140	93	100.0%	4.4	100.0%	24.6	
Urology	105	102	100.0%	3.8	100.0%	10.8	
Hospital			30 MILES / 60	O MINUTES	60 MILES / 90 MINUTES		
Hospital	219	205	100.0%	2.8	100.0%	4.8	
Pharmacy			10 MILES / 20	O MINUTES	30 MILES / 4	5 MINUTES	
Pharmacy	682	653	99.9%	1.2	100.0%	3.1	
Vision			30 MILES / 60	O MINUTES	60 MILES / 9	0 MINUTES	
Optometry	469	489	100.0%	1.3	100.0%	4.9	
Dental			20 MILES / 40	MINUTES	30 MILES /45 MINUTES		
Adult Dental Primary Care	293	186	100.0%	2.3	93.5%	10.3	
Pediatric Dental Primary Care	358	231	100.0%	2.2	98.0%	8.0	



KanCare Managed Care Organization Mapped Provider Count Report *United HealthCare*

		URBAN & SEI	MI-URBAN	RURAL & I	FRONTIER
# Unique Providers	# Unique Locations	Percent of Members within Access Standard	Mean Distance from Member to Specialist	Percent of Members within Access Standard	Mean Distance from Member to Specialist
		30 MILES / 60	MINUTES	60 MILES / 9	00 MINUTES
810	464	100.0%	1.7	100.0%	4.0
345	337	100.0%	1.9	100.0%	4.4
345	307	100.0%	2.2	100.0%	4.7
295	258	100.0%	2.6	100.0%	4.7
261	236	100.0%	2.7	100.0%	4.8
other specialtie	s in this group.			30 MILES / 60	MINUTES 1
				RURAL & I 60 MILES / 10	
# Unique Providers	# Unique Locations	Percent of Members within Access Standard	Mean Distance from Member to Specialist	Percent of Members within Access Standard	Mean Distance from Member to Specialist
101 & S51	02				
140	154	100.0%	2.3	100.0%	10.1
21					
160	278	100.0%	1.7	100.0%	5.8
	810 345 345 295 261 other specialtie # Unique Providers 101 & \$510 140 21	# Unique Providers # Unique Locations # Unique Providers # Unique Locations 140 154 21	# Unique Providers # Unique Locations Percent of Members within Access Standard 30 MILES / 60	Within Access Standard Member to Specialist	# Unique Providers # Unique Locations Percent of Members within Access Standard Member to Specialist Within Access Standard Member to Specialist Within Access Standard Within Access S



Hospitals

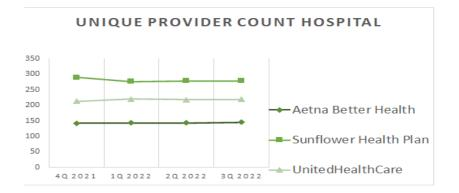
Quarterly Unique Provider Count

4Q 2021 1Q 2022 2Q 2022 3Q 2022

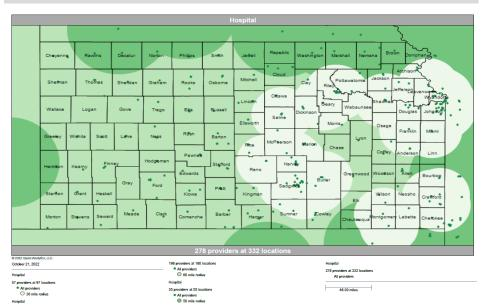
 Aetna Better Health
 142
 143
 143
 145

 Sunflower Health Plan
 290
 276
 278
 278

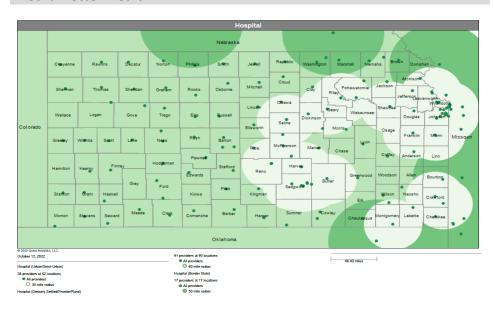
 UnitedHealthCare
 213
 220
 218
 219

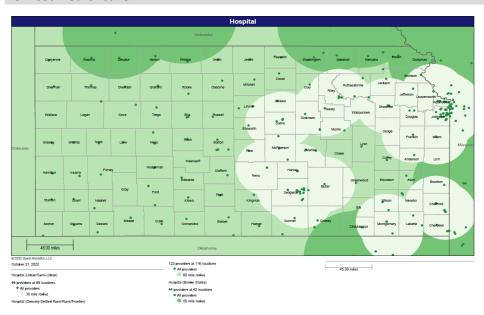


Sunflower Health Plan



Aetna Better Health







KanCare Managed Care Organization Network Access As of October 1, 2022

Retail Pharmacy

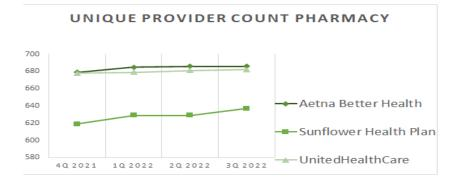
Quarterly Unique Provider Count

4Q 2021 1Q 2022 2Q 2022 3Q 2022

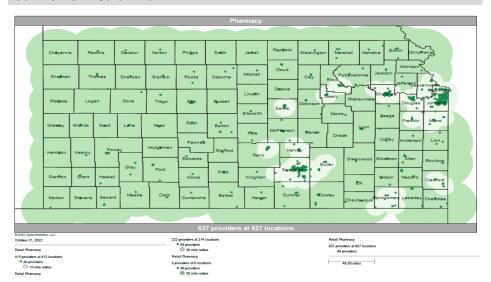
 Aetna Better Health
 679
 685
 686
 686

 Sunflower Health Plan
 619
 629
 629
 637

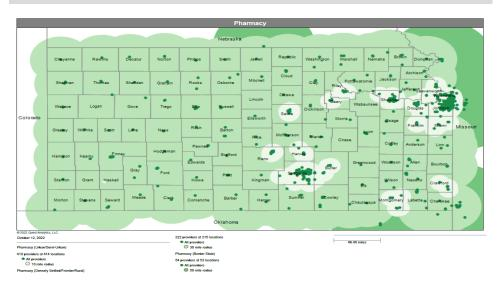
 UnitedHealthCare
 678
 679
 681
 682

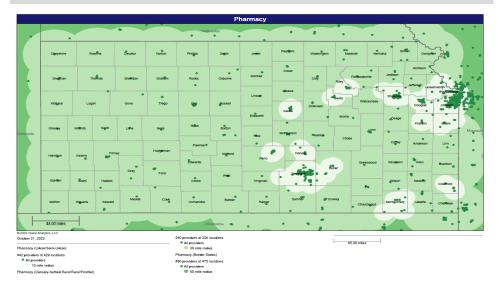


Sunflower Health Plan



Aetna Better Health







Optometry

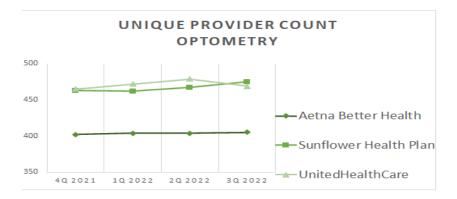
Quarterly Unique Provider Count

4Q 2021 1Q 2022 2Q 2022 3Q 2022

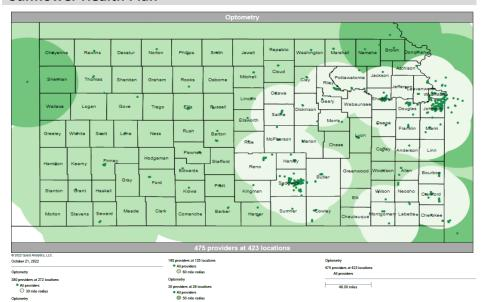
 Aetna Better Health
 402
 404
 404
 405

 Sunflower Health Plan
 463
 462
 467
 475

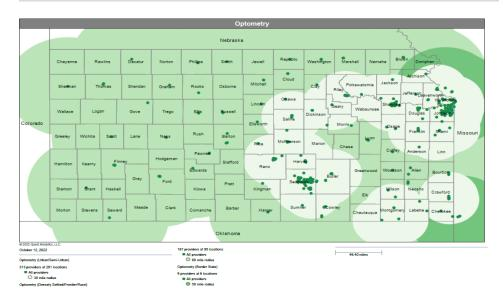
 UnitedHealthCare
 465
 472
 479
 469

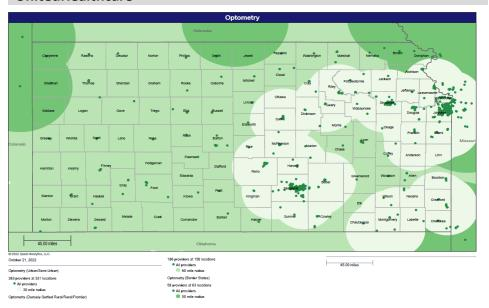


Sunflower Health Plan



Aetna Better Health







Physical Therapy

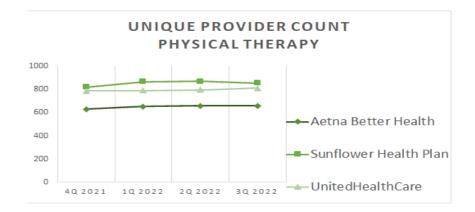
Quarterly Unique Provider Count

4Q 2021 1Q 2022 2Q 2022 3Q 2022

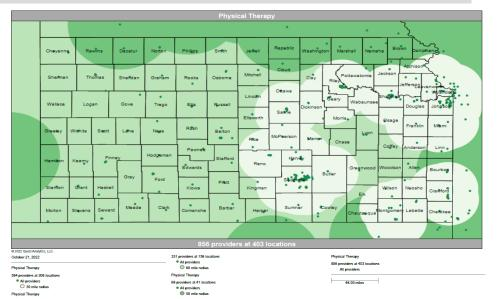
 Aetna Better Health
 628
 654
 659
 660

 Sunflower Health Plan
 821
 866
 870
 856

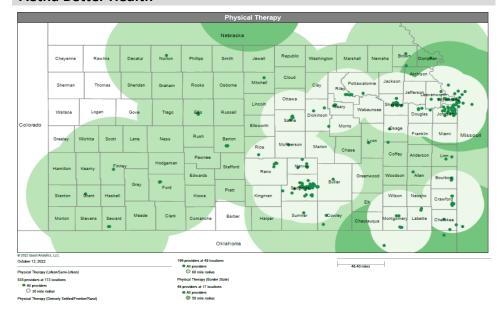
 UnitedHealthCare
 787
 790
 795
 810

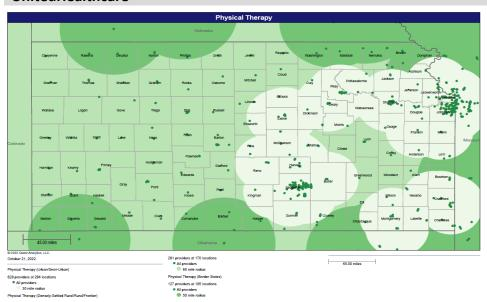


Sunflower Health Plan



Aetna Better Health







Occupational Therapy

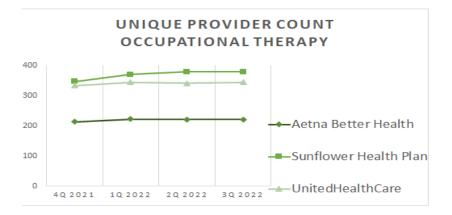
Quarterly Unique Provider Count

4Q 2021 1Q 2022 2Q 2022 3Q 2022

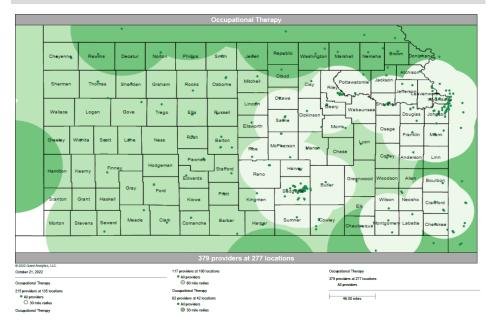
 Aetna Better Health
 213
 222
 221
 221

 Sunflower Health Plan
 347
 370
 379
 379

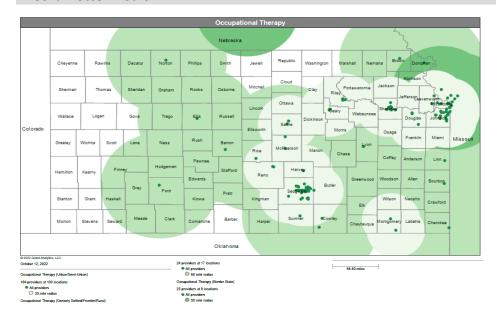
 United Health Care
 333
 345
 341
 345

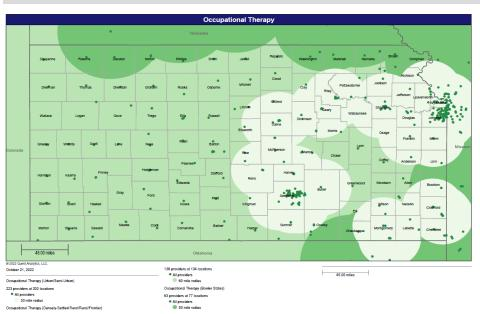


Sunflower Health Plan



Aetna Better Health







Speech Therapy

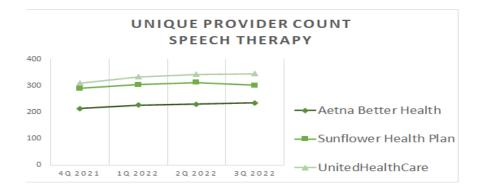
Quarterly Unique Provider Count

4Q 2021 1Q 2022 2Q 2022 3Q 2022

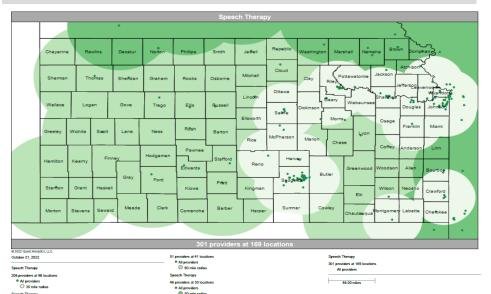
 Aetna Better Health
 214
 227
 230
 235

 Sunflower Health Plan
 289
 304
 312
 301

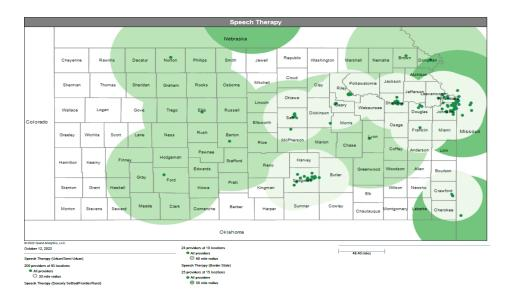
 UnitedHealthCare
 310
 333
 343
 345

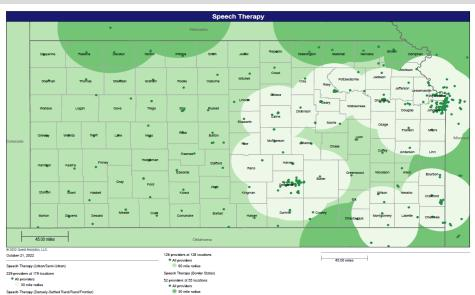


Sunflower Health Plan



Aetna Better Health







X-Ray

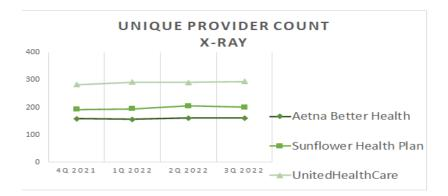
Quarterly Unique Provider Count

4Q 2021 1Q 2022 2Q 2022 3Q 2022

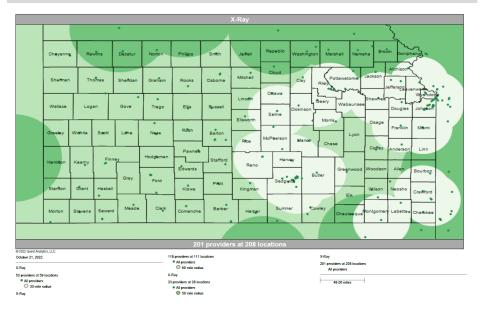
 Aetna Better Health
 159
 157
 161
 161

 Sunflower Health Plan
 192
 195
 205
 201

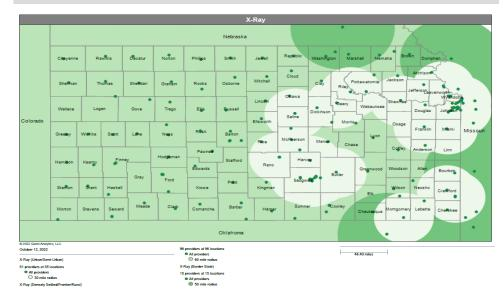
 UnitedHealthCare
 283
 292
 291
 295

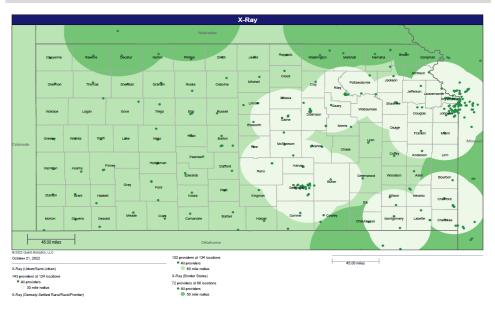


Sunflower Health Plan



Aetna Better Health





Laboratory Services

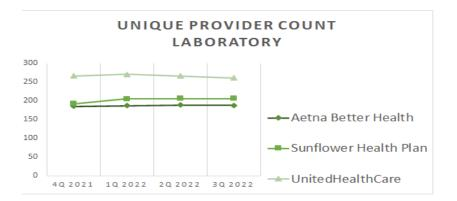
Quarterly Unique Provider Count

4Q 2021 1Q 2022 2Q 2022 3Q 2022

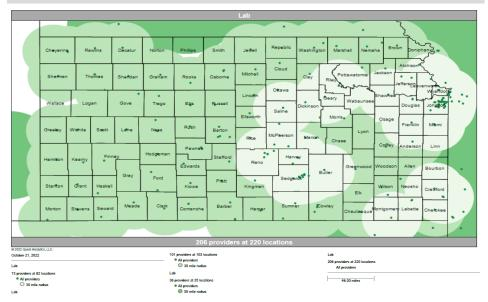
 Aetna Better Health
 185
 187
 189
 188

 Sunflower Health Plan
 192
 205
 206
 206

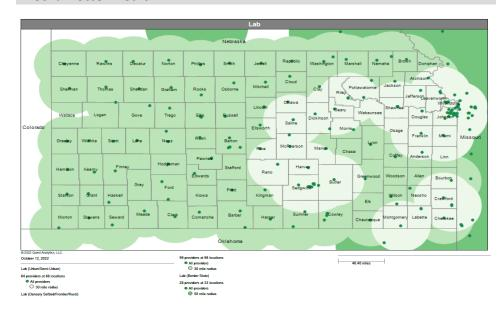
 UnitedHealthCare
 266
 271
 266
 261

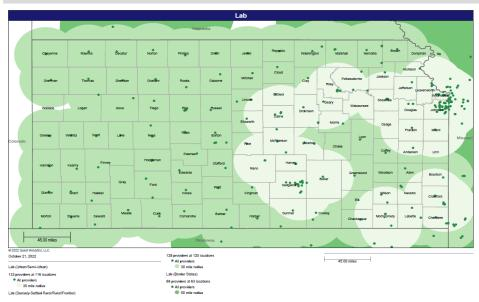


Sunflower Health Plan



Aetna Better Health







HCBS Adult Day Care

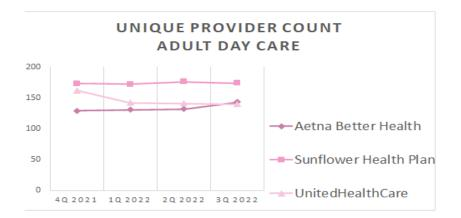
Quarterly Unique Provider Count

4Q 2021 1Q 2022 2Q 2022 3Q 2022

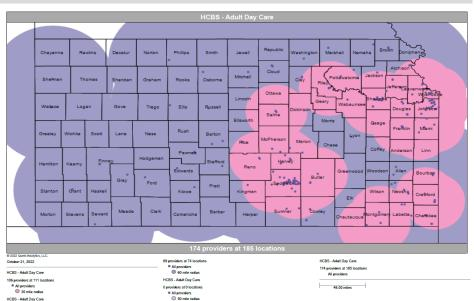
 Aetna Better Health
 129
 131
 132
 143

 Sunflower Health Plan
 173
 172
 176
 174

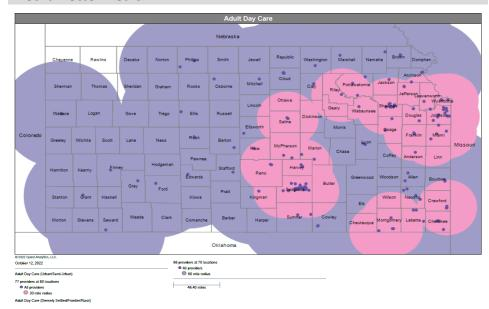
 UnitedHealthCare
 162
 142
 141
 140

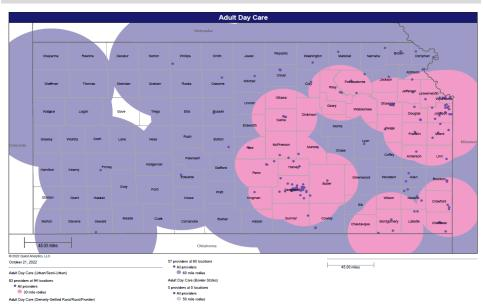


Sunflower Health Plan



Aetna Better Health





KanCare Managed Care Organization Network Access As of October 1, 2022

HCBS Day Supports

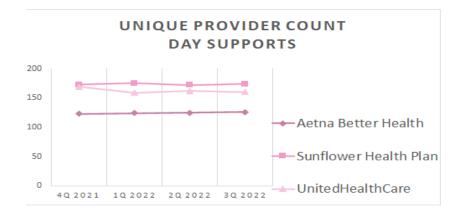
Quarterly Unique Provider Count

4Q 2021 1Q 2022 2Q 2022 3Q 2022

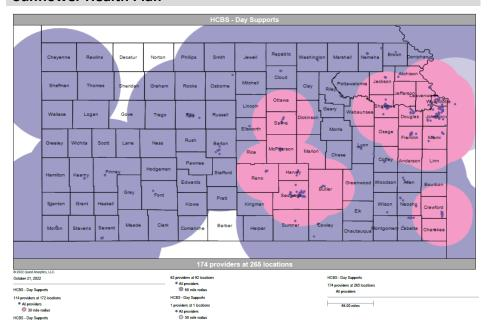
 Aetna Better Health
 123
 124
 125
 126

 Sunflower Health Plan
 173
 175
 172
 174

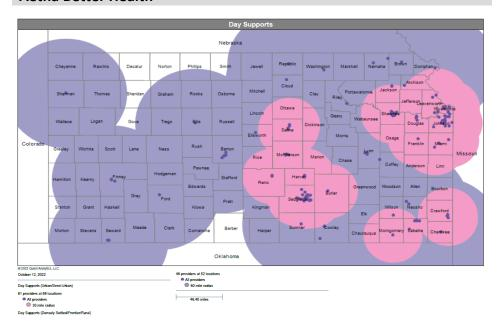
 UnitedHealthCare
 169
 159
 162
 160

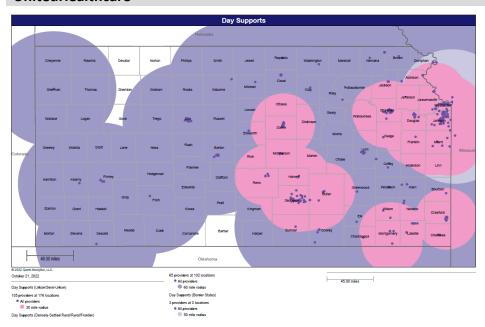


Sunflower Health Plan



Aetna Better Health







KanCare Managed Care Organization Network Access As of October 1, 2022 Description of Provider Types and Specialties

Provider Type/Specialty	Description
Primary Care Provider (PCP)	All KanCare members will select or be assigned to a PCP. The KanCare MCOs contract with PCPs to provide, to their members, primary care services including: • Basic diagnosis and treatment of common illnesses and medical conditions • Counseling and education on safe health behaviors, self-care skills, treatment options, and preventive services • Referrals to specialists for treatment and management of more complex conditions Family practitioners, general practitioners, internists, pediatricians, OB/GYNs, and other types of providers contracted to fulfill this purpose, may function as PCPs. In addition, physician assistants and nurse practitioners supporting the types of physicians listed above may
	function as PCPs. The access standard for urban and semi-urban counties is that a PCP be available within 20 miles of the member's residence. For rural and frontier counties, a PCP should be available within 30 miles of the member's residence.
Allergy	Allergists are doctors who specialize in diagnosis, treatment and management of allergies, asthma and immunologic disorders. The KanCare MCOs contract with allergists to provide these services to their members. The access standard for urban and semi-urban counties is that an allergist be available within 25 miles of the member's residence. For rural and frontier counties, an allergist should be available within 100 miles of the member's residence.
Cardiology	Cardiologists are doctors who specialize in diagnosing and treating diseases or conditions of the heart and blood vessels—the cardiovascular system. The KanCare MCOs contract with cardiologists and cardiovascular surgeons to provide these services to their members. The access standard for urban and semi-urban counties is that a cardiologist be available within 25 miles of the member's residence. For rural and frontier counties, a cardiologist should be available within 100 miles of the member's residence.
Dermatology	Dermatologists are doctors who specialize in diagnosis, treatment, and prevention of skin diseases or skin cancers. The KanCare MCOs contract with dermatologists to provide these services to their members. The access standard for urban and semi-urban counties is that a dermatologist be available within 25 miles of the member's residence. For rural and frontier counties, a dermatologist should be available within 100 miles of the member's residence.
Internal Medicine	Physicians specializing in internal medicine, internists, deal with the prevention, diagnosis, and treatment of adult diseases. The access standard for urban and semi-urban counties is that an internist be available within 25 miles of the member's residence. For rural and frontier counties, an internist should be available within 100 miles of the member's residence.
Gastroenterology	Gastroenterologists are doctors who specialize in diseases of the digestive tract. The KanCare MCOs contract with gastroenterologists to provide these services to their members. The access standard for urban and semi-urban counties is that a gastroenterologist be available within 25 miles of the member's residence. For rural and frontier counties, a gastroenterologist should be available within 100 miles of the member's residence.
General Surgery	A general surgeon is a physician who has been educated and trained in the diagnosis and preoperative, operative, and postoperative management of patient care. The KanCare MCOs contract with general surgeons to provide these services to their members. The access standard for urban and semi-urban counties is that a general surgeon be available within 25 miles of the member's residence. For rural and frontier counties, a general surgeon should be available within 100 miles of the member's residence.
Hematology/Oncology	Hematologists are doctors who specialize in diagnosis, treatment, and management of blood disorders. The KanCare MCOs contract with hematologists to provide these services to their members. The access standard for urban and semi-urban counties is that a hematologist be available within 25 miles of the member's residence. For rural and frontier counties, a hematologist should be available within 100 miles of the member's residence.



KanCare Managed Care Organization Network Access As of October 1, 2022

ancare	
Neonatology	Neonatologists are doctors who specialize in the treatment of newborn infants—especially premature and ill infants. The KanCare MCOs contract with neonatologists to provide these services to their members. The access standard for urban and semi-urban counties is that a neonatologist be available within 25 miles of the member's residence. For rural and frontier counties, a neonatologist should be available within 100 miles of the member's residence.
Nephrology	Nephrologists are doctors who specialize in diagnosis and management of kidney diseases. The KanCare MCOs contract with nephrologists to provide these services to their members. The access standard for urban and semi-urban counties is that a nephrologist be available within 25 miles of the member's residence. For rural and frontier counties, a nephrologist should be available within 100 miles of the member's residence.
Neurology	Neurologists are doctors who specialize in diagnosis and treatment of disorders of the nervous system. The KanCare MCOs contract with neurologists to provide these services to their members. The access standard for urban and semi-urban counties is that a neurologist be available within 25 miles of the member's residence. For rural and frontier counties, a neurologist should be available within 100 miles of the member's residence.
Neurosurgery	Neurosurgeons are doctors who specialize in brain and spinal surgery. The KanCare MCOs contract with neurosurgeons to provide these services to their members. The access standard for urban and semi-urban counties is that a neurosurgeon be available within 25 miles of the member's residence. For rural and frontier counties, a neurosurgeon should be available within 100 miles of the member's residence.
OB/GYN	An obstetrician/gynecologist (OB/GYN) is a physician who both delivers babies and treats diseases of the female reproductive organs. The KanCare MCOs contract with OB/GYNs, including specialists in maternal fetal medicine and certified nurse midwives, to provide these services to their members. The access standard for urban and semi-urban counties is that an OB/GYN be available within 15 miles of the member's residence. For rural and frontier counties, an OB/GYN should be available within 60 miles of the member's residence.
Ophthalmology	An ophthalmologist is a physician specializing in medical and surgical eye problems. Since ophthalmologists perform operations on eyes, they are both surgical and medical specialists. The KanCare MCOs contract with ophthalmologists to provide these services to their members. The access standard for urban and semi-urban counties is that an ophthalmologist be available within 25 miles of the member's residence. For rural and frontier counties, an ophthalmologist should be available within 100 miles of the member's residence.
Orthopedics	Orthopedists are doctors who specialize in disorders of the bones, ligaments, tendons and joints. The KanCare MCOs contract with orthopedists to provide these services to their members. The access standard for urban and semi-urban counties is that an orthopedist be available within 25 miles of the member's residence. For rural and frontier counties, an orthopedist should be available within 100 miles of the member's residence.
Otolaryngology	An otolaryngologist is a physician who specializes in the diagnosis and treatment of disorders of the head and neck. This specialty is more commonly known as ENT (ear, nose, and throat). The access standard for urban and semi-urban counties is that an otolaryngologist be available within 25 miles of the member's residence. For rural and frontier counties, an otolaryngologist should be available within 100 miles of the member's residence.
Physical Medicine/Rehab	Physical medicine and rehabilitation is an area of medicine that strives to restore and enhance function and quality of life to those with physical impairments or disabilities. A physician in this field, a physiatrist, specializes in restoring function to people with injuries to the muscles, bones, tissues, and nervous system (such as stroke patients). The access standard for urban and semi-urban counties is that a physiatrist be available within 25 miles of the member's residence. For rural and frontier counties, a physiatrist should be available within 100 miles of the member's residence.
Plastic & Reconstructive Surgery	A plastic surgeon specializes in the correction or restoration of form and function. Although cosmetic surgery is the most well-known type of plastic surgery, most plastic surgery is not cosmetic. Plastic surgeons deal with reconstructive surgery as well as the treatment of burns. The access standard for urban and semi-urban counties is that a plastic surgeon be available within 25 miles of the member's residence. For rural and frontier counties, a plastic surgeon should be available within 100 miles of the member's residence.



KanCare Managed Care Organization Network Access As of October 1, 2022

an care	
Podiatry	A podiatrist is a physician who specializes in the diagnosis and treatment of disorders of the foot, ankle, and lower extremities. The access standard for urban and semi-urban counties is that a podiatrist be available within 25 miles of the member's residence. For rural and frontier counties, a podiatrist should be available within 100 miles of the member's residence.
Psychiatrist	A psychiatrist is a physician who specializes in the prevention, diagnosis, and treatment of mental, addictive, and emotional disorders. The KanCare MCOs contract with psychiatrists to provide these services to their members. The access standard for urban and semi-urban counties is that a psychiatrist be available within 15 miles of the member's residence. For rural and frontier counties, a psychiatrist should be available within 60 miles of the member's residence.
Pulmonary Disease	A pulmonologist is a physician who diagnoses and treats diseases and conditions of the lungs and chest. Pulmonology often involves managing patients who need life support and mechanical ventilation. The access standard for urban and semi-urban counties is that a pulmonologist be available within 25 miles of the member's residence. For rural and frontier counties, a pulmonologist should be available within 100 miles of the member's residence.
Urology	Urology focuses on the urinary tract in males and females, and on the reproductive system in males. Urologists diagnose, treat, and manage patients with urological disorders. The organs covered by urology include the kidneys, ureters, urethra, urinary bladder, adrenal gland and the male reproductive organs. The access standard for urban and semi-urban counties is that a urologist be available within 25 miles of the member's residence. For rural and frontier counties, a urologist should be available within 100 miles of the member's residence.
Hospital	Hospitals are healthcare institutions that provide patient treatment by specialized staff and equipment. Hospitals most commonly provide overnight stays for people with serious or life threatening health problems, emergency care, and surgical care. The KanCare MCOs contract with hospitals to provide these services to their members. The access standard for both urban and rural counties is that a hospital be available within 30 miles of the member's residence.
Optometry	An optometrist is a health care professional who is licensed to provide primary eye care services. The KanCare MCOs contract with optometrists to provide these services to their members. The access standard for both urban and rural counties is that an optometrist be available within 30 minutes transport time of the member's residence. The plans have used 30 miles as a proxy for 30 minutes transport time.
Dental Primary Care	Dental primary care includes dental procedures or protocols that attempt to preserve oral hard tissues (teeth) and soft tissues (gums) in good health. Common examples of services include checkups, cleanings, fluoride treatment and sealants. The KanCare MCOs contract with dental providers, including general dentistry practitioners and pediatric dentists, to provide primary dental care services to their members. The access standard for urban and semi-urban counties is that dental primary care be available within 20 miles of the member's residence. For rural and frontier counties, dental primary care should be available within 30 miles of the member's residence.
Retail Pharmacy	Retail pharmacists are medical professionals who prepare and sell prescription drugs as directed by physicians. Pharmacists use their knowledge and training to counsel customers on the appropriate dosages as well as provide instructions concerning the safety of combining certain medications. The KanCare MCOs contract with retail pharmacies to provide these services to their members. The access standard for urban and semi-urban counties is that a retail pharmacy be available within 10 miles of the member's residence. For rural and frontier counties, a retail pharmacy should be available within 30 miles of the member's residence.
Behavioral Health	Behavioral healthcare refers to a continuum of services for individuals at risk of, or suffering from, mental, behavioral, or addictive disorders. The KanCare MCOs contract with behavioral health providers, including mental health and substance use disorder providers, to offer these services to their members. The access standard for urban and semi-urban counties is that behavioral health services be available within 30 miles of the member's residence. For densely-settled rural counties, behavioral health services should be available within 45 miles of the member's residence. For rural and frontier counties, behavioral health services should be available within 60 miles of the member's residence. The KanCare MCOs were instructed to exclude Community Mental Health Centers (CMHCs), Psychiatric Residential Treatment Facilities (PRTFs), and Regional Alcohol and Drug Assessment Centers (RADACs) when creating these maps, as all of these providers must be in network for all plans due to the nature of service they provide.