

GEO-ACCESS MAPS

For 4th Quarter, 2022

The following Geo-Access maps are generated by the KanCare Managed Care Organizations (MCOs) each quarter and illustrate the geographical coverage of providers throughout the state for specific provider types. The format for the maps has been updated to reflect changes with KanCare 2.0 and in accordance with the Medicaid and CHIP Managed Care Final Rule.

The Geographic Mapping Reports allow KDHE to evaluate the growth of the network, identify gaps in coverage, monitor MCO compliance with the KanCare Network Adequacy Standards, and provide constructive feedback to the MCOs.

The provider categories included in the maps are listed below:

- Adult Primary Care Providers (PCPs)
- Pediatric Primary Care Providers (PCPs)
- OB/GYN
- Adult Behavioral Health (non-waiver)

- Pediatric Behavioral Health (non-waiver)
- Adult Specialists
- Pediatric Specialists
- Hospital

- Pharmacy
- Dental and Vision
- Ancillary Services
- HCBS (fixed-site)

Each map identifies the specialty and—where applicable—population for the service identified. Only providers contracted for the specified service are shown, including providers in border states. Provider service locations are identified on each map as a small dot and colored circles are used to represent the radius in miles from each provider service location (for the identified urban-rural classification). The size of each circle corresponds to distance requirements identified in the network standards.

For each map, a count will display the number of unique providers and locations. In some instances, many providers practice in a single location. Providers may also have multiple practice locations.

The index below identifies the classification indicators used in the maps. For all maps, the following scale is used.







KanCare Managed Care Organization Mapped Provider Count Report Aetna Better Health

			URBAN & SE	MI-URBAN	RURAL & I	FRONTIER
Provider Specialty Type	# Unique Providers	# Unique Locations	Percent of Members within Access Standard	Mean Distance from Member to Provider Type	Percent of Members within Access Standard	Mean Distance from Member to Provider Type
Primary Care Physicians			20 MILES / 40	O MINUTES	30 MILES / 4	5 MINUTES
Adult Primary Care Providers	2503	823	100.0%	1.5	100.0%	3.9
Pediatric Primary Care Providers	3119	860	100.0%	1.6	100.0%	3.9
OB/GYN			15 MILES / 30) MINUTES	60 MILES / 9	0 MINUTES
OB/GYN	503	268	99.9%	3.1	100.0%	13.1
Behavioral Health			30 MILES / 60	MINUTES	60 MILES / 9	0 MINUTES
Adult Behavioral Health	3426	1100	100.0%	1.3	100.0%	5.6
Pediatric Behavioral Health	4034	1118	100.0%	1.4	100.0%	5.6
Specialist ADULT SPECIALIST			30 MILES / 60) MINUTES	90 MILES / 1.	35 MINUTES
Allergy	40	55	97.6%	8.0	100.0%	37.3
Cardiology	509	302	100.0%	2.9	100.0%	15.5
Dermatology	59	123	100.0%	4.7	100.0%	20.3
Gastroenterology	144	115	100.0%	7.5	99.7%	40.4
General Surgery	468	368	100.0%	3.0	100.0%	7.7
Hematology/Oncology	244	192	100.0%	4.1	100.0%	18.2
Nephrology	136	165	100.0%	4.7	100.0%	24.8
Neurology	358	241	100.0%	3.9	100.0%	14.6
Ophthalmology	118	104	100.0%	6.3	100.0%	24.8
Orthopedics	301	256	100.0%	3.2	100.0%	10.3
Otolaryngology	130	106	100.0%	5.3	100.0%	26.6
Physical Medicine/Rehab	87	99	100.0%	6.4	90.6%	50.4
Plastic and Reconstructive Surgery	57	95	96.8%	9.2	92.3%	55.8
Podiatry	63	100	100.0%	6.2	100.0%	21.0
Psychiatrist	528	427	100.0%	2.2	100.0%	7.7
NOTE: The standard for this specialty differs from	m other specialtie	s in this group.	15 MILES / 30 I	MINUTES 1	60 MILES / 90	MINUTES 1
Pulmonary Disease	212	158	100.0%	5.5	100.0%	27.1
Urology	115	87	100.0%	6.2	99.8%	24.4



KanCare Managed Care Organization Mapped Provider Count Report Aetna Better Health

			URBAN & SE	MI-URBAN	RURAL & I	RONTIER
Provider Specialty Type	# Unique Providers	# Unique Locations	Percent of Members within Access Standard	Mean Distance from Member to Provider Type	Percent of Members within Access Standard	Mean Distance from Member to Provider Type
Primary Care Physicians			20 MILES / 40	O MINUTES	30 MILES / 4	5 MINUTES
Adult Primary Care Providers	2492	845	100.0%	1.4	100.0%	3.9
Pediatric Primary Care Providers	3075	876	100.0%	1.5	100.0%	3.9
OB/GYN			15 MILES / 30) MINUTES	60 MILES / 9	0 MINUTES
OB/GYN	500	278	100.0%	3.0	100.0%	12.6
Behavioral Health			30 MILES / 60	MINUTES	60 MILES / 9	0 MINUTES
Adult Behavioral Health	3429	1133	100.0%	1.3	100.0%	5.5
Pediatric Behavioral Health	4026	1148	100.0%	1.4	100.0%	5.6
Specialist ADULT SPECIALIST			30 MILES / 60) MINUTES	90 MILES / 13	35 MINUTES
Allergy	40	57	98.4%	8.0	100.0%	37.2
Cardiology	505	303	100.0%	2.9	100.0%	15.3
Dermatology	57	120	100.0%	4.8	100.0%	20.2
Gastroenterology	144	116	100.0%	7.3	99.7%	40.5
General Surgery	466	373	100.0%	3.0	100.0%	7.6
Hematology/Oncology	244	193	100.0%	4.0	100.0%	17.6
Nephrology	135	168	100.0%	5.0	100.0%	24.7
Neurology	359	243	100.0%	3.8	100.0%	14.5
Ophthalmology	117	102	100.0%	6.5	100.0%	26.8
Orthopedics	301	256	100.0%	3.2	100.0%	10.2
Otolaryngology	132	106	100.0%	5.3	100.0%	26.6
Physical Medicine/Rehab	86	100	100.0%	6.4	90.4%	50.2
Plastic and Reconstructive Surgery	57	95	96.8%	9.2	92.2%	56.1
Podiatry	63	102	100.0%	6.2	100.0%	20.9
Psychiatrist	526	438	100.0%	2.2	100.0%	7.7
NOTE: The standard for this specialty differs from	m other specialtie	s in this group.	15 MILES / 30 I	MINUTES 1	60 MILES / 90	MINUTES 夰
Pulmonary Disease	210	160	100.0%	5.0	100.0%	26.6
Urology	115	90	100.0%	6.2	99.8%	24.0



KanCare Managed Care Organization Mapped Provider Count Report Aetna Better Health

				URBAN & SE	MI-URBAN	RURAL & I	RONTIER
Allergy	Provider Specialty Type		# Unique Locations		Member to Provider		Mean Distance from Member to Provider
Cardiology 505 303 100.0% 3.2 100.0% 15.2	PEDIATRIC SPECIALIST			30 MILES / 60		90 MILES / 1.	
Dermatology	Allergy	40	56	98.7%	7.9	100.0%	41.5
Gastroenterology 144 116 100.0% 7.1 99.6% 43.6 General Surgery 465 373 100.0% 3.3 100.0% 7.6 Hematology/Oncology 244 193 100.0% 4.3 100.0% 16.9 Neonatology 57 27 97.3% 10.6 66.9% 95.1 Nephrology 136 168 100.0% 5.0 100.0% 27.0 Neurology 359 243 100.0% 4.1 100.0% 15.1 Ophthalmology 117 102 100.0% 6.1 100.0% 29.0 Orthopedics 302 256 100.0% 3.4 100.0% 100.0% 10.4 Otolaryngology 132 106 100.0% 5.5 100.0% 29.0 Orthopedics 302 256 100.0% 5.5 100.0% 29.0 Orthopedics 302 256 100.0% 5.5 100.0% 29.7 Physical Medicine/Rehab 86 100 100.0% 5.5 100.0% 29.7 Physical Medicine/Rehab 86 100 100.0% 6.3 84.8% 60.6 Plastic and Reconstructive Surgery 57 95 97.4% 8.6 86.9% 65.5 Podiatry 63 102 100.0% 6.2 100.0% 7.9 NOTE: The standard for this specialty differs from other specialties in this group. 15 MILES / 30 MINUTES ↑ 60 MILES / 90 MINUTES ↑ Pulmonary Disease 210 160 100.0% 5.0 100.0% 29.2 Urology 115 90 100.0% 6.4 99.6% 23.5 Hospital 144 148 100.0% 4.6 100.0% 8.4 Pharmacy 684 681 99.9% 1.6 100.0% 8.4 Pharmacy 684 681 99.9% 1.6 100.0% 8.4 Pharmacy 405 302 100.0% 2.0 100.0% 8.5 Dotted 20 MILES / 90 MINUTES ↑ 60 MI	Cardiology	505	303	100.0%	3.2	100.0%	15.2
General Surgery	Dermatology	57	120	100.0%	5.0	100.0%	19.9
Hematology/Oncology	Gastroenterology	144	116	100.0%	7.1	99.6%	43.6
Neonatology 57 27 97.3% 10.6 66.9% 95.1 Nephrology 136 168 100.0% 5.0 100.0% 27.0 Neurology 359 243 100.0% 4.1 100.0% 15.1 Ophthalmology 117 102 100.0% 6.1 100.0% 29.0 Orthopedics 302 256 100.0% 3.4 100.0% 10.4 Otolaryngology 132 106 100.0% 5.5 100.0% 29.7 Physical Medicine/Rehab 86 100 100.0% 6.3 84.8% 60.6 Plastic and Reconstructive Surgery 57 95 97.4% 8.6 86.9% 65.5 Podiatry 63 102 100.0% 6.2 100.0% 7.9 Psychiatrist 524 436 100.0% 2.4 100.0% 7.9 NOTE: The standard for this specialty differs from other specialties in this group. 15 MILES / 30 MINUTES ↑ Pulmonary Disease 210 160 100.0% 5.0 100.0% 29.2 Urology 115 90 100.0% 6.4 99.6% 23.5 Hospital 144 148 100.0% 6.4 99.6% 23.5 Hospital 144 148 100.0% 4.6 100.0% 8.4 Pharmacy 684 681 99.9% 1.6 100.0% 4.1 Vision 30 MILES / 60 MINUTES 60 MILES / 90 MINUTES Optometry 405 302 100.0% 2.0 100.0% 8.5 Dental 20 MILES / 40 MINUTES 30 MILES / 40 MINUTES 40 MINUTES Optometry 405 302 100.0% 2.0 100.0% 8.5 Dental 20 MILES / 40 MINUTES 30 MILES / 40 MINUTES 40 MIN	General Surgery	465	373	100.0%	3.3	100.0%	7.6
Nephrology	Hematology/Oncology	244	193	100.0%	4.3	100.0%	16.9
Neurology 359 243 100.0% 4.1 100.0% 15.1 Ophthalmology 117 102 100.0% 6.1 100.0% 29.0 Orthopedics 302 256 100.0% 3.4 100.0% 10.4 Otolaryngology 132 106 100.0% 5.5 100.0% 29.7 Physical Medicine/Rehab 86 100 100.0% 6.3 84.8% 60.6 Plastic and Reconstructive Surgery 57 95 97.4% 8.6 86.9% 65.5 Podiatry 63 102 100.0% 6.2 100.0% 22.3 Psychiatrist 524 436 100.0% 2.4 100.0% 7.9 NOTE: The standard for this specialty differs from other specialties in this group. 15 MILES / 30 MINUTES 60 MILES / 90 MINUTES 60 MILES / 90 MINUTES Pulmonary Disease 210 160 100.0% 5.0 100.0% 29.2 Urology 115 90 100.0% 6.4 99.6% 23.5 Hospital 144 148 100.0% 4.6 100	Neonatology	57	27	97.3%	10.6	66.9%	95.1
Ophthalmology 117 102 100.0% 6.1 100.0% 29.0 Orthopedics 302 256 100.0% 3.4 100.0% 10.4 Otolaryngology 132 106 100.0% 5.5 100.0% 29.7 Physical Medicine/Rehab 86 100 100.0% 6.3 84.8% 60.6 Plastic and Reconstructive Surgery 57 95 97.4% 8.6 86.9% 65.5 Podiatry 63 102 100.0% 6.2 100.0% 22.3 Psychiatrist 524 436 100.0% 2.4 100.0% 7.9 NOTE: The standard for this specialty differs from other specialties in this group. 15 MILES/30 MINUTES 60 MILES/90 MINUTES 60 MILES/90 MINUTES 60 MILES/90 MINUTES 100.0% 2.9 2.0 100.0% 2.9 2.0 2.0 100.0% 2.9 2.0 2.0 100.0% 8.4 4.1 4.1 100.0% 4.1 100.0% 8.4 4.1 100.0% 4.6	Nephrology	136	168	100.0%	5.0	100.0%	27.0
Orthopedics 302 256 100.0% 3.4 100.0% 10.4 Otolaryngology 132 106 100.0% 5.5 100.0% 29.7 Physical Medicine/Rehab 86 100 100.0% 6.3 84.8% 60.6 Plastic and Reconstructive Surgery 57 95 97.4% 8.6 86.9% 65.5 Podiatry 63 102 100.0% 6.2 100.0% 22.3 Psychiatrist 524 436 100.0% 2.4 100.0% 7.9 NOTE: The standard for this specialty differs from other specialties in this group. 15 MILES / 30 MINUTES 60 MILES / 90 MINUTES 100.0% 29.2 20.2 23.5 23.5 23.5 23.5 23.5 23.5 23.5 23.5 23.5 23.5 23.5 23.5 23.6 23.5 23.6 23.5 23.6 23.5 23.6 23.5 23.6 23.5 23.6 23.5 23.6	Neurology	359	243	100.0%	4.1	100.0%	15.1
Otolaryngology 132 106 100.0% 5.5 100.0% 29.7 Physical Medicine/Rehab 86 100 100.0% 6.3 84.8% 60.6 Plastic and Reconstructive Surgery 57 95 97.4% 8.6 86.9% 65.5 Podiatry 63 102 100.0% 6.2 100.0% 22.3 Psychiatrist 524 436 100.0% 2.4 100.0% 7.9 NOTE: The standard for this specialty differs from other specialties in this group. 15 MILES/30 MINUTES ↑ 60 MILES/90 MINUTES ↑ 60 MILES/90 MINUTES ↑ Pulmonary Disease 210 160 100.0% 5.0 100.0% 29.2 Urology 115 90 100.0% 6.4 99.6% 23.5 Hospital 144 148 100.0% 4.6 100.0% 8.4 Pharmacy 684 681 99.9% 1.6 100.0% 4.1 Vision 30 MILES/60 MINUTES 60 MILES/90 MINUTES 60 MILES/90 MINUTES	Ophthalmology	117	102	100.0%	6.1	100.0%	29.0
Physical Medicine/Rehab 86 100 100.0% 6.3 84.8% 60.6 Plastic and Reconstructive Surgery 57 95 97.4% 8.6 86.9% 65.5 Podiatry 63 102 100.0% 6.2 100.0% 22.3 Psychiatrist 524 436 100.0% 2.4 100.0% 7.9 NOTE: The standard for this specialty differs from other specialties in this group. 15 MILES/30 MINUTES ↑ 60 MILES/90 MINUTES ↑ 60 MILES/90 MINUTES ↑ 60 MILES/90 MINUTES ↑ 60 MILES/90 MINUTES ↑ 100.0% 29.2 20 20.0	Orthopedics	302	256	100.0%	3.4	100.0%	10.4
Plastic and Reconstructive Surgery 57 95 97.4% 8.6 86.9% 65.5 Podiatry 63 102 100.0% 6.2 100.0% 22.3 Psychiatrist 524 436 100.0% 2.4 100.0% 7.9 NOTE: The standard for this specialty differs from other specialties in this group. 15 MILES / 30 MINUTES ↑ 60 MILES / 90 MINUTES ↑ Pulmonary Disease 210 160 100.0% 5.0 100.0% 29.2 Urology 115 90 100.0% 6.4 99.6% 23.5 Hospital 30 MILES / 60 MINUTES 60 MINUTES 60 MINUTES Hospital 144 148 100.0% 4.6 100.0% 8.4 Pharmacy 100.0% 100.0% 100.0% 8.4 Pharmacy 100.0% 100.0% 100.0% 100.0% 8.4 Pharmacy 100.0% 100.0% 100.0% 100.0% 100.0% 8.4 Pharmacy 100.0% 100.0% 100.0% 100.0% 8.4 Pharmacy 100.0% 100.0% 100.0% 100.0% 100.0% 8.5 Optometry 405 302 100.0% 2.0 100.0% 8.5 Dental 20 MILES / 40 MINUTES 30 MILES / 45 MINUTES	Otolaryngology	132	106	100.0%	5.5	100.0%	29.7
Podiatry 63 102 100.0% 6.2 100.0% 22.3 Psychiatrist 524 436 100.0% 2.4 100.0% 7.9 NOTE: The standard for this specialty differs from other specialties in this group. 15 MILES / 30 MINUTES ↑ 60 MILES / 90 MINUTES ↑ Pulmonary Disease 210 160 100.0% 5.0 100.0% 29.2 Urology 115 90 100.0% 6.4 99.6% 23.5 Hospital 30 MILES / 60 MINUTES 60 MINUTES 60 MINUTES 60 MILES / 90 MINUTES Hospital 144 148 100.0% 4.6 100.0% 8.4 Pharmacy 10 MILES / 20 MINUTES 30 MILES / 45 MINUTES Pharmacy 684 681 99.9% 1.6 100.0% 4.1 Vision 30 MILES / 60 MINUTES 60 MINUTES 60 MINUTES Optometry 405 302 100.0% 2.0 100.0% 8.5 Dental 20 MILES / 45 MINUTES 30 MILES / 45 MINUTES 30 MILES / 45 MINUTES 30 MILES / 45 MINUTES	Physical Medicine/Rehab	86	100	100.0%	6.3	84.8%	60.6
Psychiatrist 524 436 100.0% 2.4 100.0% 7.9 NOTE: The standard for this specialty differs from other specialties in this group. 15 MILES / 30 MINUTES ↑ 60 MILES / 90 MINUTES ↑ Pulmonary Disease 210 160 100.0% 5.0 100.0% 29.2 Urology 115 90 100.0% 6.4 99.6% 23.5 Hospital 30 MILES / 60 MINUTES 60 MILES / 90 MINUTES Hospital 144 148 100.0% 4.6 100.0% 8.4 Pharmacy 684 681 99.9% 1.6 100.0% 4.1 Vision 30 MILES / 60 MINUTES 60 MILES / 90 MINUTES Optometry 405 302 100.0% 2.0 100.0% 8.5 Dental 20 MILES / 40 MINUTES 30 MILES / 45 MINUTES	Plastic and Reconstructive Surgery	57	95	97.4%	8.6	86.9%	65.5
NOTE: The standard for this specialty differs from other specialties in this group. 15 MILES / 30 MINUTES ↑ 60 MILES / 90 MINUTES ↑ Pulmonary Disease 210 160 100.0% 5.0 100.0% 29.2 Urology 115 90 100.0% 6.4 99.6% 23.5 Hospital 30 MILES / 60 MINUTES 60 MILES / 90 MINUTES Hospital 144 148 100.0% 4.6 100.0% 8.4 Pharmacy 10 MILES / 20 MINUTES 30 MILES / 45 MINUTES Pharmacy 684 681 99.9% 1.6 100.0% 4.1 Vision 30 MILES / 60 MINUTES 60 MILES / 90 MINUTES Optometry 405 302 100.0% 2.0 100.0% 8.5 Dental 20 MILES / 40 MINUTES 30 MILES / 45 MINUTES 30 MILES / 45 MINUTES	Podiatry	63	102	100.0%	6.2	100.0%	22.3
Pulmonary Disease 210 160 100.0% 5.0 100.0% 29.2 Urology 115 90 100.0% 6.4 99.6% 23.5 Hospital 30 MILES / 60 MINUTES 60 MILES / 90 MINUTES Hospital 144 148 100.0% 4.6 100.0% 8.4 Pharmacy 10 MILES / 20 MINUTES 30 MILES / 45 MINUTES Pharmacy 684 681 99.9% 1.6 100.0% 4.1 Vision 30 MILES / 60 MINUTES 60 MILES / 90 MINUTES Optometry 405 302 100.0% 2.0 100.0% 8.5 Dental 20 MILES / 40 MINUTES 30 MILES / 45 MINUTES	Psychiatrist	524	436	100.0%	2.4	100.0%	7.9
Urology 115 90 100.0% 6.4 99.6% 23.5 Hospital 30 MILES / 60 MINUTES 60 MILES / 90 MINUTES Hospital 144 148 100.0% 4.6 100.0% 8.4 Pharmacy 10 MILES / 20 MINUTES 30 MILES / 45 MINUTES Pharmacy 684 681 99.9% 1.6 100.0% 4.1 Vision 30 MILES / 60 MINUTES 60 MILES / 90 MINUTES Optometry 405 302 100.0% 2.0 100.0% 8.5 Dental 20 MILES / 40 MINUTES 30 MILES / 45 MINUTES	NOTE: The standard for this specialty differs fro	m other specialtie	s in this group.	15 MILES / 30 MINUTES 1		60 MILES / 90 MINUTES 🅂	
Hospital 30 MILES / 60 MINUTES 60 MILES / 90 MINUTES Hospital 144 148 100.0% 4.6 100.0% 8.4 Pharmacy 10 MILES / 20 MINUTES 30 MILES / 45 MINUTES Pharmacy 684 681 99.9% 1.6 100.0% 4.1 Vision 30 MILES / 60 MINUTES 60 MILES / 90 MINUTES Optometry 405 302 100.0% 2.0 100.0% 8.5 Dental 20 MILES / 40 MINUTES 30 MILES / 45 MINUTES	Pulmonary Disease	210	160	100.0%	5.0	100.0%	29.2
Hospital 144 148 100.0% 4.6 100.0% 8.4 Pharmacy 10 MILES / 20 MINUTES 30 MILES / 45 MINUTES Pharmacy 684 681 99.9% 1.6 100.0% 4.1 Vision 30 MILES / 60 MINUTES 60 MILES / 90 MINUTES Optometry 405 302 100.0% 2.0 100.0% 8.5 Dental 20 MILES / 40 MINUTES 30 MILES / 45 MINUTES	Urology	115	90	100.0%	6.4	99.6%	23.5
Pharmacy 10 MILES / 20 MINUTES 30 MILES / 45 MINUTES Pharmacy 684 681 99.9% 1.6 100.0% 4.1 Vision 30 MILES / 60 MINUTES 60 MILES / 90 MINUTES Optometry 405 302 100.0% 2.0 100.0% 8.5 Dental 20 MILES / 40 MINUTES 30 MILES / 45 MINUTES	Hospital			30 MILES / 60	O MINUTES	60 MILES / 9	0 MINUTES
Pharmacy 684 681 99.9% 1.6 100.0% 4.1 Vision 30 MILES / 60 MINUTES 60 MILES / 90 MINUTES Optometry 405 302 100.0% 2.0 100.0% 8.5 Dental 20 MILES / 40 MINUTES 30 MILES / 45 MINUTES	Hospital	144	148	100.0%	4.6	100.0%	8.4
Vision 30 MILES / 60 MINUTES 60 MILES / 90 MINUTES Optometry 405 302 100.0% 2.0 100.0% 8.5 Dental 20 MILES / 40 MINUTES 30 MILES / 45 MINUTES	Pharmacy			10 MILES / 20	O MINUTES	30 MILES / 4	5 MINUTES
Optometry 405 302 100.0% 2.0 100.0% 8.5 Dental 20 MILES / 40 MINUTES 30 MILES / 45 MINUTES	Pharmacy	684	681	99.9%	1.6	100.0%	4.1
Dental 20 MILES / 40 MINUTES 30 MILES /45 MINUTES	Vision			30 MILES / 60	O MINUTES	60 MILES / 9	0 MINUTES
Dental 20 MILES / 40 MINUTES 30 MILES / 45 MINUTES	Optometry	405	302	100.0%	2.0	100.0%	8.5
Adult Dental Primary Care 321 225 100.0% 2.6 97.8% 9.2	Dental			20 MILES / 40	O MINUTES	30 MILES /4	5 MINUTES
	Adult Dental Primary Care	321	225	100.0%	2.6	97.8%	9.2
Pediatric Dental Primary Care 377 253 100.0% 2.5 97.5% 9.1	Pediatric Dental Primary Care	377	253	100.0%	2.5	97.5%	9.1



Day Supports PT 55/PS 520/PC T2021

126

161

IDD Waiver Providers

KanCare Managed Care Organization Mapped Provider Count Report *Aetna Better Health*

			URBAN & SEI	MI-URBAN	RURAL & I	FRONTIER
Provider Specialty Type	# Unique Providers	# Unique Locations	Percent of Members within Access Standard	Mean Distance from Member to Provider	Percent of Members within Access Standard	Mean Distance from Member to Provider
				Tvpe		Tvpe
Ancillary Services			30 MILES / 60	O MINUTES	60 MILES / 9	00 MINUTES
Physical Therapy	665	243	100.0%	3.1	100.0%	13.8
Occupational Therapy	220	131	100.0%	4.1	92.7%	31.2
Speech Therapy	234	118	97.6%	6.7	92.6%	36.9
X-Ray	161	167	100.0%	4.2	100.0%	6.9
Lab	187	196	100.0%	4.4	100.0%	7.9
NOTE: The standard for this specialty di	ffers from other specialtie	s in this group.	•		30 MILES / 60	MINUTES 1
			URBAN & SEI	MI-URBAN	RURAL &	FRONTIER
			30 MILES / 60) MINUTES	60 MILES / 1	00 MINUTES
Provider Specialty Type	# Unique Providers	# Unique Locations	Percent of Members within Access Standard	Mean Distance from Member to Specialist	Percent of Members within Access Standard	Mean Distance from Member to Specialist
Adult Day Care PT 55/PS 410	/PC S5101 & S510	02				
FE Waiver Providers	148	156	100.0%	3.8	100.0%	12.7

100.0%

3.4

100.0%

17.0



KanCare Managed Care Organization Mapped Provider Count Report Sunflower State Health Plan

			URBAN & SEI	MI-URBAN	RURAL & I	FRONTIER
Provider Specialty Type	# Unique Providers	# Unique Locations	Percent of Members within Access Standard	Mean Distance from Member to Provider Type	Percent of Members within Access Standard	Mean Distance from Member to Provider Type
Primary Care Physicians			20 MILES / 40	MINUTES	30 MILES / 4	15 MINUTES
Adult Primary Care Providers	3,474	1,233	100.0%	1.3	100.0%	2.8
Pediatric Primary Care Providers	4,347	1,284	100.0%	1.4	100.0%	3.0
OB/GYN			15 MILES / 30	MINUTES	60 MILES / 9	00 MINUTES
OB/GYN	514	242	99.9%	3.0	99.9%	15.5
Behavioral Health			30 MILES / 60	MINUTES	60 MILES / 9	00 MINUTES
Adult Behavioral Health	3,166	1,761	100.0%	1.1	100.0%	5.3
Pediatric Behavioral Health	4,185	1,800	100.0%	1.1	100.0%	5.5
Specialist						
ADULT SPECIALIST			30 MILES / 60	MINUTES	90 MILES / 1	35 MINUTES
Allergy	42	36	99.1%	7.5	100.0%	35.0
Cardiology	472	189	100.0%	4.0	100.0%	22.2
Dermatology	55	46	99.9%	8.8	97.0%	40.0
Gastroenterology	139	83	100.0%	7.1	96.2%	46.6
General Surgery	439	285	100.0%	3.6	100.0%	8.6
Hematology/Oncology	226	91	100.0%	5.2	100.0%	26.2
Nephrology	123	81	100.0%	6.1	100.0%	28.7
Neurology	374	157	100.0%	4.9	100.0%	23.1
Ophthalmology	155	184	100.0%	3.2	100.0%	16.4
Orthopedics	285	184	100.0%	3.8	100.0%	12.3
Otolaryngology	135	68	100.0%	5.9	100.0%	37.3
Physical Medicine/Rehab	76	65	100.0%	6.7	99.1%	38.4
Plastic and Reconstructive Surgery	56	47	90.0%	13.1	94.0%	59.5
Podiatry	59	65	100.0%	6.8	100.0%	27.9
Psychiatrist*	470	304	99.9%	2.4	99.9%	13.0
*NOTE: The standard for this specialty differs fro	om other specialtie	es in this group.	15 MILES / 30	MINUTES	60 MILES / 9	00 MINUTES
Pulmonary Disease	219	100	100.0%	5.9	100.0%	29.7
Urology	110	78	100.0%	6.5	99.7%	27.5



KanCare Managed Care Organization Mapped Provider Count Report Sunflower State Health Plan

			URBAN & SE	MI-URBAN	RURAL & I	RONTIER
Provider Specialty Type	# Unique Providers	# Unique Locations	Percent of Members within Access Standard	Mean Distance from Member to Provider Type	Percent of Members within Access Standard	Mean Distance from Member to Provider Type
PEDIATRIC SPECIALIST			30 MILES / 60	O MINUTES	90 MILES / 1	35 MINUTES
Allergy	43	37	99.3%	7.4	100.0%	37.9
Cardiology	473	191	100.0%	4.1	100.0%	23.1
Dermatology	55	46	99.9%	8.3	97.0%	39.4
Gastroenterology	141	85	100.0%	6.9	93.5%	51.2
General Surgery	443	286	100.0%	3.9	100.0%	8.6
Hematology/Oncology	228	92	100.0%	5.5	100.0%	26.6
Neonatology	85	33	98.0%	11.9	70.3%	91.0
Nephrology	123	81	100.0%	5.9	100.0%	29.0
Neurology	374	158	100.0%	5.1	100.0%	22.5
Ophthalmology	155	184	100.0%	3.4	100.0%	19.1
Orthopedics	286	184	100.0%	4.0	100.0%	12.2
Otolaryngology	135	68	100.0%	6.0	100.0%	40.7
Physical Medicine/Rehab	76	65	100.0%	6.5	99.1%	39.2
Plastic and Reconstructive Surgery	56	47	90.5%	12.7	90.6%	65.5
Podiatry	61	65	99.9%	6.8	100.0%	28.8
Psychiatrist*	472	306	99.9%	2.5	99.8%	13.0
*NOTE: The standard for this specialty differs fr	om other specialtie	es in this group.	15 MILES / 30	O MINUTES	60 MILES / 9	0 MINUTES
Pulmonary Disease	222	101	100.0%	5.8	100.0%	31.1
Urology	110	78	100.0%	6.6	99.7%	27.6
Hospital			30 MILES / 60	O MINUTES	60 MILES / 9	0 MINUTES
Hospital	278	330	100.0%	3.3	100.0%	5.3
Pharmacy			10 MILES / 20	O MINUTES	30 MILES / 4	5 MINUTES
Pharmacy	624	614	99.8%	1.5	100.0%	4.0
Vision			30 MILES / 60	O MINUTES	60 MILES / 9	0 MINUTES
Optometry	479	419	100.0%	1.8	100.0%	6.6
Dental			20 MILES / 40	O MINUTES	30 MILES /4	5 MINUTES
Adult Dental Primary Care	321	258	100.0%	2.9	99.9%	8.1
Pediatric Dental Primary Care	234	155	100.0%	3.0	88.4%	19.2



KanCare Managed Care Organization Mapped Provider Count Report Sunflower State Health Plan

			URBAN & SEI	MI-URBAN	RURAL &	FRONTIER
Provider Specialty Type	# Unique	# Unique Locations	Percent of Members	Mean Distance from	Percent of Members	Mean Distance from
	Providers		within Access Standard	Member to Provider	within Access Standard	Member to Provider
				Туре		Туре
Ancillary Services			30 MILES / 60	O MINUTES	60 MILES / S	90 MINUTES
Physical Therapy	883	593	100.0%	2.3	100.0%	5.0
Occupational Therapy	392	442	100.0%	2.5	100.0%	8.1
Speech Therapy	312	380	100.0%	2.9	94.7%	21.5
X-Ray	201	208	100.0%	4.0	100.0%	8.2
Lab*	206	220	100.0%	4.1	100.0%	8.8
*NOTE: The standard for this specialty di	ffers from other specialti	es in this group.	•		30 MILES / 6	60 MINUTES

			URBAN & SEI	URBAN & SEMI-URBAN		& FRONTIER
		30 MILES / 60 MINUTES		60 MILES / 1	00 MINUTES	
Provider Specialty Type	# Unique Providers	# Unique Locations	Percent of Members within Access Standard	Mean Distance from Member to Specialist	Percent of Members within Access Standard	Mean Distance from Member to Specialist
Adult Day Care PT 55/PS 410/PC S5	.02					
FE Waiver Providers	177	188	100.0%	2.1	100.0%	9.7
Day Supports PT 55/PS 520/PC T202	21					
IDD Waiver Providers	174	265	100.0%	2.3	100.0%	9.6



KanCare Managed Care Organization Mapped Provider Count Report *United HealthCare*

NanCare		URBAN & SEMI-URBAN		RURAL & FRONTIER		
Provider Specialty Type	# Unique Providers	# Unique Locations	Percent of Members within Access Standard	Mean Distance from Member to Provider Type	Percent of Members within Access Standard	Mean Distance from Member to Provider Type
Primary Care Physicians			20 MILES / 40 MINUTES		30 MILES / 4	
Adult Primary Care Providers	3632	1174	100.0%	0.9	100.0%	2.0
Pediatric Primary Care Providers	3854	1178	100.0%	1.0	100.0%	2.3
OB/GYN			15 MILES / 30	MINUTES	60 MILES / 9	0 MINUTES
OB/GYN	317	199	99.9%	2.6	98.9%	13.3
Behavioral Health			30 MILES / 60	MINUTES	60 IVIILES / 9	U IVIINU I ES
Adult Behavioral Health	3613	1431	100.0%	0.9	100.0%	3.9
Pediatric Behavioral Health	4299	1491	100.0%	0.9	100.0%	4.0
Specialist						
ADULT SPECIALIST			30 MILES / 60	MINUTES	90 MILES / 1.	35 MINUTES
Allergy	35	31	97.6%	6.8	94.8%	47.6
Cardiology	368	199	100.0%	2.9	100.0%	11.7
Dermatology	56	69	99.8%	5.4	99.7%	23.8
Gastroenterology	120	88	100.0%	4.7	95.5%	43.1
General Surgery	330	254	100.0%	2.5	100.0%	6.3
Hematology/Oncology	203	106	100.0%	3.5	100.0%	16.6
Nephrology	77	59	99.4%	5.5	99.6%	25.5
Neurology	231	125	100.0%	3.5	100.0%	15.1
Ophthalmology	69	85	100.0%	3.5	100.0%	20.0
Orthopedics	219	161	100.0%	2.9	100.0%	10.2
Otolaryngology	112	84	100.0%	4.2	100.0%	19.4
Physical Medicine/Rehab	72	94	99.9%	5.2	99.1%	30.0
Plastic and Reconstructive Surgery	46	51	97.3%	8.1	92.9%	56.0
Podiatry	50	73	100.0%	4.3	100.0%	19.4
Psychiatrist	489	430	100.0%	1.6	100.0%	5.9
NOTE: The standard for this specialty differs from	m other specialtie	s in this group.	15 MILES / 30 I	MINUTES 1	60 MILES / 90	MINUTES 1
Pulmonary Disease	141	93	100.0%	4.1	100.0%	25.9
Urology	106	102	100.0%	3.5	99.6%	12.0



KanCare Managed Care Organization Mapped Provider Count Report *United HealthCare*

			URBAN & SE	MI-URBAN	RURAL & I	RONTIER
Provider Specialty Type	# Unique Providers	# Unique Locations	Percent of Members within Access Standard	Mean Distance from Member to Provider Type	Percent of Members within Access Standard	Mean Distance from Member to Provider Type
PEDIATRIC SPECIALIST			30 MILES / 60		90 MILES / 1.	• • • • • • • • • • • • • • • • • • • •
Allergy	35	31	98.1%	6.7	92.5%	54.0
Cardiology	366	197	100.0%	2.9	100.0%	11.5
Dermatology	56	69	99.8%	5.2	99.7%	22.4
Gastroenterology	120	88	100.0%	4.6	93.6%	49.6
General Surgery	330	254	100.0%	2.6	100.0%	6.5
Hematology/Oncology	203	106	100.0%	3.6	100.0%	15.8
Neonatology	69	29	97.8%	8.1	68.6%	87.3
Nephrology	75	58	99.6%	5.2	99.3%	26.2
Neurology	231	125	100.0%	3.7	100.0%	15.7
Ophthalmology	126	144	100.0%	2.9	100.0%	19.2
Orthopedics	219	161	100.0%	3.0	100.0%	9.9
Otolaryngology	112	84	100.0%	4.2	100.0%	22.8
Physical Medicine/Rehab	72	94	100.0%	4.9	99.3%	31.0
Plastic and Reconstructive Surgery	46	51	97.9%	7.5	90.6%	61.9
Podiatry	50	73	100.0%	4.2	100.0%	18.9
Psychiatrist	489	430	100.0%	1.7	100.0%	6.0
NOTE: The standard for this specialty differs from	m other specialtie	es in this group.	15 MILES / 30 MINUTES 夰		60 MILES / 90 MINUTES ↑	
Pulmonary Disease	141	93	100.0%	4.1	100.0%	25.9
Urology	106	102	100.0%	3.6	99.7%	12.0
Hospital			30 MILES / 60	O MINUTES	60 MILES / 9	O MINUTES
Hospital	227	211	100.0%	2.8	100.0%	4.8
Pharmacy			10 MILES / 20	O MINUTES	30 MILES / 4	5 MINUTES
Pharmacy	686	655	99.9%	1.2	100.0%	3.1
Vision			30 MILES / 60	O MINUTES	60 MILES / 9	0 MINUTES
Optometry	480	494	100.0%	1.3	100.0%	4.9
Dental			20 MILES / 40	O MINUTES	30 MILES /4	5 MINUTES
Adult Dental Primary Care	289	188	100.0%	2.2	94.7%	10.3
Pediatric Dental Primary Care	357	235	100.0%	2.1	98.1%	8.2



KanCare Managed Care Organization Mapped Provider Count Report United HealthCare

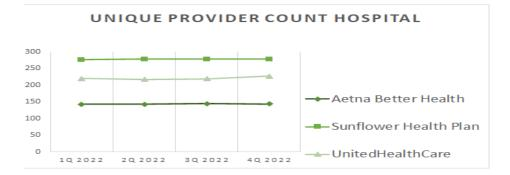
			URBAN & SE	MI-URBAN	RURAL &	FRONTIER
Provider Specialty Type	# Unique	# Unique Locations	Percent of Members	Mean Distance from	Percent of Members	Mean Distance from
	Providers		within Access Standard	Member to Specialist	within Access Standard	Member to Specialist
Ancillary Services			30 MILES / 60	0 MINUTES	60 MILES / S	90 MINUTES
Physical Therapy	775	464	100.0%	1.7	100.0%	4.0
Occupational Therapy	341	348	100.0%	1.9	100.0%	4.4
Speech Therapy	323	312	100.0%	2.2	100.0%	4.7
X-Ray	307	268	100.0%	2.5	100.0%	4.7
Lab	269	242	100.0%	2.7	100.0%	4.8
NOTE: The standard for this specialty of	differs from other specialtie	es in this group.			30 MILES / 60	MINUTES 1
			URBAN & SE	MI-URBAN	RURAL & I	FRONTIER
			30 MILES / 60	O MINUTES	60 MILES / 1	00 MINUTES
Provider Specialty Type	# Unique Providers	# Unique Locations	Percent of Members within Access Standard	Mean Distance from Member to Specialist	Percent of Members within Access Standard	Mean Distance from Member to Specialist
Adult Day Care PT 55/PS 410	O/PC S5101 & S51	02				
FE Waiver Providers	140	155	100.0%	2.2	100.0%	9.9
Day Supports PT 55/PS 520/	PC T2021					
IDD Waiver Providers	164	283	100.0%	1.7	100.0%	5.8



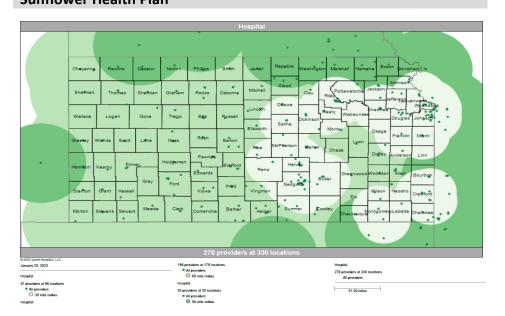
Hospitals

Quarterly Unique Provider Count

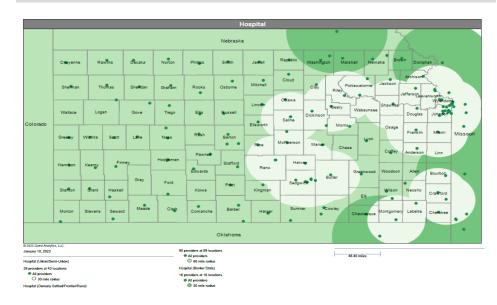
1Q 2022 2Q 2022 3Q 2022 4Q 2022 143 144 **Aetna Better Health** 143 145 Sunflower Health Plan 276 278 278 278 UnitedHealthCare 220 218 219 227

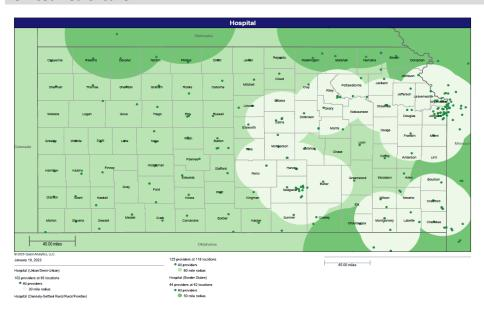


Sunflower Health Plan



Aetna Better Health



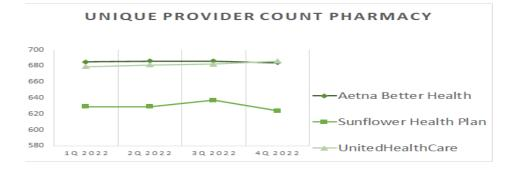


KanCare Managed Care Organization Network Access As of January 1, 2023

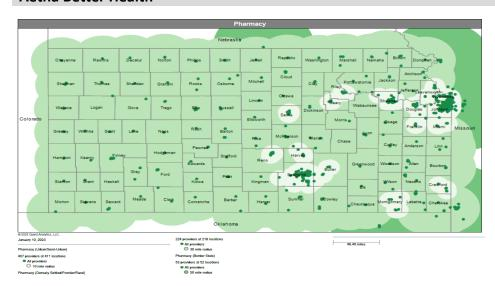
Retail Pharmacy

Quarterly Unique Provider Count

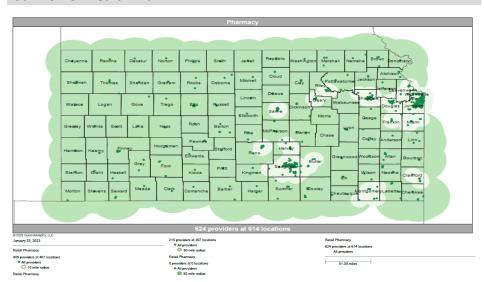
1Q 2022 2Q 2022 3Q 2022 4Q 2022 **Aetna Better Health** 685 686 686 684 Sunflower Health Plan 629 629 637 624 UnitedHealthCare 679 681 682 686

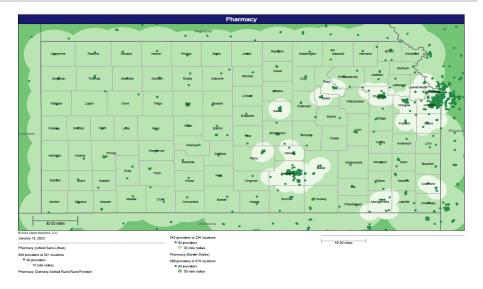


Aetna Better Health



Sunflower Health Plan







Optometry

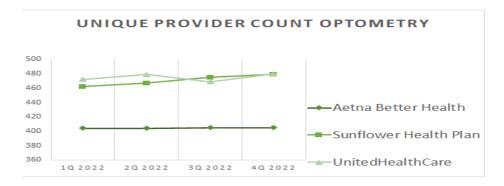
Quarterly Unique Provider Count

1Q 2022 2Q 2022 3Q 2022 4Q 2022

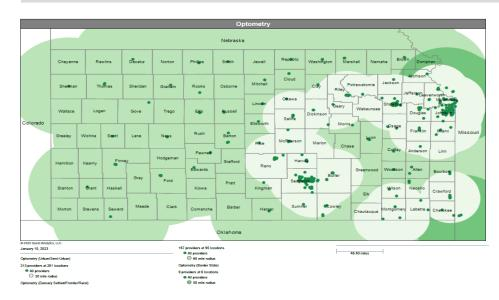
 Aetna Better Health
 404
 404
 405
 405

 Sunflower Health Plan
 462
 467
 475
 479

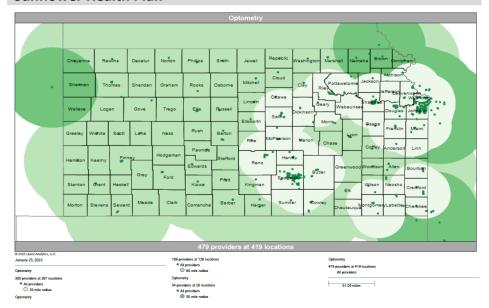
 UnitedHealthCare
 472
 479
 469
 480

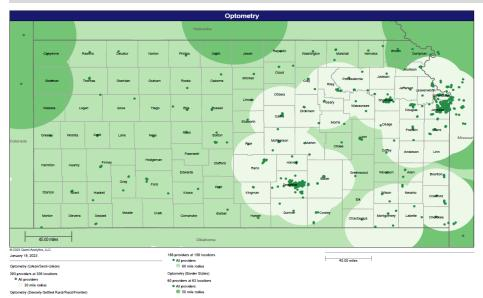


Aetna Better Health



Sunflower Health Plan







Physical Therapy

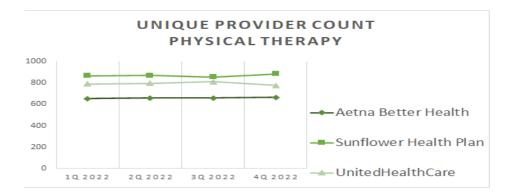
Quarterly Unique Provider Count

1Q 2022 2Q 2022 3Q 2022 4Q 2022

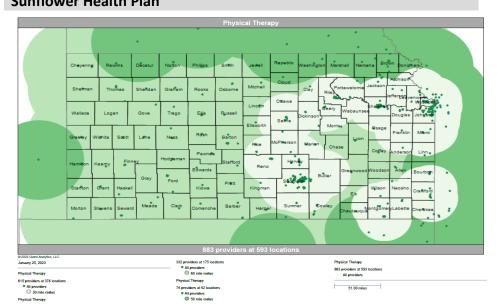
 Aetna Better Health
 654
 659
 660
 665

 Sunflower Health Plan
 866
 870
 856
 883

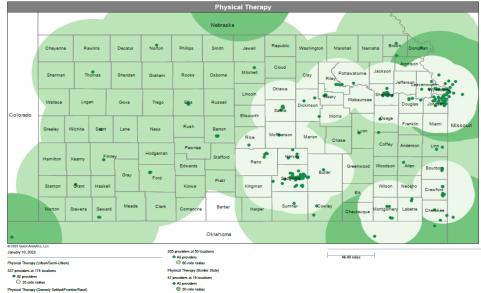
 United Health Care
 790
 795
 810
 775

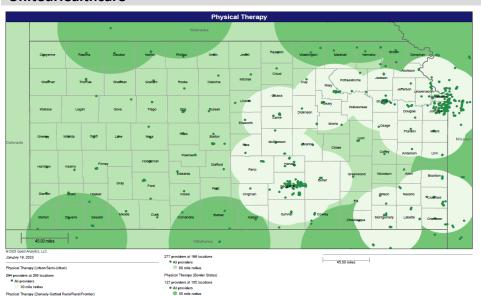


Sunflower Health Plan



Aetna Better Health







Occupational Therapy

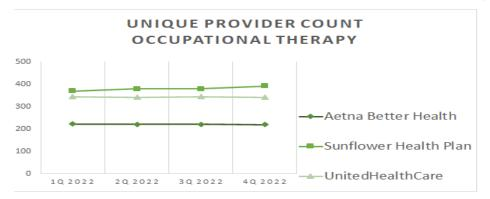
Quarterly Unique Provider Count

1Q 2022 2Q 2022 3Q 2022 4Q 2022

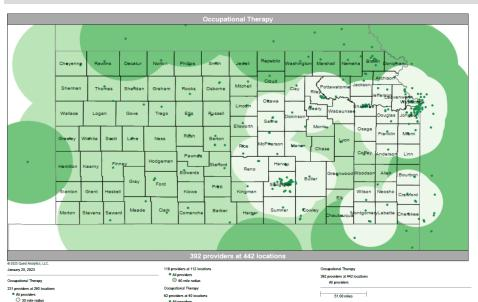
 Aetna Better Health
 222
 221
 221
 220

 Sunflower Health Plan
 370
 379
 379
 392

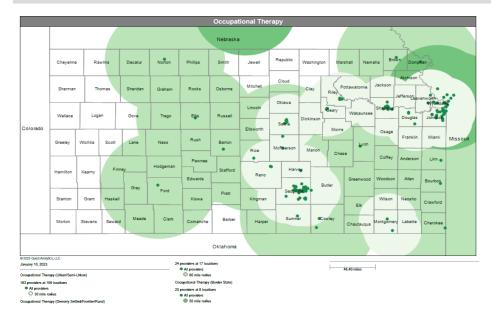
 UnitedHealthCare
 345
 341
 345
 341

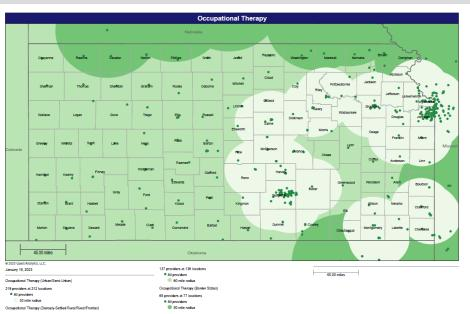


Sunflower Health Plan



Aetna Better Health



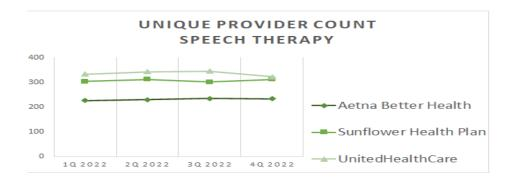




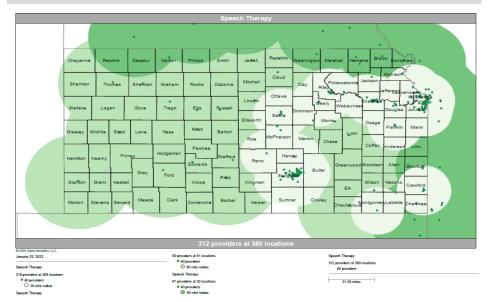
Speech Therapy

Quarterly Unique Provider Count

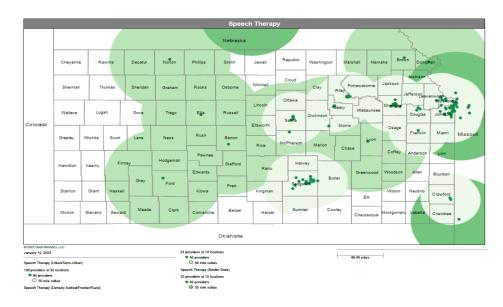
1Q 2022 2Q 2022 3Q 2022 4Q 2022 **Aetna Better Health** 227 230 235 234 Sunflower Health Plan 304 312 301 312 UnitedHealthCare 333 343 345 323

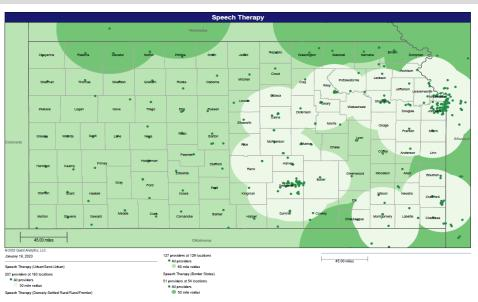


Sunflower Health Plan



Aetna Better Health







X-Ray

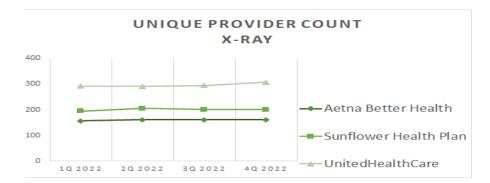
Quarterly Unique Provider Count

1Q 2022 2Q 2022 3Q 2022 4Q 2022

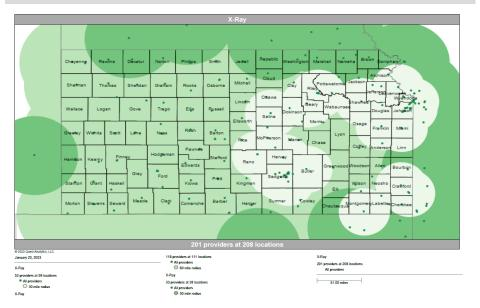
 Aetna Better Health
 157
 161
 161
 161

 Sunflower Health Plan
 195
 205
 201
 201

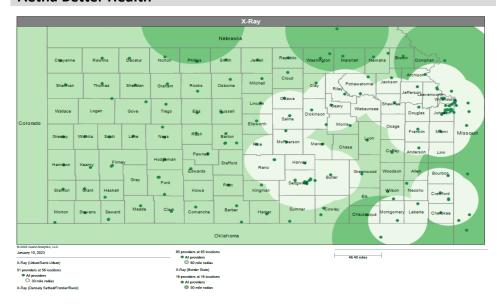
 UnitedHealthCare
 292
 291
 295
 307

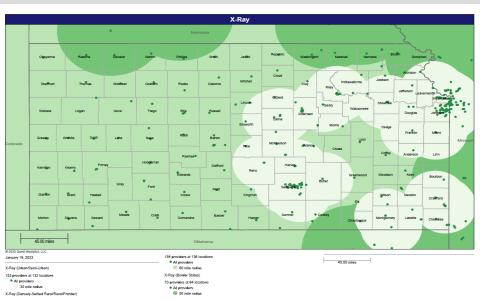


Sunflower Health Plan



Aetna Better Health





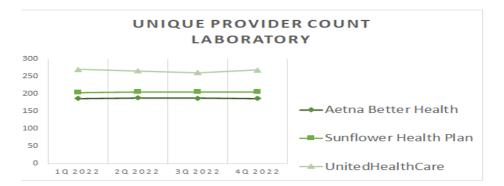


Laboratory Services

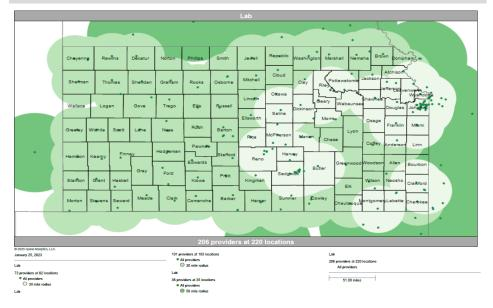
Quarterly Unique Provider Count

1Q 2022 2Q 2022 3Q 2022 4Q 2022

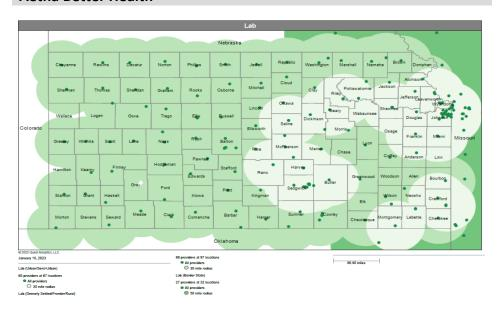
Aetna Better Health 187 189 188 187 Sunflower Health Plan 205 206 206 206 UnitedHealthCare 271 266 261 269

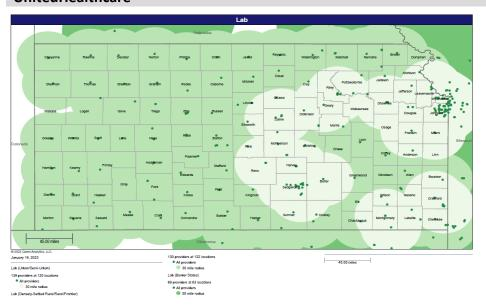


Sunflower Health Plan



Aetna Better Health



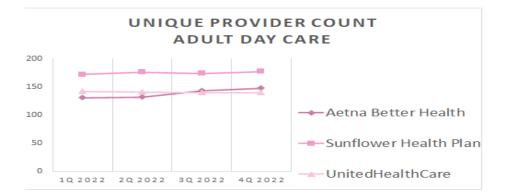




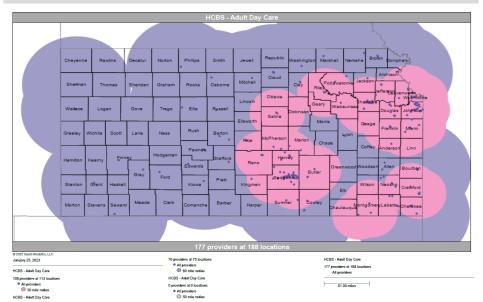
HCBS Adult Day Care

Quarterly Unique Provider Count

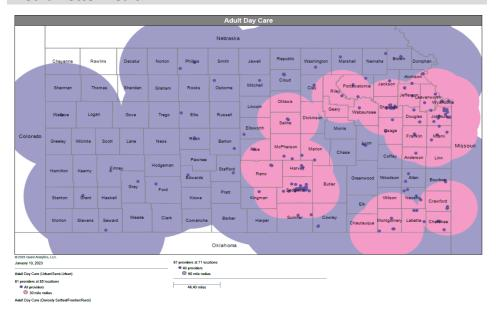
1Q 2022 2Q 2022 3Q 2022 4Q 2022 **Aetna Better Health** 131 132 143 148 **Sunflower Health Plan** 172 176 174 177 UnitedHealthCare 142 141 140 140

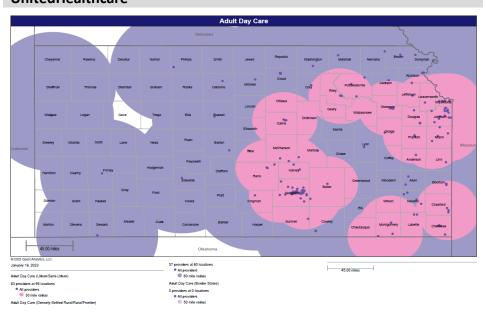


Sunflower Health Plan



Aetna Better Health





KanCare Managed Care Organization Network Access As of January 1, 2023

HCBS Day Supports

Quarterly Unique Provider Count

1Q 2022 2Q 2022 3Q 2022 4Q 2022

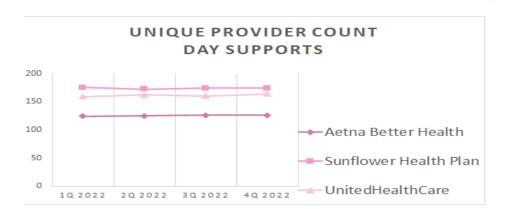
Aetna Better Health Sunflower Health Plan

UnitedHealthCare

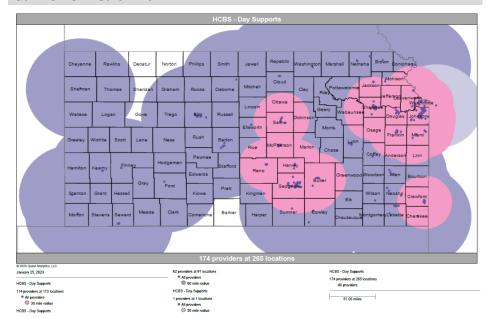
 124
 125
 126
 126

 175
 172
 174
 174

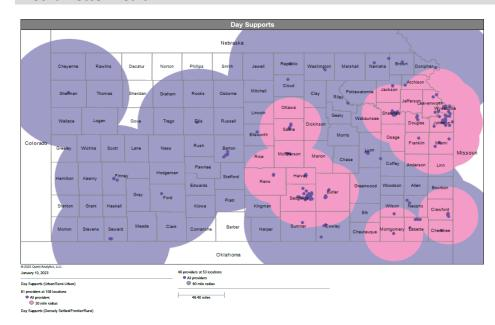
 159
 162
 160
 164

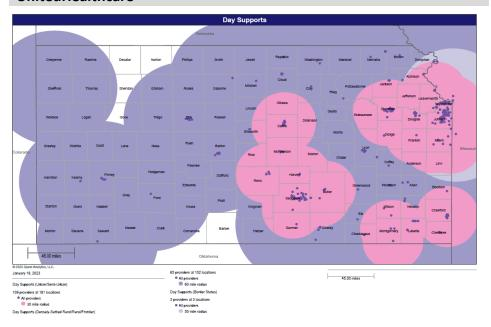


Sunflower Health Plan



Aetna Better Health







KanCare Managed Care Organization Network Access As of January 1, 2023 Description of Provider Types and Specialties

Provider Type/Specialty	Description
Primary Care Provider (PCP)	All KanCare members will select or be assigned to a PCP. The KanCare MCOs contract with PCPs to provide, to their members, primary care services including: • Basic diagnosis and treatment of common illnesses and medical conditions
	 Counseling and education on safe health behaviors, self-care skills, treatment options, and preventive services
	 Referrals to specialists for treatment and management of more complex conditions Family practitioners, general practitioners, internists, pediatricians, OB/GYNs, and other types of providers contracted to fulfill this purpose,
	may function as PCPs. In addition, physician assistants and nurse practitioners supporting the types of physicians listed above may function as PCPs. The access standard for urban and semi-urban counties is that a PCP be available within 20 miles of the member's residence. For rural and frontier counties, a PCP should be available within 30 miles of the member's residence.
Allergy	Allergists are doctors who specialize in diagnosis, treatment and management of allergies, asthma and immunologic disorders. The KanCare MCOs contract with allergists to provide these services to their members. The access standard for urban and semi-urban counties is that an allergist be available within 25 miles of the member's residence. For rural and frontier counties, an allergist should be available within 100 miles of the member's residence.
Cardiology	Cardiologists are doctors who specialize in diagnosing and treating diseases or conditions of the heart and blood vessels—the cardiovascular system. The KanCare MCOs contract with cardiologists and cardiovascular surgeons to provide these services to their members. The access standard for urban and semi-urban counties is that a cardiologist be available within 25 miles of the member's residence. For rural and frontier counties, a cardiologist should be available within 100 miles of the member's residence.
Dermatology	Dermatologists are doctors who specialize in diagnosis, treatment, and prevention of skin diseases or skin cancers. The KanCare MCOs contract with dermatologists to provide these services to their members. The access standard for urban and semi-urban counties is that a dermatologist be available within 25 miles of the member's residence. For rural and frontier counties, a dermatologist should be available within 100 miles of the member's residence.
Internal Medicine	Physicians specializing in internal medicine, internists, deal with the prevention, diagnosis, and treatment of adult diseases. The access standard for urban and semi-urban counties is that an internist be available within 25 miles of the member's residence. For rural and frontier counties, an internist should be available within 100 miles of the member's residence.
Gastroenterology	Gastroenterologists are doctors who specialize in diseases of the digestive tract. The KanCare MCOs contract with gastroenterologists to provide these services to their members. The access standard for urban and semi-urban counties is that a gastroenterologist be available within 25 miles of the member's residence. For rural and frontier counties, a gastroenterologist should be available within 100 miles of the member's residence.
General Surgery	A general surgeon is a physician who has been educated and trained in the diagnosis and preoperative, operative, and postoperative management of patient care. The KanCare MCOs contract with general surgeons to provide these services to their members. The access standard for urban and semi-urban counties is that a general surgeon be available within 25 miles of the member's residence. For rural and frontier counties, a general surgeon should be available within 100 miles of the member's residence.
Hematology/Oncology	Hematologists are doctors who specialize in diagnosis, treatment, and management of blood disorders. The KanCare MCOs contract with hematologists to provide these services to their members. The access standard for urban and semi-urban counties is that a hematologist be available within 25 miles of the member's residence. For rural and frontier counties, a hematologist should be available within 100 miles of the member's residence.



KanCare Managed Care Organization Network Access As of January 1, 2023

ancare	
Neonatology	Neonatologists are doctors who specialize in the treatment of newborn infants—especially premature and ill infants. The KanCare MCOs contract with neonatologists to provide these services to their members. The access standard for urban and semi-urban counties is that a neonatologist be available within 25 miles of the member's residence. For rural and frontier counties, a neonatologist should be available within 100 miles of the member's residence.
Nephrology	Nephrologists are doctors who specialize in diagnosis and management of kidney diseases. The KanCare MCOs contract with nephrologists to provide these services to their members. The access standard for urban and semi-urban counties is that a nephrologist be available within 25 miles of the member's residence. For rural and frontier counties, a nephrologist should be available within 100 miles of the member's residence.
Neurology	Neurologists are doctors who specialize in diagnosis and treatment of disorders of the nervous system. The KanCare MCOs contract with neurologists to provide these services to their members. The access standard for urban and semi-urban counties is that a neurologist be available within 25 miles of the member's residence. For rural and frontier counties, a neurologist should be available within 100 miles of the member's residence.
Neurosurgery	Neurosurgeons are doctors who specialize in brain and spinal surgery. The KanCare MCOs contract with neurosurgeons to provide these services to their members. The access standard for urban and semi-urban counties is that a neurosurgeon be available within 25 miles of the member's residence. For rural and frontier counties, a neurosurgeon should be available within 100 miles of the member's residence.
OB/GYN	An obstetrician/gynecologist (OB/GYN) is a physician who both delivers babies and treats diseases of the female reproductive organs. The KanCare MCOs contract with OB/GYNs, including specialists in maternal fetal medicine and certified nurse midwives, to provide these services to their members. The access standard for urban and semi-urban counties is that an OB/GYN be available within 15 miles of the member's residence. For rural and frontier counties, an OB/GYN should be available within 60 miles of the member's residence.
Ophthalmology	An ophthalmologist is a physician specializing in medical and surgical eye problems. Since ophthalmologists perform operations on eyes, they are both surgical and medical specialists. The KanCare MCOs contract with ophthalmologists to provide these services to their members. The access standard for urban and semi-urban counties is that an ophthalmologist be available within 25 miles of the member's residence. For rural and frontier counties, an ophthalmologist should be available within 100 miles of the member's residence.
Orthopedics	Orthopedists are doctors who specialize in disorders of the bones, ligaments, tendons and joints. The KanCare MCOs contract with orthopedists to provide these services to their members. The access standard for urban and semi-urban counties is that an orthopedist be available within 25 miles of the member's residence. For rural and frontier counties, an orthopedist should be available within 100 miles of the member's residence.
Otolaryngology	An otolaryngologist is a physician who specializes in the diagnosis and treatment of disorders of the head and neck. This specialty is more commonly known as ENT (ear, nose, and throat). The access standard for urban and semi-urban counties is that an otolaryngologist be available within 25 miles of the member's residence. For rural and frontier counties, an otolaryngologist should be available within 100 miles of the member's residence.
Physical Medicine/Rehab	Physical medicine and rehabilitation is an area of medicine that strives to restore and enhance function and quality of life to those with physical impairments or disabilities. A physician in this field, a physiatrist, specializes in restoring function to people with injuries to the muscles, bones, tissues, and nervous system (such as stroke patients). The access standard for urban and semi-urban counties is that a physiatrist be available within 25 miles of the member's residence. For rural and frontier counties, a physiatrist should be available within 100 miles of the member's residence.
Plastic & Reconstructive Surgery	A plastic surgeon specializes in the correction or restoration of form and function. Although cosmetic surgery is the most well-known type of plastic surgery, most plastic surgery is not cosmetic. Plastic surgeons deal with reconstructive surgery as well as the treatment of burns. The access standard for urban and semi-urban counties is that a plastic surgeon be available within 25 miles of the member's residence. For rural and frontier counties, a plastic surgeon should be available within 100 miles of the member's residence.



KanCare Managed Care Organization Network Access As of January 1, 2023

ancarc	
Podiatry	A podiatrist is a physician who specializes in the diagnosis and treatment of disorders of the foot, ankle, and lower extremities. The access standard for urban and semi-urban counties is that a podiatrist be available within 25 miles of the member's residence. For rural and frontier counties, a podiatrist should be available within 100 miles of the member's residence.
Psychiatrist	A psychiatrist is a physician who specializes in the prevention, diagnosis, and treatment of mental, addictive, and emotional disorders. The KanCare MCOs contract with psychiatrists to provide these services to their members. The access standard for urban and semi-urban counties is that a psychiatrist be available within 15 miles of the member's residence. For rural and frontier counties, a psychiatrist should be available within 60 miles of the member's residence.
Pulmonary Disease	A pulmonologist is a physician who diagnoses and treats diseases and conditions of the lungs and chest. Pulmonology often involves managing patients who need life support and mechanical ventilation. The access standard for urban and semi-urban counties is that a pulmonologist be available within 25 miles of the member's residence. For rural and frontier counties, a pulmonologist should be available within 100 miles of the member's residence.
Urology	Urology focuses on the urinary tract in males and females, and on the reproductive system in males. Urologists diagnose, treat, and manage patients with urological disorders. The organs covered by urology include the kidneys, ureters, urethra, urinary bladder, adrenal gland and the male reproductive organs. The access standard for urban and semi-urban counties is that a urologist be available within 25 miles of the member's residence. For rural and frontier counties, a urologist should be available within 100 miles of the member's residence.
Hospital	Hospitals are healthcare institutions that provide patient treatment by specialized staff and equipment. Hospitals most commonly provide overnight stays for people with serious or life threatening health problems, emergency care, and surgical care. The KanCare MCOs contract with hospitals to provide these services to their members. The access standard for both urban and rural counties is that a hospital be available within 30 miles of the member's residence.
Optometry	An optometrist is a health care professional who is licensed to provide primary eye care services. The KanCare MCOs contract with optometrists to provide these services to their members. The access standard for both urban and rural counties is that an optometrist be available within 30 minutes transport time of the member's residence. The plans have used 30 miles as a proxy for 30 minutes transport time.
Dental Primary Care	Dental primary care includes dental procedures or protocols that attempt to preserve oral hard tissues (teeth) and soft tissues (gums) in good health. Common examples of services include checkups, cleanings, fluoride treatment and sealants. The KanCare MCOs contract with dental providers, including general dentistry practitioners and pediatric dentists, to provide primary dental care services to their members. The access standard for urban and semi-urban counties is that dental primary care be available within 20 miles of the member's residence. For rural and frontier counties, dental primary care should be available within 30 miles of the member's residence.
Retail Pharmacy	Retail pharmacists are medical professionals who prepare and sell prescription drugs as directed by physicians. Pharmacists use their knowledge and training to counsel customers on the appropriate dosages as well as provide instructions concerning the safety of combining certain medications. The KanCare MCOs contract with retail pharmacies to provide these services to their members. The access standard for urban and semi-urban counties is that a retail pharmacy be available within 10 miles of the member's residence. For rural and frontier counties, a retail pharmacy should be available within 30 miles of the member's residence.
Behavioral Health	Behavioral healthcare refers to a continuum of services for individuals at risk of, or suffering from, mental, behavioral, or addictive disorders. The KanCare MCOs contract with behavioral health providers, including mental health and substance use disorder providers, to offer these services to their members. The access standard for urban and semi-urban counties is that behavioral health services be available within 30 miles of the member's residence. For densely-settled rural counties, behavioral health services should be available within 45 miles of the member's residence. For rural and frontier counties, behavioral health services should be available within 60 miles of the member's residence. The KanCare MCOs were instructed to exclude Community Mental Health Centers (CMHCs), Psychiatric Residential Treatment Facilities (PRTFs), and Regional Alcohol and Drug Assessment Centers (RADACs) when creating these maps, as all of these providers must be in network for all plans due to the nature of service they provide.